Central Washington University ScholarWorks@CWU

Media Guides and Press Books

CWU Athletics Collections

1-1-1989

1989-1990 Central Washington University Basketball Media Guide

Central Washington University Athletics

Follow this and additional works at: http://digitalcommons.cwu.edu/cwu_athletics_media_guides


Recommended Citation

Central Washington University Athletics, "1989-1990 Central Washington University Basketball Media Guide" (1989). Media Guides and Press Books. Book 86.

http://digitalcommons.cwu.edu/cwu_athletics_media_guides/86

This Article is brought to you for free and open access by the CWU Athletics Collections at ScholarWorks@CWU. It has been accepted for inclusion in Media Guides and Press Books by an authorized administrator of ScholarWorks@CWU.

1989-90 Central Washington University Basketball



CWU Basketball Media Guide

1989-90 CWU HOOP SCHEDULES

N	IEN'S JV BASKET	TBALL	30	Puget Sound Tournament	2/6
N	OVEMBER	TIME	JAI	NUARY	TIME
15	at North Idaho	7:30	5	at Scattle	7:00
20	at College of S. Idaho	6:30	6	Western Washington	5:00
21		6:30	10	Puget Sound	7:00
24		0.50	12	at Seattle Pacific	7:30
	(CWU vs. Centralia, 6 p.m.; Highl	ine vs	16	at Whitworth	6:00
	Alums, 8 p.m.)		19	Pacific Lutheran	7:00
25		6/8	20	at Alaska-Fairbanks	7:30
28		7:30	21	at Alaska Pacific	7:00
		7.50	23	at Alaska Southeast	10:30
	CEMBER	TIME	26	at St. Martin's	7:30
2	at Big Bend	8:00	27	Lewis-Clark State	7:00
3	at Yakima Valley	5:00	29	Alaska Southeast	7:00
8	Highline	6:00			7.00
9	Green River	3:00	FEI	BRUARY	TIME
			2	at Western Washington	7:00
15	at Spokane	7:30	3	at Simon Fraser	3:00
29	at Central is Tournament	6/8	9	Seattle Pacific	15055
	(CWU vs. Highline, 6 p.m.; Central	lia	10	at Pacific Lutheran	7:00
	vs. Olympic, 8 p.m.)		13	Whitworth	5:00
30	at Centralia Tournament	6/8	16		5:00
		Q0		at Puget Sound	7:00
JA	NUARY	TIME	17	Scattle	7:00
10	Australian Team	5:00	20	at Lewis-Clark State	7:30
11	at Wenatchee Valley	7:30			
13	Big Bend	5:15	Dist	rict Playoffs: Feb. 24, 26, 28. M	ar. 2,4,5.
16	Walla Walla	5:00	NAI	A Nationals: Mar. 15-19 at Jackson	on, Tenn.
18	at Puget Sound				
24	at Blue Mountain	5:15			
26	Yakima Valley	7:00			
30	Spokane	3:00	W	OMEN'S JV	
31		7:30	• • •	OMEN S U	
31	Walla Walla College	5:15	17	at Whitworth	3:00
CEI	BRUARY		18	at Whitworth	3:00
3		TIME	27		6:00
8	Puget Sound	5:15		Spokane Wantakan Wallan	
9	Wenatchee Valley Columbia Basin	7:30	28 29	Wenatchee Valley	6:00 6:00
17		5:00	29	at Big Bend	0:00
17	Blue Mountain	5:00	D.D.	CELEBER	TOTA ATT
				CEMBER	TIME
W	OMEN'S BASKET	BALL	1	at Walla Walla CC Tourney	6/8
	A STATE OF THE PARTY OF THE PAR			(Clackamas vs. Pierce, 6 p.m.;	
NO	VEMBER	TIME	•	CWU vs. Walla Walla, 8 p.m.)	CD.
11	Alumni	5:00	2	at Walla Walla CC Tourney	6/8
17	Whitworth College Invitational	G.000	8	at Columbia Basin	7:00
.,	(CWU vs. Rocky Mountain, 5 p.m.;	5/7	9	Big Bend	5:00
	Whitworth vs. Trinity Western, 7)		11	at Wenatchee Valley	7:00
18	Whitworth College Invitational		200	and the second s	100000000000000000000000000000000000000
21	St. Martin's	5/7		NUARY	TIME
27	at Idaho	5:00	3	at Spokane	6:00
28		7:30	5	at Yakima Valley	7:00
20	at Gonzaga	7:30	10	Australian Team	3:00
DEC	CEMBER		15	Columbia Basin	7:00
		TIME	19	Pacific Lutheran	5:00
11	at Eastern Oregon	7:30	24	at Blue Mountain	5:00
12	at Eastern Oregon	2:00	26	Northwest College	5:00
16	Whitman	3:00	27	Yakima Valley	5:00
17	Simon Fraser	3:00			
19	Alaska-Fairbanks	2:00	FEI	BRUARY	TIME
29	Puget Sound Tournament	2/4	10	at Pacific Lutheran	3:00
	(CWU vs. Northwest Nazarene, 2 p.	m.;	16	at Northwest College	6:00
	UPS vs. Alaska Southeast, 4 p.m.)		17	Blue Mountain	3:00

ON THE COVER: Central Washington University guard Scott Kenney is one of two returning lettermen for the Wildcats from last year's NAIA Final Four team.

CWU ATHLETIC STAFF



ATHLETIC OFFICE 509-963-1911

ADMINISTRATIVE STAFF	OFFICE	HOME
Gary Frederick/Athletic Director	963-1911	925-4027
John Gregor/P.E. Department Chairman	963-1911	925-5222
Bonnie Petersen/Secretary	963-2021	968-3328
Paula Romeo/Secretary	963-1911	925-2752
Gary Smith/Athletic Trainer	963-1938	925-3887
Bob Guptill/Sports Information Director	963-1485	962-2575
BASKETBALL		
Dean Nicholson/Men's Head Coach	963-1041	925-5254
Gary Frederick/Women's Head Coach	963-1911	925-4027
WRESTLING		
Hedi Nelson/Head Coach	963-1911	968-3240
fied reisolyffead Coach	705-1711	700-32-10
SWIMMING		
Bob Gregson/Head Coach	963-1923	925-9321
Lori Clark/Assistant Coach	963-3672	925-3816
OTHER SPORTS		
Mike Dunbar/Head Football Coach	963-1911	925-9118
Gil Coleman/Men's & Women's Cross Country	963-1911	
John Pearson/Volleyball	963-1051	925-1747
Greg Sambrano/Men's Soccer	963-1911	962-5373
Bill Baker/Women's Soccer	963-1911	925-3046
Ken Wilson/Baseball	963-1939	925-7238
Doug Adkins/Men's & Women's Track & Field	963-1910	962-1963
Mark Morrill/Men's & Women's Tennis	925-0818	925-9773
Frank Crimp/Golf	962-2984	925-1864
-		

ADDITIONAL NUMBERS: Pool - 963-1851. Football Meeting Room - 963-1946. Training Room - 963-3887. Equipment Room - 963-1942. Fax (Athletics) - 963-2390. Fax (SID) 963-2351.

For information regarding any phase of Central Washington University athletics, contact Bob Guptill (Sports Information Director, University Relations, Ellensburg, Wa. 98926). Athletic department offices are in Nicholson Pavilion and the SID office is in 214 Bouillon Hall.

TABLE OF CONTENTS

1989-90 Women/JV Schedules	Inside Front	The Record Book	21-22	The Past	34-36
Coaching Staff	2-5	Season/Career Leaders	22-24	University President	36
Trainer	5	30-Point Games	25	CWU All-Stars & Awar	d Winners 37-38
1989-90 Men's Preview	6	20-Rebound Games	26	Athletic Director	38
Player Profiles	7-10	CWU Basketball Coaches	26	About CWU	39
The Opponents	11-18	Year-By-Year Scores	27-30	1989-90 Roster	Inside Back
1988-89 Review	19	Year-by-Year Records	31	1989-90 Men's Varsity S	chedule Back
1988-89 Statistics	20	W-L. vs. Opponents	32-33	1,0,0,000000000000000000000000000000000	

CWU COACHING STAFF

DEAN NICHOLSON (Head Coach, 26th Year, 578-214)

Dean Nicholson, nationally recognized as one of America's outstanding basketball coaches, begins his 26th season at Central Washingtor University this winter.

Nicholson has won 578 games in his illustrious career. He joined the 500-victory club in Dec., 1986.

He has qualified teams for the NAIA basketball tournament in Kansas City a record 21 times.

Only twice in 25 years has he failed to win at least 20 games. Six times he has guided teams into the NAIA Final Four, placing second in 1970, third in 1967, 1969, 1987 and 1989 and fourth in 1985.

CWU is the winningest team in the history of the national tournament with 38 victories. Nicholson is tied with Hamline's (Minn.) Joe Hutton as the winningest coach with 36 victories.

In CWU's last four tournament appearances it has lost to

the eventual national champion, being eliminated in the semifinals by Fort Hays State (Kans.) in 1985, Washburn (Kans.) in 1987 and St. Mary's (Tex.) in 1989 and in the quarterfinals by David Lipscomb (Tenn.) in 1986.

Nick's 1970 squad won 31 games, including a school-record 25 straight, and he was voted NAIA Coach-of-the-Year. In 1987, the 'Cats posted a school-record 32 wins and Dean was selected Northwest Small-College Coant-of-the-Year for the second time in his career. Last year's team equaled that school record with 32 victories.

On seven different occasions he has been voted NAIA District 1 Coach-of-the-Year. In 1987, he was voted as one of the five coaches on the NAIA's 50th anniversary all-time team.

Nicholson has received numerous other honors during his illustrious coaching career. In 1970 he coached at the USA - Pan American Developmental Camp. He was the NAIA representative to the U.S. Olympic Basketball Committee and coached at the Olympic camp and trials in 1971 and 1972.

He was the head coach for AAU teams which toured South America in 1972 and 1973 and for the NAIA All-Star team in the Cup of Nations tournament in Colombia in 1974.

He was an assistant coach for the West team in the 1982 National Sports Festival in Indianapolis, Ind., and currently is a member of the NABC's Hall-of-Fame committee. A charter member of the CWU Hall-of-Fame, he was inducted into the NAIA Hall-of-Fame in 1986, joining his father in that institution.

Nicholson and his father Leo are the winningest father-son coaching combination in the history of collegiate basketball with 1,083 victories. Leo won 505 games from the fall of 1929 before retiring in 1964.

Nicholson, 63, also enjoyed a great playing career at CWU. He earned all-conference honors four straight seasons in basketball, leading the Wildcats to a conference title in 1947 and their first NAIA national tournament berth in 1950.

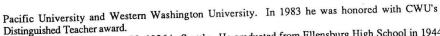
He scored 1377 points which still ranks sixth on the school's all-time list. In 1950, he made 83 percent of his free throws, the sixth best single-season mark in school history.

Nicholson also lettered in tennis and baseball. He led the Evergreen Conference in hitting in 1950. Off the field, he was elected president of the student body.

After earning a bachelor of arts degree in 1950, he taught mathematics and served as the head basketball coach at Puyallup High School for 14 years, winning five Puget Sound titles and compiling a record of 192-113.

In the fall of 1964 he returned to Ellensburg after being named to succeed his father as head basketball coach. In addition to coaching basketball, he was the school's baseball coach in 1967 and tennis coach in 1965 and 1966 and from 1968 until 1978.

Nicholson, a professor of physical education, earned his masters degree from CWU in 1957. He also attended the University of Washington, Oregon State University, Seattle



Nicholson was born June 28, 1926 in Seattle. He graduated from Ellensburg High School in 1944 where he earned all-state honors in basketball and was a Yakima Valley tennis champion.

He and his wife, Charlene, were married June 18, 1948. They have two grown sons, Joel and

	Nicholson's	Coaching	Rec	ora
11	Confere	nce		Hom
		v El-lah	w	T.

			Overall		Con	erence			Home	Α.		***	
**	w	L	PF	PA	w	L	Finish	W	L	W	L	w	L
Year	20	6	2108	1863	9	1	1 st	12	3	6	2	2	1
1965			2260	2026	9	3	2nd	7	2	10	4	4	2
1966	21	8		2107	8	1	1st	11,	0	11	2	5	2
1967	27	4	2552		10	2	1st	11	3	7	3	4	2
1968	22	8	2380	2046	8	4	1st	11	2	6	5	7	2
1969	24	9	2500	2206		Ŏ	1st	10	0	16	0	5	2
1970	31	2	2432	2141	12	-	1st-T	12	1	8	5	4	3
1971	24	9	2569	2243	11	3		10	1	5	6	2	2
1972	17	9	2121	1978	9	3	2nd-T	12	•	6	7	2	1
1973	20	9	1842	1711	11	1	1 st		1	4	ź	1	3
1974	17	10	2095	2031	8	4	1st-T	12		9	4	2	1
1975	23	6	2284	1944	10	2	1st	12	1	12	3	2	1
1976	23	7	2235	2019	9	3	2nd	9	3		2	3	1
1977	24	8	2325	2097	11	1	1st-T	14	1	7	2		1
1978	21	8	2219	1966	9	3	1st-T	15	0	6	7	0	1
1979	25	6	2399	2027				11	1	10	4	4	1
	27	6	2520	2169	6	2	1st-T	12	2	12	3	3	1
1980	21	12	2280	2155				11	4	9	7	1	1
1981		7	2133	1909				12	0	6	6	4	1
1982	22		2395	2007				12	1	11	3	3	0
1983	26	4			3	1	1st	9	2	11	6	3	2
1984	23	10	2446	2210	5	1	1st	12	1	7	6	6	4
1985	25	11	2736	2491		0	1st	12	1	11	4	4	1
1986	27	6	2530	2319	4	U	134	13	2	13	5	6	2
1987	32	9	3330	2861				13	ĩ	8	10	2	0
1988	23	11	2909	2467				12	3	13	5	7	2
1989	32	10	3378	2847				12	3	13	3	•	-

Note: CWU forfeited 19 games in 1982-83 for official record of 7-23.

JACK MILLER Assistant Coach, Ninth Year

Jack Miller, 36, will serve as Dean Nicholson's top assistant this winter for the ninth year. Miller is a valuable assistant for Nicholson, handling scouting duties in addition to helping on the court.

In Miller's first eight seasons at CWU, the 'Cats have won 200 games and lost just 70, a

74.1 winning percentage. He also served as CWU's women's volleyball coach for one year.

Miller is a 1975 graduate of the University of Idaho. He coached two years at Worley, Idaho, and three years at Bonners Ferry prior to coming to CWU. He earned his master's degree in education from CWU in 1983.

At Worley he led his team to a fourth-place finish in the 1977 state tournament and was nominated for North Idaho Coach-of-the-Year. His overall record for five seasons was 49-66.

Miller was born June 6, 1953, at Sandpoint, Idaho, and graduated from Clark Fork High

School in 1971. He lettered in football, basketball and track. He then attended North Idaho College and was the most inspirational award winner on the track team before transferring to Idaho.

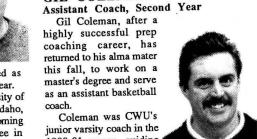
Neutral

During the off-season, Miller works for the United States Forest Service. He is the father of two boys, J.D., 9, and Devon, 7.

GIL COLEMAN

1980-81 season, guiding the JVs to an 8-14 record.

He then coached at Onalaska High School for three seasons, compiling a won-loss record of 60-12. His 1983 team won the State Class B title and posted a perfect 28-0 record. That team was led by Ron vanderSchaaf, who went on to





earn All-American honors at CWU.

For the past five seasons, Coleman has guided Juanita High School to a 83-43 record. His 1988 team placed fifth in the State AAA tournament and his 1989 team also qualified for the event.

His overall record in eight years at the high school level was 143-55 (72.2) and he won six league titles.

Coleman, 33, graduated from Morton High School in 1974. At Morton, he earned letters in basketball and cross country. He was the team captain in basketball.

Coleman then played basketball at Sheldon Jackson in 1978 when the school was a junior college and was voted the team captain.

The CWU assistant coach earned a B.A. in education and social science from CWU in 1981. He has also attended WSU.

Misc: Born 6-10-56 at Morton. Wife's name is Lorrie. Has son, G. E., who will be eight in January. . . Also served as CWU's cross country coach this fall.

CARL HOWELL Assistant Coach, First Year

Carl Howell will serve as a varsity assistant coach this winter while he completes work on a bachelor's degree in physical education.

Howell, 24, then plans to pursue a master's degree in athletic administration next year at CWU.

The CWU assistant coach is a 1984 graduate of Morton High

At Morton, he earned four letters in basketball and two in football. In basketball, he was all-league and all-state his senior season.

At Morton, he earned four letters in basketball and two in football. In basketball, he was all-league and all-state his senior season.

Howell also played one season at Skagit Valley. He played in the same backcourt with CWU senior Jim Toole. He also played five games on CWU's 1985-86 junior varsity before a stress fracture ended his season.

For the past three seasons, Howell, who also has attended the University of Puget Sound, served as an assistant coach at Tacoma Community College under Ron Billings.

In his three seasons at Tacoma, TCC compiled a record of 64-30 and placed second in the 1987 NWAACC state tournament and fifth in the 1989 tournament.

Misc: Born 10-26-65 at Silver Springs, MD. Was married Jan. 21, 1989. Wife's name is Barb. . . Also served as assistant cross country coach this fall.

JUNIOR VARSITY

DAN RAUCH

Head Coach, Second Year

Dan Rauch, after serving as an assistant junior varsity coach last winter, moves into the head coaching position this winter.

Prior to joining the coaching staff, Rauch played two seasons for the JVs. He played in 17 games in 1987-88 and averaged 5.1 points and 3.9 rebounds. He ranked

third on the team in assists with 45.

He averaged 5.2 points and 2.9 rebounds for the 1986-87 junior varsity squad.

Rauch is a 1985 graduated of Marysville -Pilchuck High School where he lettered in football, basketball and tennis. He and tennis. He was the Most Inspirational award winner and team captain in football.

Rauch is a math education major at CWU and plans to be a math teacher and basketball coach.

Misc: Born 10-14-66 at Everett. His brother, Mark, played football at Wenatchee Valley College.

RANDY HAMMACK Assistant Coach, First Year

Randy Hammack, 29, joins the Central Washington University basketball staff this winter while he pursues a bachelor's degree at CWU.

For the past seven years, he has served on the Tyee High School coaching staff. He was a varsity assistant for five years (1983-87) and was

the freshmen coach the past two seasons (1988-89).

He was also an assistant football coach for five years (1984-88) and an assistant girls softball coach for four seasons (1986-89).

Hammack graduated from Decatur High School in Federal Way in 1978 where he earned three letters each in basketball, baseball and football. In basketball, he earned second team all-league honors and was the team captain. In football he won the team captain and inspirational awards.

Hammack also played one season of basketball at Green River CC.

Misc: Single. Born 2-24-60 at Seattle.

ED SIMMONS

Assistant Coach, First Year

Ed Simmons joins the junior varsity basketball staff this year as he pursues a bachelor's degree at CWU.

Simmons is a 1987 graduate of Colville High School. He earned two letters in basketball, three in baseball and two in football.

In basketball he was the

Team MVP and earned second team all-league honors. He was also voted to the league tournament all-star squad.

In baseball, he was the Team MVP and team captain and also earned second team all-league honors. In football, he earned all-league honors and was voted Colville's Most Valuable Offensive Player.

Following graduation, Simmons played one season of basketball at Eastern Oregon State College.

Misc: Born 5-21-69 at Colville. Single.

GARY SMITH Athletic Trainer, 22nd Year

Gary Smith, 51, has been the athletic trainer at Central Washington University sice 1968. He is in his 22nd season with the Wildcats.

Smith, a past President of the NAIA Athletic Trainers' Association, is a member of the NAIA Hall-of--Fame, He was elected for

mentorious service and was inducted in March, 1985, during the NAIA national basketball tournament. He was only the second trainer so honored.

He is also a member of the NAIA Medical Aspects Committee and has served as the head trainer for NAIA College Baseball World Series at Lewiston, Idaho. Smith was born July 27, 1938 at Charlevoix, Mich., and graduated from Charlevoix High School in 1956. After a stint in the military, he attended North Central Michigan College, earning an associate of science degree in 1962.

He then enrolled at Northern Michigan University and was granted a bachelor of science degree in 1964. Smith received his master's of science degree from Indiana University in 1965.

He played football and track in high school, carning all-conference honors in football. He also lettered in track at Northern Michigan.

DISTRICT 1 PLAYOFF PLAN

The 1990 NAIA District 1 playoffs will be a six-team event and begins with two elimination games Feb. 27.

Ten of the district's 13 schools are involved in a home-and-home scheduling alliance.

Each school plays 18 district games and the top four finishers qualify for the district playoffs.

Three teams - Pacific Lutheran, Whitworth and Whitman - are not involved in the scheduling alliance.

Each of those schools will also play 18 designated district games. The team with the best winning percentage among the three will also qualify for the playoffs.

One at-large team, either from the scheduling alliance or the two remaining non-alliance teams, will complete the six-team field.

Tie-breaking criteria:

- 1. Head-to-head if teams played home-and-home.
- 2. All common home-and-home district opponents.
- 3. Record against common District 1 opponents higher in district standings (done on per team basis starting with top team). Note: 2-0 record wins over 1-0 record.
- 4. Record against District 1 teams with a winning percentage of .500 or better.
- 5. Overall NAIA record.
- 6. All common non-District 1 opponents.

The opening round will match the No. 3 and No. 6 ranked teams and the No. 4 and No. 5 ranked teams.

The playoff schedule:

Feb. 27 - #6 at #3, #5 at #4.

Mar. 1 - 6/3 winner at #2, #5/4 winner at #1.

Mar. 3 - Two survivors begins best of three series at site of highest ranked team.

Mar. 5 - Game 2 at lower ranked team.

Mar. 7 - Game 3, if needed, at higher ranked team.

1989-90 BASKETBALL PREVIEW

Only two players return off last year's Central Washington University basketball team and the Wildcats could have as many as five freshmen among their top 12 players this winter.

Still, Dean Nicholson is optimistic as he begins his 26th season at CWU. Nicholson has guided six teams into the NAIA Final Four and has won 578 games. This year's team was ranked 13th in the pre-season poll.

Last year's team won 32 games and placed third in the national tournament, losing in the semifinals to eventual national champion St. Mary's, Tex.

It was the fourth time in five years CWU has lost to the eventual national champion at Kansas City.

"I think we'll have good team quickness and we'll be a good shooting team," Nicholson said. "We won't be real big, but we have the potential to be a good rebounding team."

The 'Cats will also have better balance than the last two seasons when they depended on All-American Carl Aaron for much of their scoring load,

Nicholson says this year's team is the youngest, both in terms of age and experience, he has had in his 26 seasons at CWU.

"When you combine our lack of experience with a very tough early schedule, it could make for a very challenging (November and) December," Nicholson said.

Starting point guard Jim Toole, who averaged 6.3 points and led the team in assists with 117, and

small forward Scott Kenney, who averaged 7.1 points per game, are the lone returnees.

Toole, who was slowed at times last year by ankle injuries, had an excellent fall camp. "He's

Toole, who was slowed at times last year by ankle injuries, had an excellent fall camp. "He's going to have an excellent year," Nicholson predicted.

Kenney, who played mostly small forward last year, figures to be used more at the off-guard position this winter. "Scott's playing with a great deal more consistency. Both he and Jim (Toole) will be key players for us," Nicholson said.

Another important player at the guard position will be Shoreline Community transfer Norm Calhoun. Calhoun becomes eligible in January.

Calhoun was the NWAACC Northern Region MVP in 1988-89. He averaged 24.6 points per game, converting on 88 of 201 three-pointers. He also had 155 assists.

Brian Link, up from the JVs, and freshman Jay Shinnick will also make contributions at guard.

Last year, Link was the second leading scorer on the JVs, averaging 15.2 points per game. Shinnick has good quickness and excellent jumping ability.

At small forward, the top candidates are Lower Columbia transfer Jason Eckert, Selah freshman Jason Pepper and Dixie, Utah JC transfer Richard Ramey.

Eckert redshirted last year after transferring from Lower Columbia where he averaged 17.4 points and 6.5 rebounds to earn Western Region MVP honors.

Pepper is a transfer from Liberty Baptist in Virginia where he redshirted. He earned second team all-state honors at Selah and was the MVP in last year's state all-star game in Yakima, leading all scorers with 34 points.

Ramey was a McDonald's honorable mention All-American in high school and also earned JC All-American honors at Dixie. At Greenwood High School he averaged 26 points, 11 rebounds and three assists in his senior season. At Dixie, he posted impressive averages of 27 points, 13 rebounds and five assists. He was also the top scorer this summer in the Seattle Pro-Am league.

At big forward, David Jones, who averaged 13.9 points in seven games two years ago, figures to earn the starting nod. "He's our best front line defensive player and is also an excellent offensive player." Nicholson said.

Another forward candidate is Ron Charrier, who averaged 8.4 points in seven games for PLU in 1983-84 before joining the Air Force.

Up front, the top candidate to fill the center position is Terry Britt. He led the Seattle Pro-Am league in rebounding last summer, averaging 15 per game. He also averaged 17.9 points and was named the league's MVP.

Also inside will be Otto Pijpker, Jason Pedersen and Greg Sparling.

Pijpker, a 6-9 freshman from Holland, was a foreign exchange student four years ago at Warden, but was ineligible under WIAA rules because he had previously graduated from high school in Holland.

Pedersen, a freshman from Kentridge, has good jumping ability and is a strong rebounder and defensive player. Sparling played at Highline CC. He is a good shooter, boards well and plays good post defense.

1989-90 MEN'S PLAYER PROFILES

TERRY BRITT

6-6, Fr., Forward, Seattle)
Graduated from Franklin
High School in 1983.
Did not participate in
sports in high school.
.Attended Bellevue
Community College in
the fall of 1985, but did
not play. Enrolled at
CWU last January. Was
Most Valuable Player this
summer in Seattle ProAm league averaging



17.9 points and 15 rebounds per game. Is an outstanding rebounder and will be a key player. Has a great work ethic. Born 2-10-65 at Seattle. Has two brothers. Cousin (Patrick McShan) played basketball for Langston, Okla. Business administration major. Wants to own a business.

NORM CALHOUN

6-0, Jr., Guard, Denver, CO Graduated from Montbello High School in Denver in 1984. Earned two letters in basketball. Earned allcity honors senior season. . .Played two seasons at Shoreline Community College. Second team allleague freshman season. First team NWAACC and

Northern region MVP



sophomore season.

Averaged 24.6 points, 4.4 rebounds and 4.8 assists. Shot 50.2 percent from the floor (211-420), including 40.8 percent (82-201) from the three-point line. Scored a total of 787 points in 32 games. . . Excellent scorer, but also can play defense. Is a complete player and will play a key role once he becomes eligible at the beginning of winter quarter in January. .Born 6-11-66 at Seoul, Korea. Has one brother. Is a Business major at CWU.

RON CHARRIER

6-5, Sr., Forward, Poulsbo Graduated from Olympic High School in Bremerton in 1981. Earned three letters each in baseball and basketball. Was a pitcher and played first base in baseball. Played two seasons of basketball and baseball at Centralia Community College. Played seven games for

Pacific Luttheran \\
University in the 1983-84 season averaging 8.4
points before joining the Air Force. . .Can play
either small or big forward. An excellent shooter
and heady player who brings experience to the
team. . . Was born 10-3-63 at Bremerton. Is a
business education major at Central. Plans to
be a teacher. Has one son, Ronnie, 4.

JASON ECKERT

6-6, Jr., Forward, Bainbridge Island

Graduated from Bainbridge High School in 1986. Earned two letters in basketball. Averaged 12 points and six rebounds junior season and 18 points and nine rebounds senior year. All-Olympic and all-state senior season. . Played two seasons at Lower Columbia. Averaged 17.4 points and



6.5 rebounds to earn Western Region MVP honors in 1988. Shot 51 percent from the floor and 77.5 percent from the foul line. Redshirted last year at CWU. . . Born 6-23-68 at Forest Grove, Ore. Communications major. Plans a career in broadcast television. Has one brother and one sister. Father (Dennis) played basketball at Oregon Tech.

BRIAN LINK

6-1, So. Guard, Kent Graduated from Decatur High School in Federal Way in 1987. Earned two letters in basketball and three letters in baseball. All-league second team junior season and first team all-league senior season. Team MVP senior season. Played outfield and pitched in baseball. Team captain



senior season. Second team all-league as junior and honorable mention as a senior. . .Second leading scorer on JVs last year averaging 15.2 points per game. Ranked second on team in assists with 60 and made 21 of 78 three-pointers (39.7 percent). Will play point guard. Has shown improvement in all phases of his game. . Born 12-31-68 at Portland. Business administration major. Has no siblings.

 Year
 G
 FG
 PCT
 FT
 PCT
 Reb
 Ast
 Pts
 Avg.

 1988-89*
 22
 133-276
 48.2
 35-54
 64.8
 67
 60
 334
 15.2

 Totals*
 22
 133-276
 48.2
 35-54
 64.8
 67
 60
 334
 15.2

 Three-point FGs - 31-78, 39.7.
 Carreer Highs
 Scorring, 24
 vs.
 Spok-me (2-6-89);
 Assists - 9 vs.
 Spok-me (2-9-88)

DAVID JONES 6-5, Sr., Guard, Suitland, MD

Graduated from Suitland High School in 1984. Lettered in basketball. Named Christmas tournament MVP in 1981 and 1982. Named to All-Metro, All-County and All-State teams. ...Played two seasons at Yakima Valley College. Named Team MVP and Eastern Region Co-MVP. Played



in seven games for CWU in 1987-88 season, averaging 13.9 points and 4.1 rebounds before encountering academic difficulties. Scored 33 points in first varsity game against Alaska Southeast. . .CWU's best front line defensive player. Also is excellent offensive player. Can play either small or big forward position. Bom 9-8-65 in Maryland. Also attended Bakersfield Junior College. Psychology major. Has one brother and one sister.

SCOTT KENNEY 6-4, Jr., Guard, Elyria, Ohio

Graduated from Midview High School (Ohio) in 1985. Lettered in basketball (3) and track (4). All-conference, all-county and all-district guard in basketball. High jumper in track where earned all-state honors. . Played one season at Walker College in George in 1985-86. Hadn't played



for two years prior to return to court last winter. Was one of key reserves on team most of the season. However, played only five minutes in national tournament games and 25 in playoff series with Western Washington. Sixth leading scorer averaging 7.1 points per game. Scored in double figures 13 times, including high of 19 points against BYU-Hawaii. . Is expected to be one of key players this winter. Has been moved from small forward to offguard. . Is much improved. Will be more consistent. . . Born 2-21-67 at Elyria, Ohio. Business administration/accounting major. Has two brothers and one sister. Father lives in Seattle.

 Year
 G
 FG
 PCT
 FT
 FCT
 Reb
 Ast
 Pts
 Avg.

 1988-89
 40
 114-245
 46.5
 42.67
 62.7
 78
 20
 283
 7.1

 Totale
 40
 114-245
 46.5
 42.67
 62.7
 78
 20
 283
 7.1

 Three-point FGs - 13-35, 37.1. Career Highs
 3-7.1
 3-7.1
 3-7.1
 3-7.1
 3-7.1
 3-7.1
 3-7.1
 3-7.1
 3-7.1
 3-7.1
 3-7.1
 3-7.1
 3-7.1
 3-7.1
 3-7.1
 3-7.1
 3-7.1
 3-7.1
 3-7.1
 3-7.1
 3-7.1
 3-7.1
 3-7.1
 3-7.1
 3-7.1
 3-7.1
 3-7.1
 3-7.1
 3-7.1
 3-7.1
 3-7.1
 3-7.1
 3-7.1
 3-7.1
 3-7.1
 3-7.1
 3-7.1
 3-7.1
 3-7.1
 3-7.1
 3-7.1
 3-7.1
 3-7.1
 3-7.1
 3-7.1
 3-7.1
 3-7.1
 3-7.1
 3-7.1
 3-7.1
 3-7.1
 3-7.1
 3-7.1
 3-7.1
 3-7.1<

JASON PEDERSEN

6-5, Fr., Forward, Kent Graduated from Kentridge High School in Kent in 1989. Earned two letters in basketball and earned two letters in track. Averaged 22 points and 11 rebounds earning Team MVP honors. All-league and all-state. Qualified for state track-and-field meet in high jump. Leaped best of 6-6. ...Has looked good



in early workouts. Excellent rebounder and leaper. Plays good defense. Has outstanding potential...Born 12-28-70 at Renton. Business administration major. Is a good student. Posted 3.3 grade point average in high school. Has one brother and one sister.

JASON PEPPER 6-4, Fr., Guard, Selah Graduated from Selah Bible Baptist in 1988. Was allowed to play for Selah High School. Earned two letters in basketball. Team captain and all-league forward. Averaged 18.7 points and 10.8 rebounds senior season. Led Vikings in steals in both his junior and senior seasons.

and senior seasons. It Earned second team all-state honors. Played in the State-Metro all-star series. Scored 34 points and was named MVP in the game played in Yakima. Redshirted last winter at Liberty Baptist College in Virginia. Plays both ends of the floor. Very competitive. Cousin of CWU volleyball player Anysia Pepper. Born 6-15-70 at Yakima. Has two brothers and two sisters. Active in Baptist church.

OTTO PLIPKER

6-9, Fr., Center, Langelo, Holland Attended Warden High

School in 1985-86 season, but was not allowed to participate in sports because he had previously graduated from high school in The Netherlands. . Has potential to be


The Netherlands. Has two sisters. Communications major. Wants to be a sports writer. Has previously worked for paper in Holland.

CWU THUMBNAIL FACTS

Location - Ellensburg, Wash. 98926 Founded - 1891 Enrollment - 6000 President - Dr. Donald L. Garrity VP-Academics - Dr. Robert Edington Faculty Athletic Rep - Dr. Daryl Basler Registrar - Carolyn Wells Colors - Crimson and Black Nickname - Wildcats Stadium - Tomlinson (4000) Pavilion - Nicholson (3600)

RICHARD RAMEY 6-5, Jr., Guard, Greenwood, SC

Graduated from Greenwood High School in 1983. Earned three letters each in football and basketball. Played wide receiver and free safety in football. Earned High School All-American honors. Allregion and all-state three times. Was selected as McDonald's honorable mention All-American in



basketball. Three-time all-region pick. All-state senior year. Averaged 35 points, eight rebounds and four assists sophomore season. Posted averages of 26 points, 10 rebounds and three assists junior season and 26 points, 11 rebounds and three assists in senior campaign. . . Played one season each at Kaskaskin, S.C., and Dixie College in Utah. Averaged 23 points, 11 rebounds and three assists at Kaskaskin. Leading scorer in region. Team and conference MVP. JC All-American. Also earned JC All-American honors at Dixie where he averaged 27 points, 13 rebounds and five assists. MVP in four different tournaments. . . Was leading scorer last summer in Seattle Pro-Am league. Slowed in fall by injuries sustained in auto accident, but is an excellent player. Outstanding shooter. . . Born 8-4-64 at Greenwood, S.C. Accounting major. Wants to be a CPA. Was also active in drama in high school. Has one brother and one sister. Father (John Felts) works for FBI.

JAY SHINNICK

6-3, Fr., Guard-Forward, Marysville

Graduated from Marysville - Pilchuck High School in 1989. Lettered in basketball (2), football (1) and track-and-field (1). All-conference and all-area in basketball. . Has good quickness and excellent jumping ability. Has looked strong in early workouts. . Born 6-28-71 at Coeur d'Alene, Idaho.



Both his father (Nelson) and uncle (Phil) competed in track at the University of Washington. Uncle was world-class long jumper and competed in 1964 Olympic Games. Has one brother and one sister. Active in church.

JIM TOOLE

6-2, Sr., Guard, Bellevue
Graduated from
Sammamish High School
in 1984. Lettered in
football (2) and basketball
(2). Team captain in
football. All-state safety.
Also played wide receiver.
All-league and captain in
basketball. . .Played two
seasons at Skagit Valley
Community College.
First team NWAACC all-

star in 1985-86. Averaged 9.3 assists freshman season and 13.8 assists sophomore year. Had 622 career assists, including 34 in one game. . .Lone returning starter off last year's national semifinalist team. Was slowed by ankle injuries at times. Averaged 6.3 points and led team in assists with 117 (3.2 per game). Also had 58 steals, which ranks ninth on all-time singleseason list. Had season-high 12 assists against Carleton, Minn. in Hawaii-Hilo tournament. Scored game-high 24 points, hitting on six-of-10 three-points shots in second district playoff game with Western Washington. Also scored 14 points in national tournament opener against Georgia College. . . Has had a great fall. Is healthy and playing very well. Is expected to be a team leader and have great year. . . Born 6-22-66 at Corvallis, Ore. Finance major. Wants to be financial consultant. Has three sisters. Father William played football and basketball at Oregon

 Year
 G
 FG
 PCT
 FT
 PCT Reb Ast
 Pts
 Avg.

 1988-89
 37
 85-180
 47.2
 41-65
 62.1
 70
 117
 234
 63

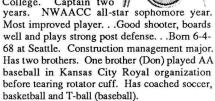
 Totals
 37
 85-180
 47.2
 41-65
 62.1
 70
 117
 234
 63

 Three-point FGs - 23-53, 43.4
 Career Highs - Scoring, 24
 vs. Western

 Washington, 3-6-89; Rebounding - 5 vs. Carleton, Minn. (11-26-88); Assists - 12 vs. Carleton, Minn. (11-26-88).

GREG SPARLING 6-7, Jr., Forward, Kirkland

Graduated from Juanita
High School in 1986
where he played for current
CWU assistant Gil
Coleman. Earned three
letters in basketball.
Captain senior season.
Voted most improved
player junior season.
.Played two seasons at
Highline Community
College. Captain two



Did You Know: The highest scoring game in the history of Nicholson Pavilion was on Mar. 1, 1979 when Central outscored Lewis-Clark State 139-91 in a District 1 playoff game. The lowest scoring game was on Feb. 6, 1976 when the 'Cats defeated Simon Fraser 36-32.

Did you Know: When Lewis-Clark State defeated CWU at Nicholson Pavilion last January, snapping a 17-game home-court win streak, it was the first time the Warriors had ever won there. Simon Fraser is winless in 18 games on CWU's home court.

Did You Know: Since Nicholson Pavilion opened in the fall of 1959, CWU has had six unbeaten home seasons and in 10 campaigns has lost just once at home. The Wildcats haven't suffered back-to-back losses in the Pavilion since the 1965-66 season.

1989-90 WILDCAT OPPONENTS

ALASKA PACIFIC: Feb. 16 at Ellensburg, Feb. 24 at Anchorage

PIONEER INFORMATION

Location: Anchorage Fax Phone: 907-564-8317

Enrollment: 1250 Lettermen: 6

Arena: Moseley Sports Center Lettermen Lost: 6
Series: First meeting Starters: 4

SID: Debbie Benson 1989 Record: 15-16 SID Phone: 907-564-8314 District: 8-8, 8th (T)

COACHING STAFF: Head Coach - Mike Blewett, Northwest Nazarine '66. Assistants - Geno Morgan.

RETURNING STARTERS: Reggie Johnson (6-0, Jr., G, 7.2 ppg, 2.5 rpg); Joe Libal (6-5, So., F, 4.9 ppg, 2.9 rpg); Andy Rabung (6-6, Sr., F, 10.2 ppg, 5.8 rpg); Del Willis (6-7, So., F, 15.9 ppg, 10.6 rpg).

RETURNING LETTERMEN: Tony Rizk (6-0, Jr., G, 6.1 ppg, 1.0 rpg); Joe Ayers (6-4, Sr., F, 2.0 ppg, 2.0 rpg).

TOP NEWCOMERS: Gary Chapman (6-10, Fr., C, Delta, AK); Mike Childs (6-5, Sr., F, Anchorage - UAA); Buzz Fagerstrom (6-5, Sr., F, Nome - Seattle Pacific).

ALASKA SOUTHEAST: Jan. 20 at Ellensburg, Feb. 23 at Juneau

HUMPBACK WHALES INFORMATION

Location: Juneau, AK Fax Phone: 907-789-4595

Enrollment: 1600 Lettermen: 3
Arena: Douglas HS (1400) Lettermen Lost: 5

Series: CWU 6, ASÈ 1 Starters: 0 SID: Greg Wagner 1989 Record: 14-13

SID Phone: 907-784-4550 District: 8-8, 8th (T)

COACHING STAFF: Head Coach - Clair Markey, Seattle '62 (75-62, 6th year). Assistants - Jim Tevis, George Houston, Kevin Casperson.

RETURNING STARTERS: None.

RETURNING LETTERMEN: Rudy Bean (5-9, Jr., G); Dan Peirce (6-5, So., F); Eric Groover (5-9, Sr., G).

TOP NEWCOMERS: Mike Hobbs (6-9, So., C, Compton, CA - LA Valley CC); Doug Bogden (6-8, Jr., C, Olympia - Pierce CC); Napoleon Simmons (6-4, Jr., F, Havelock, NC - Merced CC); Jon Ham (5-11, Jr., G, Moses Lake - Big Bend).

EASTERN WASHINGTON: Nov. 29 at Cheney

EAGLE INFORMATION

Location: Cheney Fax Phone: 509-359-6334

Enrollment: 8,000 Lettermen: 8 Arena: Reese Court (5000) Lettermen Lost: 2

Series: CWU 92, EWU 74 Starters: 3 SID: Bruce Parker 1989 Record: 8-22

SID Phone: 509-359-6334 Conference: Big Sky (5-11, 7th)

COACHING STAFF: Head Coach - Bob Hofman, Colorado '74 (3rd year, 14-43; Overall, 83-89, 6 yrs). Assistants - Willie Bascus, Ray La Bate.

RETURNING STARTERS: Ronn McMahon (5-9, Sr., G, 12.1 ppg, 3.2 rpg); David Peed (6-4, Sr., F, 20.9 ppg, 5.6 rpg); Brian Sullivan (6-1, Jr., G, 10.2 ppg, 3.8 rpg).

RETURNING LETTERMEN: Jeff Albrecht (6-0, So., G, 0.9 ppg, 0.4 rpg); Dan Dieffenbach (6-2, Sr., G, 1.9 ppg, 0.2 rpg); John Garrison (6-6, Jr., F, 2.1 ppg, 2.4 rpg); Greg Olson (6-4, Sr., F, 6.5 ppg, 3.9 rpg); Allen Smith (6-0, So., G, 3.2 ppg, 0.4 rpg).

TOP NEWCOMERS: Harry Hollines (6-0, So., G, Denver, CO - Denver); Kemo Patrick (6-6, Jr., F, Los Angeles - Santa Monica CC); Greg Trygstad (6-9, Sr., C, LaVerne, CA - UC Santa Barbara).

COLLEGE OF IDAHO: Dec. 15-16 at Caldwell (C. of Idaho tournament)

COYOTE INFORMATION

Location: Caldwell Fax Phone: 208-459-5665

Enrollment: 500 Lettermen: 7 Arena: O'Connor Fldhs (2500) Lettermen Lost: 5 Series: CWU 3, CI 1 Starters: 2 SID: Dave Hahn 1989 Record: 24-9

SID Phone: 208-454-9285 District: 9-3

COACHING STAFF: Head Coach - Marty Holly, Pepperdine '69 (9th year, 189-55). Assistants -Bus Connor.

RETURNING STARTERS: Don Hardee (6-6, Sr., F, 14.1 ppg, 7.9 rpg); Dale Karst (5-10, Sr., G, 5.7 ppg, 2.2 rpg).

RETURNING LETTERMEN: Dave Cook (6-4, Jr., W, 3.0 ppg, 0.8 rpg); Troy Little (6-6, Sr., F, 3.0 ppg, 4.9 rpg); Rob Dickson (6-0, Sr., G, 1.0 ppg, 0.6 rpg); Lance Wilson (6-4, Jr., F, 0.9 ppg, 0.9 rpg.)

TOP NEWCOMERS: Dion Elliott (6-6, Jr., F, Sacramento, CA - American River JC): Terrell White (6-0, Jr., G, Colp, IL - Logan JC); Bill Perkins (6-3, Jr., W, Boise, ID - Utah); Scott Kern (6-6, So., F, Meridian, ID - Boise State).

LEWIS-CLARK STATE: Dec. 13 at Lewiston, Jan. 26 at Ellensburg

WARRIOR INFORMATION

Location: Lewiston, ID Fax Phone: 208-799-2801

Enrollment: 2500 Lettermen: 7 Arena: Warrior Gym (1800) Lettermen Lost: 2 Series: CWU 31, LCSC 9 Starters: 4 SID: George Pfeifer 1989 Record: 19-15 SID Phone: 208-799-2271 District: 11-5, 3rd

COACHING STAFF: Head Coach - George Pfeifer, LCSC '79. Assistants - Larry Pierce, Jamie White .

RETURNING STARTERS: Tim Huizinga (6-7, Sr., G, 12.7 ppg, 3.9 rpg); Victor Wells (6-6, Sr., F, 21.9 ppg, 10.2 rpg); Greg Jose (6-5, Jr., G, 13.9 ppg, 5.5 rpg); Mike Moscrip (6-4, Sr., F, 14.8 ppg, 6.0 rpg).

RETURNING LETTERMEN: David Simental (5-11, Sr., G, 4.9 ppg, 1.5 rpg); Mike Sharpe (6-9, So., F, 2.6 ppg, 1.6 rpg); Freik Beij (7-2, Jr., C, 4.1 ppg, 3.9 rpg).

TOP NEWCOMERS: Tracy Neely (6-5, Sr., G, Atlanta, GA - Kennesaw State); Leon Covington (6-4, Jr., Los Angeles - Eastern Utah); Rolf Rose (7-0, Fr., Duisburg, West Germany).

NORTHWEST NAZARENE: Dec. 15-16 at Caldwell (CI tournament), Dec. 29-30 at Tacoma (UPS tournament)

CRUSADER INFORMATION

Fax Phone: 208-467-8522 Location: Nampa, ID

Lettermen: 6 Enrollment: 1133 Lettermen Lost: 6 Arena: Montgomery Fldhs (3240) Starters: 1 Series: CWU 4, NN 2 1989 Record: 17-11 SID: Gil Craker

District: 7-5 SID Phone: 208-467-8531

COACHING STAFF: Head Coach - Garry Matlock, Northwest Nazarene '66 (8th year, 113-87). Assistants - Jeff DiBene.

RETURNING STARTERS: Mike Everingham (6-0, Sr., G, 14.4 ppg, 4.0 rpg).

RETURNING LETTERMEN: Brian Locke (6-4, So., F, 6.1 ppg, 1.2 rpg); Rolland Hansen (6-8, Sr., C, 1.4 ppg, 2.4 rpg); Sam Fowler (5-10, So., G, 1.9 ppg, 0.9 rpg); Bernie Goeden (7-0, So., C, 0.6 ppg, 0.8 rpg); Todd Gill (6-4, So., F, 1.7 ppg, 0.7 rpg).

TOP NEWCOMERS: Kevin Mayfield (6-6, Jr., F, Mesa, AZ - Scottdale JC); Mike Smith (6-5, Jr., F. Kennewick, WA - Columbia Basin); Kent Noethe (6-8, Jr., C, Kennewick - Columbia Basin); Rick Solvason (6-1, So., G, Salt Lake City, UT - Dixie JC).

OREGON TECH: Dec. 15-16 at Caldwell (C. of Idaho tournament)

OWL INFORMATION

Fax Phone: 503-882-4848 Location: Klamath Falls Lettermen: 5 Enrollment: 2446 Lettermen Lost: 4 Arena: Owl Court (2250) Starters: 3 Series: CWU 14, OIT 4 1989 Record: 26-9 SID: Tag Wotherspoon District: 7-5 (2nd) SID Phone: 503-882-6321

COACHING STAFF: Head Coach - Dan Miles, Southern Oregon '68 (18 yrs, 383-173). Assistants - Doug Kintzinger, John Riggs, Bill Singler.

RETURNING STARTERS: Jerry Ellis (6-3, Sr., F, 14.1 ppg, 8.1 rpg); Billy Giggins (6-3, Sr., G, 11.9 ppg, 4.4 rpg); Mickey Roberson (6-9, Sr., C, 14.9 ppg, 10.3 rpg).

RETURNING LETTERMEN: Todd Doll (6-4, Jr., G, 6.5 ppg, 2.9 rpg); Chuck Thomas (6-1, Sr., G, 6.7 ppg, 2.5 rpg).

TOP NEWCOMERS: Richard Faust (6-5, Jr., F, McComb, MS - Mary Holmes JC); Delmas Green (6-3, Jr., G, Morgan City, LA - Seward County CC); Nate Pyatt (6-6, Jr., F, Myrtle Beach, SC - Clackamas CC).

PUGET SOUND: Dec. 29-30 at Tacoma (UPS tournament), Jan. 18 at Tacoma, Feb. 3 at Ellensburg

LOGGER INFORMATION

Fax Phone: 206-756-3634 Location: Tacoma

Lettermen: 5 Enrollment: 2800 Lettermen Lost: 5 Arena: Memorial Fldhs (4000)

Starters: 2 Series: CWU 62, UPS 46 1989 Record: 15-13

SID: Robin Hamilton Conference: Great NW, 4-8 SID Phone: 206-756-3141

COACHING STAFF: Head Coach - Bob Niehl, WSU '75 (First year). Assistants - Dave Bale, Curt Clark, Ted Schwarz.

RETURNING STARTERS: Aaron Hansen (6-5, Sr., W, 9.8 ppg, 3.0 rpg); Nick Klungel (6-8, Sr., P, 8.6 ppg, 5.4 rpg).

RETURNING LETTERMEN: Charles Miller (6-2, So., W, 1.8 ppg, 1.8 rpg); Reid Nelson (6-2, Sr., P-W, 0.9 ppg, 0.8 rpg); Joe Selby (W-P, 6-4, Sr., 2.7 ppg, 1.6 rpg).

TOP NEWCOMERS: Chris Lynch (6-4, So., Seattle - UW); Pat Mullen (6-2, Jr., Graham -Tacoma CC); Michael Jones (6-8, Fr., Bellevue - Sammamish).

ST. MARTIN'S: Nov. 3-4 at Victoria (UV tournament), Dec. 2 at Ellensburg, Jan. 6 at Lacey

SAINT INFORMATION

Fax Phone: 206-459-4124 Location: Lacey

Lettermen: 9 Enrollment: 635 Lettermen Lost: 3 Arena: SMC Pavilion (4300) Starters: 3 Series: CWU 107, SM 18 1989 Record: 16-16 SID: Adolfo Capestany

District: 9-7, 7th SID Phone: 206-438-4372

COACHING STAFF: Head Coach - Bob Grisham, College of Idaho '76 (43-49, 4th year). Assistants - Rocky Blanchard, Ray Peters.

RETURNING STARTERS: Reggie Parker (6-6, Sr., C, 14.2 ppg, 6.9 rpg); Chris Meeks (6-2, Sr., G, 13.6 ppg, 4.4 rpg); Wray Wade (6-1, Sr., G, 5.7 ppg, 1.5 rpg).

RETURNING LETTERMEN: Todd Donaldson (6-4, Sr., F, 1.5 ppg, 1.5 rpg); Greg Newbill (6-0, Sr., G, 3.6 ppg, 1.3 rpg); Dan Strojan (6-2, So., G, 6.0 ppg, 2.0 rpg in 1988); Randy Reeves (6-5, Sr., F, 8.1 ppg, 3.9 rpg); Chris Christopher (6-5, Sr., F, 5.1 ppg, 3.3 rpg); Matt Miller (6-5, Jr., F, 4.7 ppg, 3.9 rpg).

TOP NEWCOMERS: Eric Young (6-3, Jr., G, Oakland, CA - Santa Rosa JC); Mike Schoenbaechler (6-9, So., Sequim - Centralia CC).

SEATTLE: Nov. 3-4 at Victoria (UV tournament), Jan. 31 at Ellensburg, Feb. 17 at Seattle

CHIEFTAIN INFORMATION

Lettermen Lost: 1 SID: Peter Fewing Location: Seattle Starters: 4

SID Phone: 206-296-6400 Enrollment: 4,400 1989 Record: 7-23 Fax Phone: 206-461-5257 Arena: Connolly Center (4000)

District: 6-10, 10th (T) Lettermen: 10 Series: CWU 32, SU 13

14

COACHING STAFF: Head Coach - Bob Johnson, UW '68 (5th year, 61-87). Assistants - Ron Newton, Gene Cash.

RETURNING STARTERS: John King (6-5, Jr., F, 16.3 ppg, 8.5 rpg); Eric Petersen (6-5, Sr., F, 12.5 ppg, 5.5 rpg); Bobby Hendrix (6-9, Sr., C, 9.5 ppg, 6.4 rpg); Kevin Bovenkamp (6-7, So., C-F, 8.0 ppg, 6.5 rpg).

RETURNING LETTERMEN: Curt Scheidel (6-3, So., G, 6.0 ppg, 1.6 rpg); Tim Zylstra (5-8, Sr., 4.0 ppg, 0.5 rpg); Aron Waite (6-1, So., G, 7.5 ppg, 0.9 rpg); Dave Horner (6-2, So., F, 1.1 ppg, 0.6 rpg); Che Dawson (6-3, So., G, 3.2 ppg, 2.2 rpg); Chris McGilmer (6-4, Jr., F, 4.1 ppg, 2.6 rpg).

TOP NEWCOMERS: Everett Edwards (6-5, Jr., F, Vancouver - Clark CC); Joe Weatherford (6-8, Jr., C-F. Temple Hill, MD - Pierce CC).

SEATTLE PACIFIC: Feb. 6 at Seattle

FALCON INFORMATION

Fax Phone: 206-281-2266 Location: Seattle

Lettermen: 8 Enrollment: 3500 Lettermen Lost: 4 Arena: Royal Brougham (1400) Starters: 4 Series: CWU 45, SPU 24

1989 Record: 17-11 SID: Frank MacDonald

Conference: Great NW (5-7, 5th) SID Phone: 206-281-2772

COACHING STAFF: Head Coach - Claude Terry, Stanford '72 (65-78, 5 years; Overall, 78080, 6 years). Assistants - Ken Bone, Dave Bireline.

RETURNING STARTERS: Jackie Johnson (6-5, So., F, 20.0 ppg, 8.9 rpg); Twayne Rawls (5-11, Sr., G, 11.6 ppg, 3.1 rpg); Duke Wood (6-6, Sr., F, 12.9 ppg, 4.7 rpg); David Clark (6-2, Jr., G, 6.6 ppg, 3.4 rpg).

RETURNING LETTERMEN: Dave Davies (6-4, So., G, 4.5 ppg, 1.3 rpg); David Breig (6-6, Sr., F, 5.2 ppg, 4.9 rpg); Ed Davies (6-4, So., F, 1.7 ppg, 1.9 rpg); James Erickson (6-11, Sr., C, 2.1 ppg, 2.0 rpg).

TOP NEWCOMERS: Scott Campbell (5-9, Fr., G, Ferndale); Caio da Silveira (6-8, Jr., C, Sao Paulo, Brazil - C. of Southern Idaho); Wayne Dibble (6-8, Fr., Mountlake Terrace).

SHELDON JACKSON: Jan. 11 at Ellensburg, Feb. 22 at Sitka

SEALS INFORMATION

Fax Phone: 907-747-5212 Location: Sitka, AK

Lettermen: 5 Enrollment: 200 Lettermen Lost: 7 Arena: Hames PE Center (800) Starters: 2 Series: CWU 6, SJ 0 1989 Record: 4-23

SID: Len Nardone SID Phone: 907-747-5271 District: 3-15, 12th

COACHING STAFF: Head Coach - Len Nardone (1st year; Overall, 56-64, 5th year). Assistants - Dennis Boddy.

RETURNING STARTERS: Glenn Padgett (6-3, Sr., F, 16.6 ppg, 8.4 rpg); Richard Shaw (6-5, Jr., F, 14.2 ppg, 5.3 rpg).

RETURNING LETTERMEN: Frank Ostanik (6-4, So., F, 5.1 ppg); Joe Odinzoff (5-10, Jr., G, 1.8 ppg); Kevin Gantner (6-0, Sr., G, 1.3 ppg).

TOP NEWCOMERS: Shane Todd (6-7, So., F, Denver, Colo.); Daniel Gresham (6-0, Sr., G, Gresham, OR); Rich Krupa (6-0, Fr., G, North Pole, AK).

SIMON FRASER: Dec. 9 at Burnaby, Jan. 24 at Ellensburg

CLANSMEN INFORMATION

Fax Phone: 604-291-4922 Location: Burnaby, B.C.

Enrollment: 14,500 Lettermen: 7 Arena: Chancellor Gym (2000)

Lettermen Lost: 5

Series: CWU 27, SFU 10

Starters: 2

SID: Doug Griffing SID Phone: 604-291-4057

1989 Record: 18-15 District: 10-6, 4th (T)

COACHING STAFF: Head Coach - Jay Triano, Simon Fraser '82 (First year). Assistants - Stu Graham, Mark Staley, Kerry Rokosh.

RETURNING STARTERS: Dale Dergousoff (6-8, Jr., F, 15.1 ppg, 8.3 rpg); Andrew Steinfeld (6-7, So., F, 9.8 ppg, 6.3 rpg).

RETURNING LETTERMEN: Mark Poyser (6-1, So., G, 3.8 ppg, 1.4 rpg); Craig Preece (6-4, So., G, 3.2 ppg, 1.7 rpg); Mike McIsaac (6-6, So., F, 2.3 ppg, 1.1 rpg); Al Rienstra (6-7, Sr., F, 7.7 ppg, 5.3 rpg in 1988, Redshirt in 1989); Simon Dykstra (6-7, Sr., F, 6.3 ppg, 4.1 rpg).

TOP NEWCOMERS: Derek Welsh (5-11, Fr., G, Pitt Meadows, B.C.); Mats Elsnitz (5-11, Fr., G, Stockholm, Sweden); Virgil Hill (6-4, Fr., F, Samia, Ont. - Northern Collegiate HS); Michael MacInnes (6-1, So., G, Irvine, CA).

VICTORIA: Nov. 3-4 at Victoria (UV tournament)

VIKINGS INFORMATION

Location: Victoria, B.C. Fax Phone: 604-721-8653

Enrollment: 12.478 Arena: McKinnon Gym (2100)

Lettermen: 6 Lettermen Lost: 3

Series: CWU 2, UV 1

Starters: 3

SID: Barry Read

1989 Record: 24-8

SID Phone: 604-721-7588

Conference: Canada West

COACHING STAFF: Head Coach - Guy Vetrie, Laurentian Univ. '75 (First year). Assistants -Ian Hyde-Lay, Scott Stinson.

RETURNING STARTERS: Tom Johnson (6-3, 3rd, G, 10.7 ppg, 1.3 rpg); Geoff McKay (6-3, 5th, G, 17.5 ppg, 3.0 rpg); Spencer McKay (6-9, 4th, F, 17.4 ppg, 7.2 rpg). Note: Canadian rules allow 5 years of eligibility.

RETURNING LETTERMEN: Mo Basso (6-3, 5th, G-F, 0.7 rpg); Rick Mesich (6-6, 3rd, F, 2.5 ppg, 2.0 rpg); Kevin Ottewell (6-4, 5th, F-G, 6.8 ppg, 3.4 rpg).

TOP NEWCOMERS: Clint Hamilton (6-6, 3rd, F, Armstrong, BC - McGill Univ.); David Lescheid (6-7, 1st, F, Abbotsford, B.C.); Vesa Linnand (6-4, 1st, F-G, Espoo, Finland); David McIntosh (6-1, 3rd, G, Halifax, Nova Scotia - St. Mary's Univ.).

WESTERN BAPTIST: Dec. 29-30 at Tacoma (UPS tournament)

WARRIORS INFORMATION

Location: Salem, OR

Lettermen: 5

Enrollment: 285 Arena: Jeffers Sports Center (1700)

Lettermen Lost: 5

Series: CWU 1, WB 0

Starters: 1

1989 Record: 25-15

SID: Jeff Dunham

SID Phone: 503-370-8832

COACHING STAFF: Head Coach - Tim Hills, Western Baptist '68 (303-239). Assistants - Tim

RETURNING STARTERS: Eric Estep (5-10, Sr., G).

RETURNING LETTERMEN: Brad Crosby (6-0, Jr., G); Matt Taylor (6-5, So., F); Mike Cooke (6-9, Sr., C); Dan Peters (6-4, So., F).

TOP NEWCOMERS: Steve Nielsen (6-3, Fr., Seattle - Rainier Beach); Justin Sherwood (6-1, Fr., G. Salem - McNary HS); Chris Horton (6-5, Fr., F, Fresno, CA); Mark Akridge (6-5, Fr., F, Anchorage, AK).

WESTERN WASHINGTON: Jan. 13 at Ellensburg, Feb. 10 at Bellingham

VIKING INFORMATION

Location: Bellingham

Fax Phone: 206-676-3495

Enrollment: 9,200 Arena: Carver Gym (3100) Lettermen: 7 Lettermen Lost: 5

Series: CWU 123, WWU 66

Starters: 3 1989 Record: 26-6

SID: Paul Madison SID Phone: 206-676-3108

District: 15-1, 1st

COACHING STAFF: Head Coach - Brad Jackson, WSU '75 (5th, 87-42). Assistants - Greg Champlin, Kevin Bryant, James Johnson, Rich Baxter, Pat Rogers.

RETURNING STARTERS: Ed Briggs (6-9, Sr., C, 12.7 ppg, 9.4 rpg); Manny Kimmie (6-3, Sr., G, 12.7 ppg, 3.4 rpg); Eric Schurman (6-5, Sr., F, 8.6 ppg, 4.4 rpg).

RETURNING LETTERMEN: Todd McAllister (6-6, Sr., F-C, 6.3 ppg, 4.1 rpg); Jeff Curtis (6-1, Jr., G, 5.6 ppg, 1.6 rpg); Michael Dahl (6-6, Jr., C, 5.0 ppg, 2.8 rpg); Scott Carlson (6-2, Sr., G, 3.9 ppg, 1.7 rpg).

TOP NEWCOMERS: Michael Bryant (5-11, Jr., G, Seattle - CSU Bakersfield); John Nance (6-2, Jr., G, Chicago, IL - Malcolm X JC); Steve Clinscales (6-6, Jr., F, Detroit, MI - Macomb JC); Atiavo Jude (6-5, Jr., F, Port Orchard - C. of Siskiyous); Rich Turner (6-4, Jr., G-F, Akron, Ohio -Grossmont JC).

WHITMAN: Nov. 17 at Ellensburg, Feb. 13 aft Walla Walla

MISSIONARIE INFORMATION

Location: Walla Walla

Fax Phone: 509-527-5761

Enrollment: 1150 Arena: Sherwood Center (1200)

Lettermen: 7 Lettermen Lost: 4

Series: CWU 45, Whitman 11

Starters: 4

SID: Neil McDonald

1989 Record: 18-10

COACHING STAFF: Head Coach - Jim Mastin, San Jose State '58 (173-142, 11th year).

RETURNING STARTERS: Ky Haverkamp (6-2, Sr., G-F, 2.7 ppg, 1.7 rpg); Scott Merriman (6-1, Sr., G, 9.7 ppg, 5.0 rpg, 5.6 apg); Keith Orchard (6-3, Jr., G-F, 17.2 ppg, 4.8 rpg); Gerald Williams (6-2, Sr., G-F, 11.7 ppg, 4.3 rpg).

RETURNING LETTERMEN: Greg Embry (6-7, Jr., F-C, 2.6 ppg, 1.4 rpg); Eric Nelson (6-4, Sr., F-C, 2.0 ppg, 1.6 rpg); John Wolfe (5-10, Jr., G, 0.8 ppg, 0.1 rpg).

TOP NEWCOMERS: Stuart Gaunt (6-2, Fr., G-F, West Linn, OR); Sean McShane (6-5, Jr., F-C, Seattle); Jim Dallas (6-4, Jr., F-C, Edmonds).

WHITWORTH: Jan. 5 at Ellensburg, Jan. 16 at Spokane

PIRATE INFORMATION

Location: Spokane Enrollment: 1,800 Arena: Whtw Fieldhouse (2000)

Series: CWU 62, Whtw 40 SID: Paul Merkel

SID Phone: 509-466-3246 Fax Phone: 509-466-3221 Lettermen: 8 Lettermen Lost: 3 Starters: 4

1989 Record: 15-13 District: 10-6 (4th)

Conference: Northwest (7-5, 3rd)

COACHING STAFF: Head Coach - Warren Friedrichs, Concordia, Neb. '71 (46-72, 5th year; Overall, 148-148, 11th year). Assistants - Howard Gauthier, Jim Waller.

RETURNING STARTERS: Todd Martin (5-11, Sr., G, 17.1 ppg, 1.9 rpg); Randy Smith (6-6, Sr., F, 17.1 ppg, 8.0 rpg); Mark McVay (6-5, Sr., F, 10.4 ppg, 5.1 rpg); Tim Nicholas (6-6, Sr., C, 11.4 ppg, 5.8 rpg).

RETURNING LETTERMEN: Steve Mihas (6-0, Sr., G, 5.7 ppg, 3.0 rpg, 132 assists);

TOP NEWCOMERS: Mark Wheeler (6-2, So., G, Spokane - Grand Canyon).

Nicholson Pavilion CWU Home Court Winning Streaks

No.	Dates	Loss To	Score
18	Feb. 12, 1966 to Jan. 6, 1968	Seattle Pacific (Jan. 16)	77-68
18	Feb. 10, 1969 to Jan. 16, 1971	Portland State (Jan. 18)	99-91
13	Feb. 5, 1971 to Jan. 22, 1972	Western Washington (Feb. 4)	76-71
17	Feb. 8, 1972 to Mar. 3, 1973	Alaska-Fairbanks (Mar. 4)	65-60
22	Nov. 30, 1973 to Feb. 15, 1975	Eastern Washington (Feb. 22)	70-67
31	Jan. 7, 1977 to Jan. 6, 1979	Puget Sound (Jan. 10)	75-71
25	Feb. 21, 1981 to Mar. 3, 1983	St. Martin's (Mar. 7)	70-68
13	Dec. 5, 1984 to Nov. 12, 1985	Whitman (Dec. 4)	78-77
26	Dec. 10, 1985 to Mar. 5, 1987	Alaska Southeast (Nov. 30)	96-94
17	Dec. 15, 1987 to Jan. 12, 1989	Lewis-Clark State (Jan. 14)	74-67

1988-89 DISTRICT 1 REVIEW

		Distric	t	O	erall		
	W	L	PCT	\mathbf{w}	\mathbf{L}	\mathbf{PF}	PA
Western Washington	15	1	.938	26	6	2951	2266
Central Washington	12	4	.750	32	10	3378	2847
Lewis-Clark State	11	5	.688	19	15	2879	2858
Whitman	10	6	.625	18	10	2119	2090
Whitworth	10	6	.625	15	13	2224	2016
Simon Fraser	10	6	.625	18	15	2573	2504
St. Martin's	9	7	.563	16	16	2496	2426
Alaska Southeast	8	8	.500	14	13	2670	2575
Alaska Pacific	8	8	.500	15	16	2422	2270
Pacific Lutheran	6	10	.375	11	16	1865	1997
Seattle	3	13	.188	5	22	2091	2575
Northwest College	1	15	.063	2	27	1711	3145

Note: Standings reflect four Seattle University forfeits (to Northwest College, Grace, Ind., Simon Fraser and Sheldon Jackson).

District Playoffs

Whitman 66, Whitworth 64 (loser out)
Lewis-Clark State 86, Simon Fraser 65 (loser out)
Western Washington 87, Whitman 63 (loser out)
Central Washington 111, Lewis-Clark State 84 (loser out)
Central Washington 91, Western Washington 75
Western Washington 92, Central Washington 83
Central Washington 73, Western Washington 67 (ot)

Nationals

Central Washington 86, Georgia College 79
Central Washington 66, Charleston, S.C. 55
Central Washington 87, Wheeling Jesuit, W.Va. 78
St. Mary's, Tex. 60, Central Washington 58 (semifinals)

1988-89 All-District Team

(CWU wins best-of-three series 2-1)

Carl Aaron*+	Central Washington	\mathbf{F}	6-6	Sr.	Detroit, MI
Dave Biwer	Central Washington	C	6-7	Sr.	Kirkland
Ed Briggs	Western Washington	C	6-9	Jr.	New York, NY
Damell Brinson	Alaska Southeast	F	6-6	Sr.	Douglas, GA
Dale Dergousoff	Simon Fraser	C	6-8	So.	Trail, BC
John King	Seattle	F	6-5	So.	Los Angeles, CA
Damon Lowery*+	Alaska Southeast	G	5-10	Sr.	Saginaw, MI
J.D. Taylor	Western Washington	F	6-4	Sr.	Kirkland
Victor Wells+	Lewis-Clark State	F	6-6	Jr.	Chicago, IL
Rod Whatley	Western Washington	F	6-4	Sr.	Steilacoom
*Repeater +Unanimous					

Coach-of-the-Year - Brad Jackson, Western Washington Player-of-the-Year - Victor Wells, Lewis-Clark State

NAIA All-American

Second Team: Carl Aaron, Central Washington. Third Team: Victor Wells, Lewis-Clark State.

Honorable Mention: Damon Lowery, Alaska Southeast; Ed Briggs, Western Washington; J.D. Taylor, Western Washington.

WASHINGTON STATISTICS

	Bk	6	14	39	-	c	7	4	113	2	4	1	0	0	7	0	-	200	76	
	St	46	46	9	40	21	35	58	19	31	25	29	3	4	0	0	-	420	276	
	TO	93	52	72	19	56	48	63	70	8	21	38	00	-	0	3	0	652	761	
											87									
	Avg	20.0	9.1	8.3	11.0	7.9	7.1	6.3	5.5	4.5	4.8	3.3	1.5	1.7	1.6	1.0	0.8	80.4	8.79	
	Pts	761	384	347	341	302	283	234	231	188	130	86	35	26	∞	9	4	3378	2847	
	F	98	8	124	48	76	19	26	107	38	34 130	36	17	4	3	2	0	191	815	
	AVR	6.1	3.5	8.5	4.0	3.8	2.0	1.9	5.9	2.0	2.5	0.8	1:1	0.5	9.0	0.8	1.0	42.0	35.6	
											19									
	OR	96	67	1117	36	51	23	29	66	20	26	9	∞	S	1	1	7	587	455	p. 22.
	PCT	75.6	72.5	65.3	54.9	71.8	62.7	62.1	33.3	4.4	74.5	88.0	58.3	66.7	0.0	0.0	0.0	9.99	69.5	16, Op
	FTA	509	51	124	82	117	19	8	51	45	51	25	12	6	-		-	912	819	Totals
	F	158	37	81	45	84	42	41	17	53	38	22	7	9	0	0	0	607	569	Foole.
	PCT	20.0	38.3	0.0	38.3	31.3	37.1	43.4	0.0	27.3	0.0	33.3	14.3	40.0	0.0	0.0	0.0	35.0	33.4	nson,
	FGA	S	81	7	47	32	35	53	-	33	3	36	14	15	0	0	0	357	473	y, Eve
,	Ę	-	31	0	18	10	13	23	0	6	0	12	7	9	0	0	0	125	158	Kenne
	PCT	47.0	45.9	49.6	54.5	43.2	46.5	47.2	49.3	44.4	60.5	37.2	32.5	36.8	50.0	42.9	40.0	47.2	40.9	aron 3,
4	FGA	641	344	268	255	241	245	180	217	169	16	98	40	19	∞	7	5	2801	2591	d 4, A
2	Ę	301	158	133	139	104	114	82	107	75	27 46	32	13	7	4	3	7	1323	090	Bear
	Ö	38	42	42	31	38	4	37	42	42	27	30	23	15	S	9	S	42	45	/er 6,
	Player	Carl Aaron	Art Haskins	Dave Biwer	Jock White	Steve Evenson	Scott Kenney	Jim Toole	Van Beard	Alphonso Goldwire	Bryan Gerig	Stacy Everhart	Al Griffin	Kelly Byme	Kenny Thompson	Mike Mitchell	Craig Wise	Totals	Opponents	Fouled out - Biw
	_	_	-	-					e i		-			1000		0.000			1000	

All-Northwest

Team Rebounds - CWU 133, Opp. 171.

Dead balls - CWU 152, Opp. 155.

Carl Aaron	Central Washington	Į,	9-9	Sr.	Detroit, MI
Steve Adams	Western Baptist	U	99	Sr.	Portland, OR
Maurice Selvin*	Puget sound	Ö	4	So.	Fairfield, CA
Victor Wells	Lewis-Clark State	ပ	9	Jr.	Chicago, IL
Damon Lowery	Alaska Southeast	Ö	5-10	Sr.	Saginaw, MI
Nepeatel					

Team-of-the-Year - Central Washington Coach-of-the-Year - George Roderick, Alaska - Fairbanks.

THE RECORD BOOK

Individual Game Field Goals - 17, Paul Adams (Pacific Lutheran, 1-13-70) Field Goal Attempts - 40, Fred Peterson (Western Washington,

Field Goal Attempts, Modern - 32, Tom Wallenborn (Whitworth, 1-14-61)

Field Goal PCT., min. 5 - 100.0, Ray Orange, 10-10 (Western Washington, 3-1-80)

Field Goal PCT., min. 12 - 92.3, Doug Harris, 12-13 (Scattle Pacific, 1-29-83); Ron vanderSchaaf, 12-13 (Alaska Southeast,

Three-Point Field Goals - 6, Tim Brown (Sheldon Jackson, 2-14-87); Jim Toole (Western Washington, 3-6-89) Three-Point Field Goal Attempts - 10, Jim Toole (Western

Washington, 3-6-89) Three-Point FG PCT., min. 5 - 83.3, Jeff Leary, 5-6 (Scattle

Pacific, 1-31-87) Free Throws - 19, Swede Livingston (British Columbia, 1-4-

Free Throw Attempts - 22, Mel Cox (Pacific Lutheran, 1-25-64) Free Throw PCT., min. 10 - 100.0, Willie Minor, 14-14 (St. Martin's, 12-10-59)

Consecutive Free Throws Made - 24, Dennis Johnson (12-6-78

Rebounds - 26, Ron Olney (Eastern Washington, 2-21-63) Assists - 15, Reese Radliff (Western Washington, 2-4-83)

Steals - 7, John Holtmann (Seattle, 1-26-82) Blocked Shots - 8, Van Beard (Western Oregon, 12-16-88, & Northwest College, 2-20-89)

Turnovers - 10, David Williams (St. Martin's, 1-9-82); Rodnie Taylor (Lewis-Clark State, 12-10-85)

Points - 43, Mel Cox (Pacific Lutheran, 1-25-64) Minutes Played - 52, Joe Harris (Whitman, 1-11-86)

Individual Single Season

Field Goals - 301, Carl Aaron (1989) Field Goal Attempts - 641, Carl Aaron (1989) Field Goal PCT., min. 150 - 70.0, Doug Harris, 226-323

Three-Point Field Goals - 53, Tim Brown (1987) Three-Point Field Goal Attempts - 124, Jeff Leary (1987) Three-Point Field Goal PCT., min. 50 - 44.9, Tim Brown, 53-118 (1987)

Free Throws - 166, Mel Cox (1966) Free Throw Attempts - 245, Jack Brantner (1956) Free Throw PCT., min. 50 - 84.2, Ed Smith, 80-95 (1965)

Rebounds - 359, Dave Biwer (1989) Rebound Avg. - 14.8, Bill Coordes, 251 (1959)

Assists - 242, Joe Harris (1987) Steals - 102, Ray Orange (1980)

Steals (Since 1981) - 70, Danny Pike (1984), Joe Callero (1986)

Blocked Shots - 113, Van Beard (1989) Turnovers - 112, David Williams (1982) Fouls - 124, Dave Biwer (1989)

Disqualifications - 11, Stan Puhich (1968)

Points - 761, Carl Aaron (1989) Scoring Avg. - 22.1, Mel Cox, 419 (1965)

Games - 42, Art Haskins, Dave Biwer, Van Beard, Alphonso Goldwire (1989)

Minutes Played - 1228, Joe Harris (1987)

Individual Career

Field Goals - 769, Mel Cox (1964-67) Field Goal Attempts - 1401, Mel Cox (1964-67) Field Goal PCT., min. 325 - 60.3, Ray Orange, 343-569 (1979-

Free Throws - 582, Mel Cox (1964-67)

Free Throw Attempts - 821, Mel Cox (1964-67)

Free Throw PCT., min. 125 - 84.2, Ed Smith, 165-196 (1965-

Three-Point Field Goals - 68, Tim Brown (1987-88) Three-Point Field Goal Attempts - 172, Tim Brown (1987-88) Three-Point Field Goal PCT., min. 125 - 39.6, Tim Brown, 68-

Rebounds - 1017, Mel Cox (1964-67) Rebound Avg. - 13.2, Bill Coordes, 805 (1957-59)

Assists - 404, Joe Harris (1986-87) Steals - 142, Dave Biwer (1987-89)

Blocked Shots - 126, Ron vanderSchaaf (1984-87) Turnovers - 244, Ron yanderSchaaf (1984-87)

Fouls - 401, Ron vanderSchaaf (1984-87) Disqualifications - 20, Les Wyatt (1974-77) Points - 2120, Mel Cox (1964-67)

Scoring Avg. - 21.2, Mel Cox, 2120 (1964-67) Games - 140, Ron vanderSchaaf (1984-87)

Minutes Played - 3472, Ron vander Schaaf (1984-87)

Team Offense Single Game

Field Goals - 62, Northwest College (1-26-88) Field Goal Attempts - 113, St. Martin's (2-14-47) Field Goal Attempts, Modern - 104, Northwest College (1-26-

Field Goal PCT. - 70.7, Whitman, 41-58 (2-15-83) Three-Point Field Goals - 14, Sheldon Jackson (2-14-87) Three-Point Field Goal Attempts - 28, Western Washington (3-

Three-Point Field Goal PCT., min. 10 - 70.0, Sheldon Jackson, 14-20 (2-14-87), Scattle, 7-10 (1-28-89)

Free Throws - 40, British Columbia (1-4-60) Free Throw Attempts - 59, Alaska-Fairbanks (12-17-55)

Free Throw PCT., min. 10 - 100.0, Whitworth, 10-10 (1-17-89); 96.0, East Central Oklahoma, 24-25 (3-11-75) Offensive Rebounds - 29, Alaska Southeast (12-9-88)

Rebounds - 74, Eastern Washington (2-21-63), Humboldt State (12-28-66)

Assists - 40, Lewis-Clark State (3-1-79) Turnovers - 34. Pacific Lutheran (12-4-76) Fewest Turnovers - 2, Western Washington (2-15-75) Steals - 27, Sheldon Jackson (1-10-89) Blocked Shots - 13, Northwest College (2-20-89)

Fouls - 38, Southern Oregon (2-25-78) Disqualifications - 6, Southern Oregon (2-25-78), Eastern Washington (1-22-38)

Points - 139, Lewis-Clark State (3-1-79)

Team Defense Single Game*

Field Goals - 10, Simon Fraser (2-6-76), Eastern Washington (1-24-58), Humboldt State (12-19-57), British Columbia (1-17-Field Goal Attempts - 25, Simon Fraser (2-6-76)

Field Goal PCT. - 15.6, Eastern Washington, 10-64 (1-24-58) Three-Point Field Goals* - 11, Seattle (1-10-87) Three-Point Field Goal Attempts* - 29, Northwest College (1-

Three-Point Field Goal PCT, min. 10 - 9.1, St. Martin's, 1-11

Free Throws - 1, Oregon Tech (1-15-77); Western Washington (3-4-78)

Free Throw Attempts - 2, Oregon Tech (1-15-77); Western Washington (3-4-78)

Free Throw PCT., min. 10 - 18.2, Pacific Lutheran, 2-11 (12-3-

Rebounds - 18, Eastern Washington (1-12-80) Turnovers* - 38, Cal State-Los Angeles (12-1-83) Fouls* - 37, Eastern Washington (1-8-66) Points, Modern - 27, Humboldt State (12-19-57) Most Points* - 110, Whitworth (12-16-63) *Record fewest except where indicated with asterik.

Team Offense Single Se	eason		Field Goals		
Field Goals - 1323 (1989)			1. Carl Aaron (1989)		301
Field Goal Attempts - 2801 (1989)			2. Ron vanderSchaaf (1987)		266
Field Goal PCT 53.9, 977-1812 (1983)			3. Mel Cox (1967)		263
Three-Point Field Goals - 174 (1987)			4. Carl Aaron (1988)		254
Three-Point Field Goal Attempts - 453 (1987)			5. Carl Whitfield (1978)		242
Three-Point Field Goal PCT 38.4, 174-453 (19	87)		6. Paul Adams (1970)		238
Free Throws - 626 (1987)			7. Joe Holmes (1979)		236
Free Throw Attempts - 959 (1956)			Rich Hanson (1973)		229
Free Throw PCT 72.7, 540-743 (1965)			9. Doug Harris (1983)		226
Rebounds - 1765 (1989)			10. Mel Cox (1966)		222
Rebounding Avg 53.0 (1963)					
Rebounding Margin - 12.8 (1963)			Field Goal Attempts		
Assists - 789 (1987)			1. Carl Aaron (1989)		641
Turnovers - 652 (1989)			2. Carl Whitfield (1978)		551
Fewest Turnovers - 348 (1975)			3. Paul Adams (1970)		529
Fouls - 865 (1987)			4. Fred Peterson (1950)		512
Disqualifications - 27 (1953)			Bill Chatman (1972)		500
Points - 3378 (1989)			Carl Aaron (1988)		493
Scoring Avg 85.6 (1988)			Ron vanderSchaaf (1987)		475
Scoring Margin - 14.3 (1967)			8. Joe Holmes (1979)		466
			Rich Hanson (1973)		455
Team Defense Single So	eason	*	10. David Williams (1982)		436
Field Goal PCT 31.0, 482-1555 (1955)					
Three-Point Field Goal PCT 33.4, 158-473 (19	89)		Field Goal PCT. (min.	100 att.	.)
Free Throw PCT 61.9, 348-562 (1958)			1. Doug Harris (1983)	226-323	70.0
Rebounds - 837 (1958)			2. Ray Orange (1980)	217-344	63.1
Points - 1351 (1958)			3. Scott Tri (1982)	114-185	61.6
Scoring Avg 54.0 (1958)			4. Mel Cox (1967)	263-434	60.6
*Record fewest			5. Demis Johnson (1979)	140-232	60.3
			6. Dermis Johnson (1980)	179-302	59.3
Team Miscellaneous			7. Israel Dorsey (1988)	97-165	58.8
Consecutive Wins - 25 (1-3-70 to 3-13-70)			8. Dave Benedict (1967)	134-228	58.8
Consecutive Losses - 18 (2-9-27 to 1-13-28)			9. Mel Cox (1965)	147-252	58.3
Largest Victory Margin - 76 (CWU 120, North	west 44, 1	-26-	10. Jerome Williams (1983)	87-152	57.2
89)					
89) Largest Loss Margin - 47 (Scattle 90, CWU 43, 1	2-2-52)		Free Throws		
Largest Loss Margin - 47 (Seattle 90, CWU 43, 1	2-2-52)		Free Throws 1. Mel Cox (1966)		166
Largest Loss Margin - 47 (Scattle 90, CWU 43, 1 Most Wins - 32 (1987, 1989)	12-2-52)				166 162
Largest Loss Margin - 47 (Scattle 90, CWU 43, 1 Most Wins - 32 (1987, 1989) Most Losses - 18 (1951)	2-2-52)		1. Mel Cox (1966)		
Largest Loss Margin - 47 (Scattle 90, CWU 43, 1 Most Wins - 32 (1987, 1989) Most Losses - 18 (1951) Best Winning PCT 1.000, 7-0 (1908)			 Mel Cox (1966) Ron vanderSchaaf (1987) 		162
Largest Loss Margin - 47 (Scattle 90, CWU 43, 1 Most Wins - 32 (1987, 1989) Most Losses - 18 (1951) Best Winning PCT - 1.000, 7-0 (1908) Best Winning PCT., Modern939, 31-2 (1970)			 Mel Cox (1966) Ron vanderSchaaf (1987) Mitch Adams (1970) 		162 160
Largest Loss Margin - 47 (Scattle 90, CWU 43, 1 Most Wins - 32 (1987, 1989) Most Losses - 18 (1951) Best Winning PCT 1.000, 7-0 (1908) Best Winning PCT., Modern - 939, 31-2 (1970) Most Points, Half - 79, Lewis-Clark State (3-1-79	9)		 Mel Cox (1966) Ron vanderSchaaf (1987) Mitch Adams (1970) Carl Aaron (1989) 		162 160 158
Largest Loss Margin - 47 (Scattle 90, CWU 43, 1 Most Wins - 32 (1987, 1989) Most Losses - 18 (1951) Best Winning PCT - 1.000, 7-0 (1908) Best Winning PCT., Modern939, 31-2 (1970)	9)		1. Mel Cox (1966) 2. Ron vanderSchaaf (1987) 3. Mitch Adarns (1970) 4. Carl Aaron (1989) 5. Jack Brantner (1956)		162 160 158 157
Largest Loss Margin - 47 (Scattle 90, CWU 43, 1 Most Wins - 32 (1987, 1989) Most Losses - 18 (1951) Best Winning PCT 1.000, 7-0 (1908) Best Winning PCT., Modern - 939, 31-2 (1970) Most Points, Half - 79, Lewis-Clark State (3-1-79	9)		1. Mel Cox (1966) 2. Ron vanderSchaaf (1987) 3. Mitch Adams (1970) 4. Carl Aaron (1989) 5. Jack Brantner (1956) 6. Mel Cox (1964)		162 160 158 157 151 141 140
Largest Loss Margin - 47 (Scattle 90, CWU 43, 1 Most Wins - 32 (1987, 1989) Most Losses - 18 (1951) Best Winning PCT - 1.000, 7-0 (1908) Best Winning PCT., Modern939, 31-2 (1970) Most Points, Half - 79, Lewis-Clark State (3-1-79) Most Points, Both Teams - 230 (CWU 139, LCS)	9)		1. Mel Cox (1966) 2. Ron vanderSchaaf (1987) 3. Mitch Adams (1970) 4. Carl Aaron (1989) 5. Jack Brantner (1956) 6. Mel Cox (1964) 7. Carl Aaron (1988) 8. Mel Cox (1967) 9. Chuck Hepworth (1966)		162 160 158 157 151 141 140 137
Largest Loss Margin - 47 (Scattle 90, CWU 43, 1 Most Wins - 32 (1987, 1989) Most Losses - 18 (1951) Best Winning PCT 1.000, 7-0 (1908) Best Winning PCT., Modern - 939, 31-2 (1970) Most Points, Half - 79, Lewis-Clark State (3-1-79	9)		1. Mel Cox (1966) 2. Ron vanderSchaaf (1987) 3. Mitch Adams (1970) 4. Carl Aaron (1989) 5. Jack Brantner (1956) 6. Mel Cox (1964) 7. Carl Aaron (1988) 8. Mel Cox (1967)		162 160 158 157 151 141 140
Largest Loss Margin - 47 (Scattle 90, CWU 43, 1 Most Wins - 32 (1987, 1989) Most Losses - 18 (1951) Best Winning PCT - 1.000, 7-0 (1908) Best Winning PCT., Modern939, 31-2 (1970) Most Points, Half - 79, Lewis-Clark State (3-1-79) Most Points, Both Teams - 230 (CWU 139, LCS)	9)		1. Mel Cox (1966) 2. Ron vanderSchaaf (1987) 3. Mitch Adams (1970) 4. Carl Aaron (1989) 5. Jack Brantner (1956) 6. Mel Cox (1964) 7. Carl Aaron (1988) 8. Mel Cox (1967) 9. Chuck Hepworth (1966)		162 160 158 157 151 141 140 137
Largest Loss Margin - 47 (Scattle 90, CWU 43, 1 Most Wins - 32 (1987, 1989) Most Losses - 18 (1951) Best Winning PCT - 1.000, 7-0 (1908) Best Winning PCT -, Modern - 939, 31-2 (1970) Most Points, Half - 79, Lewis-Clark State (3-1-79) Most Points, Both Teams - 230 (CWU 139, LCS) SEASON LEADERS	9)		1. Mel Cox (1966) 2. Ron vanderSchaaf (1987) 3. Mitch Adams (1970) 4. Carl Aaron (1989) 5. Jack Brantner (1956) 6. Mel Cox (1964) 7. Carl Aaron (1988) 8. Mel Cox (1967) 9. Chuck Hepworth (1966)		162 160 158 157 151 141 140 137
Largest Loss Margin - 47 (Scattle 90, CWU 43, 1 Most Wins - 32 (1987, 1989) Most Losses - 18 (1951) Best Winning PCT - 1.000, 7-0 (1908) Best Winning PCT -, Modern - 939, 31-2 (1970) Most Points, Half - 79, Lewis-Clark State (3-1-79) Most Points, Both Teams - 230 (CWU 139, LCS) SEASON LEADERS Scoring	9)	79)	1. Mel Cox (1966) 2. Ron vanderSchaaf (1987) 3. Mitch Adams (1970) 4. Carl Aaron (1989) 5. Jack Brantner (1956) 6. Mel Cox (1964) 7. Carl Aaron (1988) 8. Mel Cox (1967) 9. Chuck Hepworth (1966) 10. Rich Hanson (1972) Free Throw Attempts 1. Jack Brantner (1956)		162 160 158 157 151 141 140 137 136
Largest Loss Margin - 47 (Scattle 90, CWU 43, 1 Most Wins - 32 (1987, 1989) Most Losses - 18 (1951) Best Winning PCT 1.000, 7-0 (1908) Best Winning PCT., Modern - 939, 31-2 (1970) Most Points, Half - 79, Lewis-Clark State (3-1-79) Most Points, Both Teams - 230 (CWU 139, LCS) SEASON LEADERS Scoring 1. Carl Aaron (1989)	9)	79) 761	1. Mel Cox (1966) 2. Ron vanderSchaaf (1987) 3. Mitch Adams (1970) 4. Carl Aaron (1989) 5. Jack Brantner (1956) 6. Mel Cox (1964) 7. Carl Aaron (1988) 8. Mel Cox (1967) 9. Chuck Hepworth (1966) 10. Rich Hanson (1972) Free Throw Attempts		162 160 158 157 151 141 140 137 136
Largest Loss Margin - 47 (Scattle 90, CWU 43, 1 Most Wins - 32 (1987, 1989) Most Losses - 18 (1951) Best Winning PCT 1.000, 7-0 (1908) Best Winning PCT., Modern - 939, 31-2 (1970) Most Points, Half - 79, Lewis-Clark State (3-1-79) Most Points, Both Teams - 230 (CWU 139, LCS) SEASON LEADERS Scoring 1. Carl Aaron (1989) 2. Ron vanderSchaaf (1987)	9)	79) 761 695	1. Mel Cox (1966) 2. Ron vanderSchaaf (1987) 3. Mitch Adams (1970) 4. Carl Aaron (1989) 5. Jack Brantner (1956) 6. Mel Cox (1964) 7. Carl Aaron (1988) 8. Mel Cox (1967) 9. Chuck Hepworth (1966) 10. Rich Hanson (1972) Free Throw Attempts 1. Jack Brantner (1956)		162 160 158 157 151 141 140 137 136
Largest Loss Margin - 47 (Scattle 90, CWU 43, 1 Most Wins - 32 (1987, 1989) Most Losses - 18 (1951) Best Winning PCT 1.000, 7-0 (1908) Best Winning PCT., Modern - 939, 31-2 (1970) Most Points, Half - 79, Lewis-Clark State (3-1-79) Most Points, Both Teams - 230 (CWU 139, LCS) SEASON LEADERS Scoring 1. Carl Aaron (1989) 2. Ron vanderSchaaf (1987) 3. Mel Cox (1967)	9)	761 695 666	1. Mel Cox (1966) 2. Ron vanderSchaaf (1987) 3. Mitch Adams (1970) 4. Carl Aaron (1989) 5. Jack Brantner (1956) 6. Mel Cox (1964) 7. Carl Aaron (1988) 8. Mel Cox (1967) 9. Chuck Hepworth (1966) 10. Rich Hanson (1972) Free Throw Attempts 1. Jack Brantner (1956) 2. Mitch Adams (1970)		162 160 158 157 151 141 140 137 136 245 236 235 229
Largest Loss Margin - 47 (Scattle 90, CWU 43, 1 Most Wins - 32 (1987, 1989) Most Losses - 18 (1951) Best Winning PCT 1.000, 7-0 (1908) Best Winning PCT., Modern - 939, 31-2 (1970) Most Points, Half - 79, Lewis-Clark State (3-1-79) Most Points, Both Teams - 230 (CWU 139, LCS) SEASON LEADERS Scoring 1. Carl Aaron (1989) 2. Ron vander5chaaf (1987) 3. Mel Cox (1967) 4. Carl Aaron (1988)	9)	761 695 666 649	1. Mel Cox (1966) 2. Ron vanderSchaaf (1987) 3. Mitch Adams (1970) 4. Carl Aaron (1989) 5. Jack Brantner (1956) 6. Mel Cox (1964) 7. Carl Aaron (1988) 8. Mel Cox (1967) 9. Chuck Hepworth (1966) 10. Rich Hanson (1972) Free Throw Attempts 1. Jack Brantner (1956) 2. Mitch Adams (1970) 3. Mel Cox (1966) 4. Ron vanderSchaaf (1987) 5. Mel Cox (1964)		162 160 158 157 151 141 140 137 136
Largest Loss Margin - 47 (Scattle 90, CWU 43, 1 Most Wins - 32 (1987, 1989) Most Losses - 18 (1951) Best Winning PCT 1.000, 7-0 (1908) Best Winning PCT., Modern - 939, 31-2 (1970) Most Points, Half - 79, Lewis-Clark State (3-1-79 Most Points, Both Teams - 230 (CWU 139, LCS) SEASON LEADERS Scoring 1. Carl Aaron (1989) 2. Ron vanderSchaaf (1987) 3. Mel Cox (1967) 4 Carl Aaron (1988) 5 Mel Cox (1966)	9)	761 695 666 649 610	1. Mel Cox (1966) 2. Ron vanderSchaaf (1987) 3. Mitch Adams (1970) 4. Carl Aaron (1989) 5. Jack Brantner (1956) 6. Mel Cox (1964) 7. Carl Aaron (1988) 8. Mel Cox (1967) 9. Chuck Hepworth (1966) 10. Rich Hanson (1972) Free Throw Attempts 1. Jack Brantner (1956) 2. Mitch Adams (1970) 3. Mel Cox (1966) 4. Ron vanderSchaaf (1987) 5. Mel Cox (1964) 6. Carl Aaron (1989)		162 160 158 157 151 141 140 137 136 245 236 235 229 213 209
Largest Loss Margin - 47 (Scattle 90, CWU 43, 1 Most Wins - 32 (1987, 1989) Most Losses - 18 (1951) Best Winning PCT - 1.000, 7-0 (1908) Best Winning PCT - Modern - 939, 31-2 (1970) Most Points, Half - 79, Lewis-Clark State (3-1-79) Most Points, Both Teams - 230 (CWU 139, LCS) SEASON LEADERS Scoring 1. Carl Aaron (1989) 2. Ron vanderSchaaf (1987) 3. Mel Cox (1967) 4 Carl Aaron (1988) 5 Mel Cox (1966) 6. Rich Hanson (1973)	9)	761 695 666 649 610 590	1. Mel Cox (1966) 2. Ron vanderSchaaf (1987) 3. Mitch Adams (1970) 4. Carl Aaron (1989) 5. Jack Brantner (1956) 6. Mel Cox (1964) 7. Carl Aaron (1988) 8. Mel Cox (1967) 9. Chuck Hepworth (1966) 10. Rich Hanson (1972) Free Throw Attempts 1. Jack Brantner (1956) 2. Mitch Adams (1970) 3. Mel Cox (1966) 4. Ron vanderSchaaf (1987) 5. Mel Cox (1964) 6. Carl Aaron (1989) 7. Mel Cox (1967)		162 160 158 157 151 141 140 137 136 245 235 229 213 209 200
Largest Loss Margin - 47 (Seattle 90, CWU 43, 1 Most Wins - 32 (1987, 1989) Most Losses - 18 (1951) Best Winning PCT 1.000, 7-0 (1908) Best Winning PCT., Modern939, 31-2 (1970) Most Points, Half - 79, Lewis-Clark State (3-1-79) Most Points, Both Teams - 230 (CWU 139, LCS) SEASON LEADERS Scoring 1. Carl Aaron (1989) 2. Ron vanderSchaaf (1987) 3. Mel Cox (1966) 4. Carl Aaron (1988) 5. Mel Cox (1966) 6. Rich Hanson (1973) 7. Ron vanderSchaaf (1986)	9)	761 695 666 649 610 590 540	1. Mel Cox (1966) 2. Ron vanderSchaaf (1987) 3. Mitch Adams (1970) 4. Carl Aaron (1989) 5. Jack Brantner (1956) 6. Mel Cox (1964) 7. Carl Aaron (1988) 8. Mel Cox (1967) 9. Chuck Hepworth (1966) 10. Rich Hanson (1972) Free Throw Attempts 1. Jack Brantner (1956) 2. Mitch Adams (1970) 3. Mel Cox (1966) 4. Ron vanderSchaaf (1987) 5. Mel Cox (1964) 6. Carl Aaron (1988) 7. Mel Cox (1967) 8. Bruce Sanderson (1969)		162 160 158 157 151 141 140 137 136 245 236 235 229 213 209 200 197
Largest Loss Margin - 47 (Scattle 90, CWU 43, 1 Most Wins - 32 (1987, 1989) Most Losses - 18 (1951) Best Winning PCT 1.000, 7-0 (1908) Best Winning PCT., Modern - 939, 31-2 (1970) Most Points, Half - 79, Lewis-Clark State (3-1-79 Most Points, Both Teams - 230 (CWU 139, LCS) SEASON LEADERS Scoring 1. Carl Aaron (1989) 2. Ron vanderSchaaf (1987) 3. Mel Cox (1967) 4. Carl Aaron (1988) 5. Mel Cox (1966) 6. Rich Hanson (1973) 7. Ron vanderSchaaf (1986) 8. Carl Whitfield (1978)	9)	761 695 666 649 610 590 540 536	1. Mel Cox (1966) 2. Ron vanderSchaaf (1987) 3. Mitch Adams (1970) 4. Carl Aaron (1989) 5. Jack Brantner (1956) 6. Mel Cox (1964) 7. Carl Aaron (1988) 8. Mel Cox (1967) 9. Chuck Hepworth (1966) 10. Rich Hanson (1972) Free Throw Attempts 1. Jack Brantner (1956) 2. Mitch Adams (1970) 3. Mel Cox (1966) 4. Ron vanderSchaaf (1987) 5. Mel Cox (1964) 6. Carl Aaron (1989) 7. Mel Cox (1967) 8. Bruce Sanderson (1969) 9. Chuck Hepworth (1966)		162 160 158 157 151 141 140 137 136 245 235 229 213 209 200 197 193
Largest Loss Margin - 47 (Seattle 90, CWU 43, 1 Most Wins - 32 (1987, 1989) Most Losses - 18 (1951) Best Winning PCT 1.000, 7-0 (1908) Best Winning PCT., Modern939, 31-2 (1970) Most Points, Half - 79, Lewis-Clark State (3-1-79) Most Points, Both Teams - 230 (CWU 139, LCS) SEASON LEADERS Scoring 1. Carl Aaron (1989) 2. Ron vanderSchaaf (1987) 3. Mel Cox (1966) 4. Carl Aaron (1988) 5. Mel Cox (1966) 6. Rich Hanson (1973) 7. Ron vanderSchaaf (1986)	9)	761 695 666 649 610 590 540	1. Mel Cox (1966) 2. Ron vanderSchaaf (1987) 3. Mitch Adams (1970) 4. Carl Aaron (1989) 5. Jack Brantner (1956) 6. Mel Cox (1964) 7. Carl Aaron (1988) 8. Mel Cox (1967) 9. Chuck Hepworth (1966) 10. Rich Hanson (1972) Free Throw Attempts 1. Jack Brantner (1956) 2. Mitch Adams (1970) 3. Mel Cox (1966) 4. Ron vanderSchaaf (1987) 5. Mel Cox (1964) 6. Carl Aaron (1988) 7. Mel Cox (1967) 8. Bruce Sanderson (1969)		162 160 158 157 151 141 140 137 136 245 236 235 229 213 209 200 197
Largest Loss Margin - 47 (Scattle 90, CWU 43, 1 Most Wins - 32 (1987, 1989) Most Losses - 18 (1951) Best Winning PCT - 1.000, 7-0 (1908) Best Winning PCT - Modern - 939, 31-2 (1970) Most Points, Half - 79, Lewis-Clark State (3-1-79) Most Points, Both Teams - 230 (CWU 139, LCS) SEASON LEADERS Scoring 1. Carl Aaron (1989) 2. Ron vanderSchaaf (1987) 3. Mel Cox (1967) 4 Carl Aaron (1988) 5 Mel Cox (1966) 6. Rich Hanson (1973) 7. Ron vanderSchaaf (1986) 8. Carl Whitfield (1978) 9. Paul Adams (1970)	9)	761 695 666 649 590 540 533	1. Mel Cox (1966) 2. Ron vanderSchaaf (1987) 3. Mitch Adams (1970) 4. Carl Aaron (1989) 5. Jack Brantner (1956) 6. Mel Cox (1964) 7. Carl Aaron (1988) 8. Mel Cox (1967) 9. Chuck Hepworth (1966) 10. Rich Hanson (1972) Free Throw Attempts 1. Jack Brantner (1956) 2. Mitch Adams (1970) 3. Mel Cox (1966) 4. Ron vanderSchaaf (1987) 5. Mel Cox (1966) 6. Carl Aaron (1988) 7. Mel Cox (1967) 8. Bruce Sanderson (1969) 9. Chuck Hepworth (1966) 10. Carl Aaron (1988)		162 160 158 157 151 141 140 137 136 245 236 229 213 209 200 197 193 182
Largest Loss Margin - 47 (Scattle 90, CWU 43, 1 Most Wins - 32 (1987, 1989) Most Losses - 18 (1951) Best Winning PCT 1.000, 7-0 (1908) Best Winning PCT., Modern - 939, 31-2 (1970) Most Points, Half - 79, Lewis-Clark State (3-1-79 Most Points, Both Teams - 230 (CWU 139, LCS) SEASON LEADERS Scoring 1. Carl Aaron (1989) 2. Ron vanderSchaaf (1987) 3. Mel Cox (1967) 4. Carl Aaron (1988) 5. Mel Cox (1966) 6. Rich Hanson (1973) 7. Ron vanderSchaaf (1986) 8. Carl Whitfield (1978) 9. Paul Adams (1970) Doug Harris (1983)	9)	761 695 666 649 590 540 533	1. Mel Cox (1966) 2. Ron vanderSchaaf (1987) 3. Mitch Adams (1970) 4. Carl Aaron (1989) 5. Jack Brantner (1956) 6. Mel Cox (1964) 7. Carl Aaron (1988) 8. Mel Cox (1967) 9. Chuck Hepworth (1966) 10. Rich Hanson (1972) Free Throw Attempts 1. Jack Brantner (1956) 2. Mitch Adams (1970) 3. Mel Cox (1966) 4. Ron vanderSchaaf (1987) 5. Mel Cox (1966) 6. Carl Aaron (1988) 7. Mel Cox (1967) 8. Bruce Sanderson (1969) 9. Chuck Hepworth (1966) 10. Carl Aaron (1988) Free Throw PCT. (min		162 160 158 157 151 141 140 137 136 245 236 235 229 213 209 200 197 193 182
Largest Loss Margin - 47 (Scattle 90, CWU 43, 1 Most Wins - 32 (1987, 1989) Most Losses - 18 (1951) Best Winning PCT 1.000, 7-0 (1908) Best Winning PCT., Modern - 939, 31-2 (1970) Most Points, Half - 79, Lewis-Clark State (3-1-79 Most Points, Both Teams - 230 (CWU 139, LCS) SEASON LEADERS Scoring 1. Carl Aaron (1989) 2. Ron vanderSchaaf (1987) 3. Mel Cox (1967) 4. Carl Aaron (1988) 5. Mel Cox (1966) 6. Rich Hanson (1973) 7. Ron vanderSchaaf (1986) 8. Carl Whitfield (1978) 9. Paul Adams (1970) Doug Harris (1983) Scoring Average	9) C 91, 3-1-	761 695 666 649 610 590 536 533 533	1. Mel Cox (1966) 2. Ron vanderSchaaf (1987) 3. Mitch Adams (1970) 4. Carl Aaron (1989) 5. Jack Brantner (1956) 6. Mel Cox (1964) 7. Carl Aaron (1988) 8. Mel Cox (1967) 9. Chuck Hepworth (1966) 10. Rich Hanson (1972) Free Throw Attempts 1. Jack Brantner (1956) 2. Mitch Adams (1970) 3. Mel Cox (1966) 4. Ron vanderSchaaf (1987) 5. Mel Cox (1966) 6. Carl Aaron (1989) 7. Mel Cox (1967) 8. Bruce Sanderson (1969) 9. Chuck Hepworth (1966) 10. Carl Aaron (1988) Free Throw PCT. (mit	1.50 atter	162 160 158 157 151 141 140 137 136 245 236 235 229 200 200 197 193 182 mpts) 84.2
Largest Loss Margin - 47 (Scattle 90, CWU 43, 1 Most Wins - 32 (1987, 1989) Most Losses - 18 (1951) Best Winning PCT - 1.000, 7-0 (1908) Best Winning PCT - Modern - 939, 31-2 (1970) Most Points, Half - 79, Lewis-Clark State (3-1-79) Most Points, Both Teams - 230 (CWU 139, LCS) SEASON LEADERS Scoring 1. Carl Aaron (1989) 2. Ron vanderSchaaf (1987) 3. Mel Cox (1967) 4 Carl Aaron (1988) 5 Mel Cox (1966) 6. Rich Hanson (1973) 7. Ron vanderSchaaf (1986) 8. Carl Whitfield (1978) 9. Paul Adams (1970) Doug Harris (1983) Scoring Average 1. Mel Cox (1965)	9) C 91, 3-1-	761 695 666 649 590 540 536 533 533	1. Mel Cox (1966) 2. Ron vanderSchaaf (1987) 3. Mitch Adams (1970) 4. Carl Aaron (1989) 5. Jack Brantner (1956) 6. Mel Cox (1964) 7. Carl Aaron (1988) 8. Mel Cox (1967) 9. Chuck Hepworth (1966) 10. Rich Hanson (1972) Free Throw Attempts 1. Jack Brantner (1956) 4. Ron vanderSchaaf (1987) 5. Mel Cox (1964) 6. Carl Aaron (1989) 7. Mel Cox (1967) 8. Bruce Sanderson (1969) 9. Chuck Hepworth (1966) 10. Carl Aaron (1988) Free Throw PCT. (min 1. Ed Smith (1965) 2. Ed Smith (1966)	80-95 85-101	162 160 158 157 151 141 140 137 136 245 235 229 213 209 200 197 193 182 mpts) 84.2 84.2
Largest Loss Margin - 47 (Scattle 90, CWU 43, 1 Most Wins - 32 (1987, 1989) Most Losses - 18 (1951) Best Winning PCT 1.000, 7-0 (1908) Best Winning PCT., Modern - 939, 31-2 (1970) Most Points, Half - 79, Lewis-Clark State (3-1-79 Most Points, Both Teams - 230 (CWU 139, LCS) SEASON LEADERS Scoring 1. Carl Aaron (1989) 2. Ron vanderSchaaf (1987) 3. Mel Cox (1967) 4. Carl Aaron (1988) 5. Mel Cox (1966) 6. Rich Hanson (1973) 7. Ron vanderSchaaf (1986) 8. Carl Whitfield (1978) 9. Paul Adarms (1970) Doug Harris (1983) Scoring Average 1. Mel Cox (1965) 2. Carl Aaron (1988)	9) C 91, 3-1-	761 695 666 649 610 536 533 533	1. Mel Cox (1966) 2. Ron vanderSchaaf (1987) 3. Mitch Adams (1970) 4. Carl Aaron (1989) 5. Jack Brantner (1956) 6. Mel Cox (1964) 7. Carl Aaron (1988) 8. Mel Cox (1967) 9. Chuck Hepworth (1966) 10. Rich Hanson (1972) Free Throw Attempts 1. Jack Brantner (1956) 2. Mitch Adams (1970) 3. Mel Cox (1966) 4. Ron vanderSchaaf (1987) 5. Mel Cox (1966) 6. Carl Aaron (1988) 7. Mel Cox (1967) 8. Bruce Sanderson (1969) 9. Chuck Hepworth (1966) 10. Carl Aaron (1988) Free Throw PCT. (min 1. Ed Smith (1965) 2. Ed Smith (1966)	80-95 85-101 90-107	162 160 158 157 151 141 140 137 136 245 235 229 213 209 200 197 193 182 mpts) 84.2 84.2 84.2
Largest Loss Margin - 47 (Scattle 90, CWU 43, 1 Most Wins - 32 (1987, 1989) Most Losses - 18 (1951) Best Winning PCT 1.000, 7-0 (1908) Best Winning PCT., Modern - 939, 31-2 (1970) Most Points, Half - 79, Lewis-Clark State (3-1-79 Most Points, Both Teams - 230 (CWU 139, LCS) SEASON LEADERS Scoring 1. Carl Aaron (1989) 2. Ron vanderSchaaf (1987) 3. Mel Cox (1967) 4. Carl Aaron (1988) 5. Mel Cox (1966) 6. Rich Hanson (1973) 7. Ron vanderSchaaf (1986) 8. Carl Whitfield (1978) 9. Paul Adams (1970) Doug Harris (1983) Scoring Average 1. Mel Cox (1965) 2. Carl Aaron (1988) 3. Mel Cox (1988)	9) C 91, 3-1- 419 649 666	761 695 666 649 610 530 533 533	1. Mel Cox (1966) 2. Ron vanderSchaaf (1987) 3. Mitch Adams (1970) 4. Carl Aaron (1989) 5. Jack Brantner (1956) 6. Mel Cox (1964) 7. Carl Aaron (1988) 8. Mel Cox (1967) 9. Chuck Hepworth (1966) 10. Rich Hanson (1972) Free Throw Attempts 1. Jack Brantner (1956) 2. Mitch Adams (1970) 3. Mel Cox (1966) 4. Ron vanderSchaaf (1987) 5. Mel Cox (1966) 6. Carl Aaron (1989) 7. Mel Cox (1967) 8. Bruce Sanderson (1969) 9. Chuck Hepworth (1966) 10. Carl Aaron (1988) Free Throw PCT. (min 1. Ed Smith (1965) 2. Ed Smith (1965) 2. Ed Smith (1966) 3. Tim Sandberg (1974) 4. Ned Delmore (1974)	80-95 85-101 90-107 45-54	162 160 158 157 151 141 140 137 136 245 236 235 229 200 200 197 193 182 mpts) 84.2 84.2 84.1 83.3
Largest Loss Margin - 47 (Scattle 90, CWU 43, 1 Most Wins - 32 (1987, 1989) Most Losses - 18 (1951) Best Winning PCT 1.000, 7-0 (1908) Best Winning PCT., Modern - 939, 31-2 (1970) Most Points, Half - 79, Lewis-Clark State (3-1-79 Most Points, Both Teams - 230 (CWU 139, LCS) SEASON LEADERS Scoring 1. Carl Aaron (1989) 2. Ron vanderSchaaf (1987) 3. Mel Cox (1967) 4 Carl Aaron (1988) 5 Mel Cox (1966) 6. Rich Hanson (1973) 7. Ron vanderSchaaf (1986) 8. Carl Whitfield (1978) 9. Paul Adams (1970) Doug Harris (1983) Scoring Average 1. Mel Cox (1965) 2. Carl Aaron (1988) 3. Mel Cox (1966)	9) C 91, 3-1- 419 649 666 610	761 695 666 649 610 590 536 533 533 22.1 21.6 21.5 21.0	1. Mel Cox (1966) 2. Ron vanderSchaaf (1987) 3. Mitch Adams (1970) 4. Carl Aaron (1989) 5. Jack Brantner (1956) 6. Mel Cox (1964) 7. Carl Aaron (1988) 8. Mel Cox (1967) 9. Chuck Hepworth (1966) 10. Rich Hanson (1972) Free Throw Attempts 1. Jack Brantner (1956) 2. Mitch Adams (1970) 3. Mel Cox (1966) 4. Ron vanderSchaaf (1987) 5. Mel Cox (1964) 6. Carl Aaron (1989) 7. Mel Cox (1967) 8. Bruce Sanderson (1969) 9. Chuck Hepworth (1966) 10. Carl Aaron (1988) Free Throw PCT. (min 1. Ed Smith (1965) 2. Ed Smith (1966) 3. Tim Sandberg (1974) 4. Ned Delmore (1974) Harold Riggan (1963)	80-95 85-101 90-107 45-54 60-72	162 160 158 157 151 141 140 137 136 245 235 229 213 209 200 197 193 182 mpts) 84.2 84.2 84.1 83.3 83.3
Largest Loss Margin - 47 (Scattle 90, CWU 43, 1 Most Wins - 32 (1987, 1989) Most Losses - 18 (1951) Best Winning PCT 1,000, 7-0 (1908) Best Winning PCT., Modern - 939, 31-2 (1970) Most Points, Half - 79, Lewis-Clark State (3-1-79) Most Points, Both Teams - 230 (CWU 139, LCS) SEASON LEADERS Scoring 1. Carl Aaron (1989) 2. Ron vanderSchaaf (1987) 3. Mel Cox (1967) 4 Carl Aaron (1988) 5 Mel Cox (1966) 6. Rich Hanson (1973) 7. Ron vanderSchaaf (1986) 8. Carl Whitfield (1978) 9. Paul Adams (1970) Doug Harris (1983) Scoring Average 1. Mel Cox (1965) 2. Carl Aaron (1988) 3. Mel Cox (1966) 5. Rich Hanson (1973)	9) C 91, 3-1- 419 649 666	761 695 666 649 610 530 533 533	1. Mel Cox (1966) 2. Ron vanderSchaaf (1987) 3. Mitch Adams (1970) 4. Carl Aaron (1989) 5. Jack Brantner (1956) 6. Mel Cox (1964) 7. Carl Aaron (1988) 8. Mel Cox (1967) 9. Chuck Hepworth (1966) 10. Rich Hanson (1972) Free Throw Attempts 1. Jack Brantner (1956) 2. Mitch Adams (1970) 3. Mel Cox (1966) 4. Ron vanderSchaaf (1987) 5. Mel Cox (1966) 6. Carl Aaron (1988) 7. Mel Cox (1967) 8. Bruce Sanderson (1969) 9. Chuck Hepworth (1966) 10. Carl Aaron (1988) Free Throw PCT. (min 1. Ed Smith (1965) 2. Ed Smith (1966) 3. Tim Sandberg (1974) 4. Ned Delmore (1974) Harold Riggan (1963) 6. Dean Nicholson (1950)	80-95 85-101 90-107 45-54 60-72 93-112	162 160 158 157 151 141 140 137 136 245 235 229 213 200 197 193 182 mpts) 84.2 84.2 84.1 83.3 83.3 83.3
Largest Loss Margin - 47 (Seattle 90, CWU 43, 1 Most Wins - 32 (1987, 1989) Most Losses - 18 (1951) Best Winning PCT 1.000, 7-0 (1908) Best Winning PCT., Modern - 939, 31-2 (1970) Most Points, Half - 79, Lewis-Clark State (3-1-79 Most Points, Both Teams - 230 (CWU 139, LCS) SEASON LEADERS Scoring 1. Carl Aaron (1989) 2. Ron vanderSchaaf (1987) 3. Mel Cox (1967) 4. Carl Aaron (1988) 5 Mel Cox (1966) 6. Rich Hanson (1973) 7. Ron vanderSchaaf (1986) 8. Carl Whitfield (1978) 9. Paul Adams (1970) Doug Harris (1983) Scoring Average 1. Mel Cox (1965) 2. Carl Aaron (1988) 3. Mel Cox (1966) 6. Rich Hanson (1973) 6. Mel Cox (1966) 6. Rich Hanson (1973) 6. Mel Cox (1966)	9) C 91, 3-1- 419 649 666 610 590	761 695 666 649 610 536 533 533 22.1 21.6 21.5 20.3	1. Mel Cox (1966) 2. Ron vanderSchaaf (1987) 3. Mitch Adams (1970) 4. Carl Aaron (1989) 5. Jack Brantner (1956) 6. Mel Cox (1964) 7. Carl Aaron (1988) 8. Mel Cox (1967) 9. Chuck Hepworth (1966) 10. Rich Hanson (1972) Free Throw Attempts 1. Jack Brantner (1956) 2. Mitch Adams (1970) 3. Mel Cox (1966) 4. Ron vanderSchaaf (1987) 5. Mel Cox (1966) 6. Carl Aaron (1989) 7. Mel Cox (1967) 8. Bruce Sanderson (1969) 9. Chuck Hepworth (1966) 10. Carl Aaron (1988) Free Throw PCT. (min 1. Ed Smith (1965) 2. Ed Smith (1966) 3. Tim Sandberg (1974) 4. Ned Delmore (1974) Harold Riggan (1963) 6. Dean Nicholson (1950) 7. Demis Johnson (1980)	80-95 85-101 90-107 45-54 60-72 93-112 100-121	162 160 158 157 151 141 140 137 136 245 236 235 229 200 200 197 193 182 mpts) 84.2 84.2 84.1 83.3 83.3 83.3 83.3 83.0 82.6
Largest Loss Margin - 47 (Scattle 90, CWU 43, 1 Most Wins - 32 (1987, 1989) Most Losses - 18 (1951) Best Winning PCT - 1.000, 7-0 (1908) Best Winning PCT - Modern - 939, 31-2 (1970) Most Points, Half - 79, Lewis-Clark State (3-1-79) Most Points, Both Teams - 230 (CWU 139, LCS) SEASON LEADERS Scoring 1. Carl Aaron (1989) 2. Ron vanderSchaaf (1987) 3. Mel Cox (1967) 4 Carl Aaron (1988) 5 Mel Cox (1966) 6. Rich Hanson (1973) 7. Ron vanderSchaaf (1986) 8. Carl Whitfield (1978) 9. Paul Adams (1970) Doug Harris (1983) Scoring Average 1. Mel Cox (1965) 2. Carl Aaron (1988) 3. Mel Cox (1966) 5. Rich Hanson (1973) 4. Mel Cox (1966) 5. Rich Hanson (1973) 6. Mel Cox (1966) 7. Carl Aaron (1989)	419 649 666 610 425	761 695 666 649 610 530 533 533 22.1 21.6 21.5 21.0 20.3 20.2	1. Mel Cox (1966) 2. Ron vanderSchaaf (1987) 3. Mitch Adams (1970) 4. Carl Aaron (1989) 5. Jack Brantner (1956) 6. Mel Cox (1964) 7. Carl Aaron (1988) 8. Mel Cox (1967) 9. Chuck Hepworth (1966) 10. Rich Hanson (1972) Free Throw Attempts 1. Jack Brantner (1956) 2. Mitch Adams (1970) 3. Mel Cox (1964) 4. Ron vanderSchaaf (1987) 5. Mel Cox (1964) 6. Carl Aaron (1989) 7. Mel Cox (1964) 6. Carl Aaron (1989) 7. Mel Cox (1966) 10. Carl Aaron (1988) Free Throw PCT. (min 1. Ed Smith (1965) 2. Ed Smith (1966) 3. Tim Sandberg (1974) 4. Ned Delmore (1974) Harold Riggan (1963) 6. Dean Nicholson (1980) 8. Ned Delmore (1975)	80-95 85-101 90-107 45-54 60-72 93-112 100-121 64-78	162 160 158 157 151 141 140 137 136 245 236 235 229 213 209 200 197 193 182 mpts) 84.2 84.2 84.1 83.3 83.0 82.6 82.1
Largest Loss Margin - 47 (Scattle 90, CWU 43, 1 Most Wins - 32 (1987, 1989) Most Losses - 18 (1951) Best Winning PCT 1,000, 7-0 (1908) Best Winning PCT 1,000, 7-0 (1908) Best Winning PCT., Modern - 939, 31-2 (1970) Most Points, Half - 79, Lewis-Clark State (3-1-79) Most Points, Both Teams - 230 (CWU 139, LCS) SEASON LEADERS Scoring 1. Carl Aaron (1989) 2. Ron vanderSchaaf (1987) 3. Mel Cox (1967) 4 Carl Aaron (1988) 5 Mel Cox (1966) 6. Rich Hanson (1973) 7. Ron vanderSchaaf (1986) 8. Carl Whitfield (1978) Scoring Average 1. Mel Cox (1965) 2. Carl Aaron (1988) 3. Mel Cox (1967) 4. Mel Cox (1966) 5. Rich Hanson (1973) 6. Mel Cox (1966) 5. Rich Hanson (1973) 6. Mel Cox (1964) 7. Carl Aaron (1989) 8. Carl Whitfield (1978)	419 649 666 6610 590 425 761	761 695 666 649 610 590 533 533 533 22.1 21.6 20.2 20.3 20.0	1. Mel Cox (1966) 2. Ron vanderSchaaf (1987) 3. Mitch Adams (1970) 4. Carl Aaron (1989) 5. Jack Brantner (1956) 6. Mel Cox (1964) 7. Carl Aaron (1988) 8. Mel Cox (1967) 9. Chuck Hepworth (1966) 10. Rich Hanson (1972) Free Throw Attempts 1. Jack Brantner (1956) 2. Mitch Adams (1970) 3. Mel Cox (1966) 4. Ron vanderSchaaf (1987) 5. Mel Cox (1966) 6. Carl Aaron (1988) 7. Mel Cox (1967) 8. Bruce Sanderson (1969) 9. Chuck Hepworth (1966) 10. Carl Aaron (1988) Free Throw PCT. (min 1. Ed Smith (1965) 2. Ed Smith (1965) 3. Tim Sandberg (1974) 4. Ned Delmore (1974) 4. Ned Delmore (1974) 4. Hard Riggan (1963) 6. Dean Nicholson (1980) 8. Ned Delmore (1975) 9. Eli Carter (1981)	80-95 85-101 90-107 45-54 60-72 93-112 100-121 64-78 41-50	162 160 158 157 151 140 137 136 245 235 229 213 209 200 197 193 182 mpts) 84.2 84.1 83.3 83.0 82.6 82.1 82.0
Largest Loss Margin - 47 (Scattle 90, CWU 43, 1 Most Wins - 32 (1987, 1989) Most Losses - 18 (1951) Best Winning PCT 1.000, 7-0 (1908) Best Winning PCT., Modern - 939, 31-2 (1970) Most Points, Half - 79, Lewis-Clark State (3-1-79 Most Points, Both Teams - 230 (CWU 139, LCS) SEASON LEADERS Scoring 1. Carl Aaron (1989) 2. Ron vanderSchaaf (1987) 3. Mel Cox (1967) 4. Carl Aaron (1988) 5. Mel Cox (1966) 6. Rich Hanson (1973) 7. Ron vanderSchaaf (1986) 8. Carl Whitfield (1978) 9. Paul Adams (1970) Doug Harris (1983) Scoring Average 1. Mel Cox (1965) 2. Carl Aaron (1988) 3. Mel Cox (1967) 4. Mel Cox (1967) 4. Mel Cox (1967) 4. Mel Cox (1966) 5. Rich Hanson (1973) 6. Mel Cox (1964) 7. Carl Aaron (1989) 8. Carl Whitfield (1978) 9. Bill Chatman (1972)	419 649 666 610 590 425 761 536	761 695 666 649 610 530 533 533 22.1 21.6 21.5 20.2 20.3 20.2	1. Mel Cox (1966) 2. Ron vanderSchaaf (1987) 3. Mitch Adams (1970) 4. Carl Aaron (1989) 5. Jack Brantner (1956) 6. Mel Cox (1964) 7. Carl Aaron (1988) 8. Mel Cox (1967) 9. Chuck Hepworth (1966) 10. Rich Hanson (1972) Free Throw Attempts 1. Jack Brantner (1956) 2. Mitch Adams (1970) 3. Mel Cox (1964) 4. Ron vanderSchaaf (1987) 5. Mel Cox (1964) 6. Carl Aaron (1989) 7. Mel Cox (1964) 6. Carl Aaron (1989) 7. Mel Cox (1966) 10. Carl Aaron (1988) Free Throw PCT. (min 1. Ed Smith (1965) 2. Ed Smith (1966) 3. Tim Sandberg (1974) 4. Ned Delmore (1974) Harold Riggan (1963) 6. Dean Nicholson (1980) 8. Ned Delmore (1975)	80-95 85-101 90-107 45-54 60-72 93-112 100-121 64-78	162 160 158 157 151 141 140 137 136 245 236 235 229 213 209 200 197 193 182 mpts) 84.2 84.2 84.1 83.3 83.0 82.6 82.1

Rebounds			3. Carl Aaron (1989)		1114
1. Dave Biwer (1989)		359	4. Joe Harris (1986)		1055
2. Mitch Adams (1970)		323	5. Ron vanderSchaaf (1987)		1053
3. Bill Coordes (1957)		322			
4. Ron vanderSchaaf (1987)		320			
5. Bruce Sanderson (1969)		302	Career Leaders		
6. Paul Adams (1970)		294	Career Leaders		
7. Mel Cox (1966)		292			
8. Rich Hanson (1971)		275	Scoring		
9. Mel Cox (1967)		273	1. Mel Cox (1964-67)		2120
10. Dave Oliver (1976)		272	2. Ron vanderSchaaf (1984-87)		1693
		2.2	3. Rich Hanson (1971-73)		1506
Rebound Average			4. Carl Aaron (1988-89)		1410
		414.141	5. Dave Allen (1967-70)		1393
1. Bill Coordes (1959)	251	14.8	6. Dean Nicholson (1947-50)		1377
2. Bill Coordes (1957)	322	14.6	7. Les Wyatt (1974-77)		1368
3. Mel Cox (1964)	266	12.7	8. Bill Coordes (1956-59)		1320
4. Ron Olney (1963)	255	10.6	9. Jim Clifton (1962-65)		1160
5. Bill Coordes (1958)	232	10.5	10. Rodnie Taylor (1985-87)		1158
6. Mel Cox (1966)	292	10.1	11. Steve Page (1974-75, 79)		1009
7. Bruce Sanderson (1969)	302	10.1	12. Mitch Adams (1969-71)		1007
8. Rich Hanson (1972)	260	10.0	13. Fred Peterson (1947-50)		1006
Joe Kominski (1957)	180	10.0	14. Dave Oliver (1976-77)	•	976
10. Norm Erken (1960)	235	9.8	15. Eric Schooler (1969-72)		971
			16. Ken Bunton (1983-84)		911
Assists			17. Paul Adams (1969-70)		906
1. Joe Harris (1987)		242	18. Chuck Long (1947-50)		895
2. Reese Radliff (1984)		166	19. Ed Rogel (1967-69)		879
3. Joe Harris (1986)		162	20. Joe Harris (1986-87)		856
4. Reese Radliff (1983)		152	20. 300 112112 (1700 07)		050
5. Joe Callero (1986)		147			
6. Bryan Gerig (1988)		141	Scoring Average (min	. 40 gam	es)
7. Sam Miller (1979)		140	1. Mel Cox (1964-67)	2120	21.2
8. Dave Olzendam (1977)		139	2. Carl Aaron (1988-89)	1410	20.7
9. Jon Jordon (1985)		138	3. Rich Hanson (1971-73)	1506	17.1
10. Sam Miller (1980)		122	4. Joe Holmes (1979-80)	693	15.8
10. 5411 114101 (1700)		122	5. Dave Oliver (1976-77)	976	15.7
Charle			6. Bill Coordes (1956-59)	1320	15.5
Steals			7. Ken Bunton (1983-84)	911	15.4
1. Joe Orange (1980)		102	8. Jack Brantner (1955-56)	644	15.0
2. Danny Pike (1984)		70	9. Bill Chatman (1971-72)	813	14.8
Joe Callero (1986)		70	10. Dave Benedict (1967-68)	820	14.6
4. David Williams (1982)		66	10. Dave Belledal (1907-00)	620	14.0
5. Ken Bunton (1984)		61	E: 11 G 1		
6. Dave Biwer (1989)		60	Field Goals		
7. Mike Barney (1981)		59	1. Mel Cox (1964-67)		769
Keith Bragg (1985)		59	Ron vanderSchaaf (1984-87)		657
9. Joe Harris (1987)		58	Dave Allen (1967-70)		592
Reese Radliff (1984)		58	4. Rich Hanson (1971-73)		558
Jim Toole (1989)		58	5. Les Wyatt (1974-77)		556
			6. Carl Aaron (1988-89)		555
Turnovers			7. Rodnie Taylor (1985-87)		495
1. David Williams (1982)		110	8. Bill Coordes (1956-59)		481
		112	9. Jim Clifton (1962-65)	•	458
2. Darrell Tanner (1985) 3. Al Roberts (1977)		98	10. Steve Page (1974-75, 79)		424
		95			
Rodnie Taylor (1986)		95	Field Goal Attempts		
5. Joe Harris (1987)		94	1. Mel Cox (1964-67)		1401
6. Carl Aaron (1989)		93	2. Dave Allen (1967-70)		1401
7. Dave Olzendam (1977)		90			1279
8. Bill Chatman (1972)		86	 Ron VanderSchaaf (1984-87) Jim Clifton (1962-65) 		1203
Rodnie Taylor (1987)		86			1189
10. Joe Harris (1986)		82	5. Carl Aaron (1988-89)		1134
			6. Bill Coordes (1956-59)		1126
Blocked Shots			7. Rich Hanson (1971-73)		1109
1. Van Beard (1989)		113	8. Les Wyatt (1974-77)		1108
2. Ron vanderSchaaf (1987)		44	9. Paul Adams (1969-70)		963
3. Dave Biwer (1989)		39	10. Rodnie Taylor (1985-87)		949
4. Rodnie Taylor (1986)		38			
5. John Harper (1982)		37	Field Goal PCT.(min.	300 atter	mpts)
Dale Daniels (1982)		37	1. Ray Orange (1979-80)	343-569	60.3
_ == == == (1702)		37	2. Dennis Johnson (1979-80)	319-534	59.7
			3. Dave Benedict (1967-68)	299-517	57.8
Minutes Played			4. Mel Cox (1964-67)	769-1401	54.9
1 Joe Harris (1987)		1228	5. Ron vanderSchaaf (1984-87)	657-1203	54.6
2. Dave Biwer (1989)		1151	6. Joe LaDuca (1969-70)	165-310	53.2
		1131		103-310	33.2

20 REBOUND GAMES

NO.	DATE	PLAYER	OPPONENT
21	Dec. 2, 1956	Bill Coordes	Puget Sound
22	Jan. 3, 1957	Bill Coordes	Whitworth
21	Feb. 1, 1957	Bill Coordes	Whitworth
23	Feb. 2, 1957	Bill Coordes	Eastern Washington
20	Jan. 6, 1959	Wally Loe	St. Martin's
20	Jan. 16, 1959	Bill Coordes	Whitworth
20	Jan. 30, 1959	Bill Coordes	Puget Sound
22	Jan. 31, 1959	Bill Coordes	Western Washington
21	Feb. 6, 1959	Bill Coordes	Eastern Washington
20	Feb. 7, 1959	Bill Coordes	Whitworth
21	Feb. 13, 1959	Bill Coordes	Western Washington
20	Dec. 9, 1961	Ray Kinnaman	Portland State
20	Jan. 20, 1962	Harold Riggan	Eastern Washington
26	Feb. 21, 1963	Ron Olney	Eastern Washington
20	Jan. 2, 1964	Mel Cox	Humboldt State
24	Jan. 25, 1964	Mel Cox	Pacific Lutheran
20	Dec. 26, 1965	Chuck Hepworth	Sacramento State

CWU BASKETBALL COACHES

		Confere	ence		Over	all	
	W	L	PCT	W	L	PCT	Years
Edwin Saunders (1904-05, 08-09)				19	8	.704	4
A. K. Smith (1906)				1	1	.500	1
Frank T. Wilson (1907)				2	2	.500	1
J.B. Potter (1910-11)				17	6	.739	2
James Dallas (1912-13)				11	13	.458	2
L.D. Sparks (1914-17)				12	19	.387	4
B.A. Leonard (1922-25)	1	7	.125	18	41	.305	4
Harold Quigley (1926)	0	4	.000	6	13	.316	1
Roy Sandburg (1927-29)	8	4	.667	38	30	.559	3
Leo Nicholson (1930-64)	208	147	.586	505	281	.642	33
Dean Nicholson (1965-)	152	35	.813	578	214	.728	25

NAIA DISTRICT 1 COACHES OF THE YEAR

	Gene Lundgaard, Pacific Lutheran		Ed Anderson, Pacific Lutheran
1965	Dean Nicholson, Central Washington	1979	Len Stevens, St. Martin's
1966	Chuck Randall, Western Washington	1980	Dean Nicholson, Central Washington
1967	Dean Nicholson, Central Washington	1981	Jim Mastin, Whitman
1968	Dick Kamm, Whitworth	100,000	Len Stevens, St. Martin's
1969		1982	Dean Nicholson, Central Washington
1970	Dean Nicholson, Central Washington	1983	Joe Meagher, St. Martin's
1971	Chuck Randall, Western Washington	1984	Bruce Haroldson, Pacific Lutheran
1972	Chuck Randall, Western Washington	1985	Len Nardone, Seattle
1973	Al Svenningson, Alaska - Fairbanks	1986	Jim Mastin, Whitman
1974	Dick Kaufman, St. Martin's	1987	Clair Markey, Alaska Southeast
1975	Dean Nicholson, Central Washington	1988	Brad Jackson, Western Washington
1976	Cal Riemcke, Whitworth	1989	Brad Jackson, Western Washington
1977	Dick Kaufman, St. Martin's	1500	

Year-by-Year Dean Nicholson Era

196	4-65 (20-6,	9-1)		61	Western Washington*	57	70	Simon Fraser	53
	eattle Pacific	/	70	77	Whitworth*	55 69	53	Western Washington*	43
48	Whitworth		54	79	Whitworth*	78	59	Western Washington*	51
88	Whitman		72	105	Seattle Pacific Eastern Washington*	61	58	Seattle Pacific	56
77	Willamette		65	91 99	Eastern Washington*	70	79 70	Eastern Washington* Eastern Washington*	74 75
82	Willamette		83	83	St. Martin's	64	76	Portland State	74
98	Whitman		73	68	Puget Sound	42	98	Whitworth*	65
90	Pacific		63	85	Seattle Pacific	66	67	Whitworth*	64
90	Sacramento State		79	70	Whitworth*	78	48	Western Washington*	59
112	Pasadena		86	85	Alaska-Fairbanks	75	53	Western Washington*	54
74	Seattle Pacific		95 64	84	Alaska-Fairbanks	56	86	Seattle Pacific	82
71 62	Pacific Lutheran* Western Washington*		60	81	Western Washington*	68	92	Portland State	79
92	Puget Sound*		68	106	Eastern Washington*	55	68	Simon Fraser**	53
98	St. Martin's		89	83	Puget Sound	76	62	Simon Fraser**	55
96	St. Martin's		67	93	Pacific Lutheran**	72	92	New Haven+	82
69	Seattle Pacific		63	83	Pacific Lutheran**	74	96	Howard Payne+	74
68	Whitworth*		65	72	Trenton State+	60	68	Henderson State+	64
84	Eastern Washington*		77	78	Guilford College+	67	87	Maryland State+	93
88	Puget Sound*		82	60	Eastern New Mexico+	58	96	Elizabeth City+	82
101	Western Washington*		75	68	Oklahoma Baptist+	78			
88	Eastern Washington*		71	106	Morris Harvey, W. Va	.+ 92	19	69-70 (31-2,	12-0)
70	Whitworth*		72				77	St. Martin's	75
85	Pacific Lutheran*		72	10	67-68 (22-8,	10-2)	85	Linfield	82
90	St. Martin's**		75	68	Pacific Lutheran	63	91	Linfield	78
67	St. Martin's**		60	97	Pacific Lutheran	73	93	Pacific Lutheran	65
61	Eastern Montana+		63	76	St. Martin's	63	62	Sacramento State	47
				68	Portland State	73	70	Chico State	65
196	65-66 (21-8,	9 - 3)		75	Whittier	68	57	Whittier	59
81	Alaska Methodist	,	45	81	Willamette	58	70	Portland State	69
71	Whitworth		73	87	Sacramento State	89	81	Eastern Washington*	68
88	Portland State		77	103	Eastern Washington*	65	82	Eastern Washington*	65
70	Pacific Lutheran		91	99	Eastern Washington*	58	90	Pacific Lutheran	67
75	St. Martin's		74	91	Whitworth*	74	82	Whitworth*	74
77	Sacramento State		74	72	Whitworth*	69	72	Whitworth*	68
82	Lewis & Clark		70	68	Seattle Pacific	77	78	St. Martin's	67
91	Chico State		75	97	Alaska-Fairbanks	59	79	Simon Fraser	74 68
76	Eastern Washington*		66	90	Alaska-Fairbanks	51	72 78	Seattle Pacific	63
103	Eastern Washington*		58	61	Western Washington*	71	75	Western Washington* Western Washington*	66
68	Portland		66	56	Western Washington*	48	63	Eastern Washington*	60
82	Whitworth*		71	99	St. Martin's	87	68	Eastern Washington*	53
63	Whitworth*		66	92	Eastern Washington*	59	63	Seattle Pacific	55
58	St. Martin's		50	68	Eastern Washington*	45	82	Whitworth*	63
85 66	Western Washington*		61 76	63 84	Whitworth*	68 73	93	Whitworth*	71
90	Western Washington* Puget Sound*		77	80		64	71	Western Washington*	58
85	Puget Sound*		75	67	Western Washington* Western Washington*	62	54	Western Washington*	49
89	Scattle Pacific		101	84	Seattle Pacific	94	80	Portland State	67
85	Eastern Washington*		72	68	Portland State	80	70	Pacific Lutheran**	69
81	Portland State		72	77	St. Martin's**	70	54	Pacific Lutheran**	51
79	Whitworth*		61	82	St. Martin's**	77	77	St. Benedict's+	65
82	Puget Sound*		49	95	Albuquerque, N.M.+	72	66	Wartburg+	58
88	Seattle Pacific		96	85	Alcom A&M+	70	72	Jackson State+	70
52	Western Washington*		72	47	Central State, Ohio+	66	54	Eastern New Mexico+	53
90	Pacific Lutheran**		72		•		71	Kentucky State+	79
64	Western Washington*	•	53	10	68-69 (24-9,	8-4)			
74	Western Washington*	•	63	96	Pacific Lutheran	64	19	70-71 (24-9,	11-3)
65	Grambling+		70	62	St. Martin's	65	94	Portland State	93
				66	Pacific Lutheran	67	69	Pacific Lutheran	62
19	66-67 (27-4,	8-1)		99	Linfield	76	72	Simon Fraser	73
83	Chico State		56	81	Linfield	88	66	San Francisco State	61
89	Pacific Lutheran		83	77	Sacramento State	66	82	St. Martin's	75
74	Pacific Lutheran		65	63	Whittier	69	98	Pacific Lutheran	93
85	St. Martin's		80	57	Macalaster	54	69	Claremont-Mudd	68
108	Humboldt State		81	81	Eastern Washington*	49	93	Pasadena	77
70	Chico State		66	73	Eastern Washington*	91	68	Eastern Michigan	102
74	Southwest Missouri (c	ot)	75	91	Whitworth*	59	74	Simon Fraser	49
74	Portland State		79	89	Whitworth*	48	72	Simon Fraser (ot)	68
78	Western Washington*		51	87	St. Martin's	78	92	Oregon Tech*	59

1.00		50	-	6 T D :6	72		Marie d	
109	Southern Oregon*		52	Seattle Pacific	73	55	Whitworth	45
91	Portland State	99	70	Western Oregon*	64	72	Eastern Washington	67
85	Western Oregon*	72	52	Portland State	71	73	Eastern Oregon*	64
78	Western Washington*	69	65	Alaska-Fairbanks**	67	77	Western Oregon*	76
69	Gonzaga	74	73	Alaska-Fairbanks**	59	72	Western Washington*	51
55	Whitworth*	61	60	Alaska-Fairbanks**	65	74	Puget Sound	62
59	Eastern Washington*	61	w	PHISE I AN OWNER	0.5	59		66
							Oregon Tech*	
63	Eastern Oregon*	65	19	73-74 (17-10,	8-4)	81	Southern Oregon*	67
88	Eastern Washington*	68	109	St. Martin's	95	71	Seattle Pacific	75
75	Whitworth*	62	77	Whitman	70	67	Eastern Washington(3ot)	* 84
78	St. Martin's	67			57	80	St. Martin's	75
100	Oregon Tech*	56	56	Macalaster		36	Simon Fraser	32
93	Southern Oregon*	61	67	Alaska-Fairbanks	74			
67	Western Washington*	65	80	Laverne	76	104	Eastern Oregon*	86
			88	Western Oregon*	80	72	Eastern Washington*	74
89	Eastern Oregon*	53	50	Simon Fraser	75	100	Western Oregon*	72
60	Western Oregon*	39	53	Western Washington*	61	94	Western Washington*	81
61	Pacific Lutheran**	70	80	Eastern Washington*	76	83	Oregon Tech*	69
81	Pacific Lutheran**	71				82	Southern Oregon*	67
62	Pacific Lutheran**	59	93	Eastern Oregon*	71			71
98	Nebraska (Doane)+	73	57	Seattle Pacific	58	84	Seattle Pacific	
59		73	60	Oregon Tech*	68	74	Eastern Washington**	82
39	Kentucky State+	13	70	Southern Oregon*	81	74	Eastern Washington**	66
			91	Whitman	80	52	Eastern Washington**	49
19	71-72 (17-9,	9-3)	82	Western Washington*	66	75	Briar Cliff+	72
105	Carroll, Mont.	84	93		70	72	Marymount+	83
				Simon Fraser		12	Wany mount.	02
83	St. Martin's	72	67	Eastern Washington*	89			
90	Gonzaga	100	85	Eastern Oregon*	82	197	76-77 (24-8, 1	1-1)
67	Pacific Lutheran	73	67	Oregon Tech*	65	65	Whitworth	61
66	Nebraska (Omaha)	62	90	Southern Oregon*	77	74	Pacific Lutheran	60
75	San Fernando	66	102	St. Martin's	95	64		71
53	Whittier	65	66	Western Oregon*	63		Puget Sound	
85						67	St. Martin's	71
	Western Oregon*	65	103	Seattle Pacific	78	91	Simon Fraser	71
83	Portland State	99	108	St. Martin's**	85	73	Pacific Lutheran	64
73	Western Washington*	87	71	St. Martin's**	86	59	Puget Sound	63
66	Seattle Pacific	74	75	St. Martin's**	60	51	Grambling	62
72	Pacific Lutheran	62	55	Alcom A&M+	93	81	Los Angeles State (f)	92
100	Eastern Oregon*	63	-	. 200211 . 20011				
91	Eastern Washington*	77				68	Western Washington*	65
			19	74-75 (23-6,	10-2)	94	Western Oregon*	62
90	Southern Oregon*	67	72	St. Martin's	68	90	St. Martin's	71
82	Oregon Tech*	81	92	Pacific Lutheran	64	77	Southern Oregon*	60
71	Western Washington*	76	82	Whitworth	60	68	Oregon Tech*	57
96	St. Martin's	88				73	Seattle Pacific	70
75	Seattle Pacific	73	80	Simon Fraser	64	50		48
78	Eastern Oregon*	69	90	Whitman	64		Eastern Oregon*	
70		82	84	Alaska-Fairbanks	94	68	Eastern Washington*	66
	Eastern Washington*		69	Alaska-Fairbanks	71	57	Eastern Washington*	79
105	Southern Oregon*	83	86	Whitman	66	77	Alaska-Fairbanks	63
89	Oregon Tech*	83	83	Pacific Lutheran	62	83	Western Washington*	72
101	Western Oregon*	61	76	Southern Oregon*	56	78	Western Oregon*	65
68	Simon Fraser	81			74	96	Southern Oregon*	69
87	Portland State	85	80	Oregon Tech*		83	Oregon Tech*	71
			100	St. Martin's	73			63
			74	Western Washington*	56	57	Puget Sound	
197	72-73 (20-9,	11-1)	69	Western Oregon*	55	52	Eastern Oregon*	47
78	Pacific Lutheran	63	91	Eastern Oregon*	59	69	Seattle Pacific	75
62	St. Martin's	77	72	Eastern Washington*	69	111	Western Washington**	56
55	Gonzaga	76	68	Seattle Pacific (ot)	63	82	St. Martin's**	76
63	Lewis & Clark	52	54	Western Oregon*	52	66	Eastern Washington**	59
					68	72	Keene, NH+	56
59	Alaska-Fairbanks	48	91	Southern Oregon*		58	Newberry, SC+	57
59	Marymount	81	59	Oregon Tech*	76	71	Grand Valley, MI+	75
86	Portland State	79	89	Western Washington*	76	11	Grand valley, MI+	13
64	Western Oregon*	46	83	Simon Fraser	67			
53	Western Washington*	43	66	Seattle Pacific	72	19	77-78 (21-8, 9	(3)
65	Simon Fraser	55	67	Eastern Washington*	70	80	Simon Fraser	64
62	Eastern Oregon*	51	114	Eastern Oregon*	79	72	Whitworth	66
46	Eastern Washington*	56	75	Alaska-Fairbanks**	73	90	Pacific Lutheran	70
57	Seattle Pacific	53	86	Alaska-Fairbanks**	71	61	Seattle	73
79	Southern Oregon*	69	76	East Central Oklahoma-		63	Lewis-Clark State	86
77	Oregon Tech*	51	56	Winston-Salem, NC+	57	55	Puget Sound	76
53	Western Washington*	45				64	Western Washington*	67
37	Simon Fraser	38	19	75-76 (23-7,	9-3)	82	Lewis-Clark State	70
		47	105	St. Martin's	72	91	Seattle Pacific	
57	St. Martin's	47	85	Pacific Lutheran	64			79
61		4/	80	I awik Dunktan		86	Western Oregon*	70
	Eastern Oregon*		67	Darant Carral	72			
68	Eastern Washington*	60	67	Puget Sound	72	62	Puget Sound	60
		60 58	51	Whitworth	50	62 58	Eastern Washington*	60 66
68	Eastern Washington*	60 58 53	51 87	Whitworth St. Martin's	50 70			
68 74 66	Eastern Washington* Pacific Lutheran	60 58	51	Whitworth	50	58	Eastern Washington*	66
68 74	Eastern Washington* Pacific Lutheran Southern Oregon*	60 58 53	51 87	Whitworth St. Martin's	50 70	58 115	Eastern Washington* Eastern Oregon*	66 52

e							
81	Oregon Tech*	64	62	Puget Sound (2ot)*	64	77 Whitworth**	67
102	Southern Oregon*	73	90	Seattle Pacific*	77	74 Cumberland, KY+	65
78	Western Washington*	66	95	Simon Fraser	83	49 Hampton Institute+	63
59	St. Martin's	68	83	Western Washington*	66		
67	Western Oregon*	63	79	Whitworth**	48	1982-83 (7-23)	
91	Alaska-Fairbanks	61	76	Western Washington**	68	48 Montana	74
68	Eastern Washington*	57	78	Eastern Washington**	67	77 Western Montana	
74	Eastern Oregon*	50	89	Morehead State+	73	78 St. Martin's	67
71	Oregon Tech*	70	66	Biola, Calif.+	64		67
75	Southern Oregon (ot)*	76	61	Wisconsin-Eau Claire (ot)+	68	100 Lewis-Clark State 61 Portland	59
75	Seattle Pacific	66	OI	Wisconsin-Lau Galle (OI)+	00		66
85	Lewis-Clark State**	72	10	00 01/01 10			53
79	Western Washington**	69		80-81(21-12)			54
76	Eastern Washington**	59	69	Portland	80	73 St. Martin's (f)	70
65	St. John's, Minn.+	83	74	Western Montana	56	98 Warner Pacific	75
w	on somes, man.	05	61	Pacific Lutheran	58	60 Eastern Washington (f)	57
10	70 70 (05 ()		79	Montana State	100	76 Puget Sound (f)	61
	78-79 (25-6)		72	St. Martin's	53	65 Western Washington (f)	
93	Whitman	54	60	Whitworth	47	88 Scattle (f)	68
130	Whitworth	71	58	Gonzaga	74	75 Whitworth (f)	70
59	Pacific Lutheran	52	82	Scattle	70	56 Simon Fraser (f)	48
59	Gonzaga	76	72	Puget Sound	66	108 Lewis-Clark State (f)	78
69	Western Oregon	38	62	Seattle	68	89 Seattle Pacific (f)	86
82	George Fox	59	79	Grace, Ind.	65	105 Western Washington	79
73	Westmont	64	91	Lewis-Clark State	70	73 Eastern Washington	81
66	Alaska-Fairbanks	58	55	Eastern Washington	76	123 Scattle (f)	88
79	Chico State	67	88	Seattle Pacific	75	98 Whitman	63
107	Lewis-Clark State	68	78	Western Washington	52	71 Puget Sound (f)	57
71	Puget Sound	75	84	Simon Fraser	79	78 Simon Fraser	62
85	Western Washington	62	57	Puget Sound	76	69 Seattle Pacific (f)	66
53	Pacific Lutheran	47	72	Whitman	53	63 St. Martin's (f)	59
74	Eastern Washington	72	59	Lewis-Clark State	75	96 Seattle (f)	77
61	Seattle Pacific	58	74	Eastern Washington	66	86 St. Martin's** (f)	73
69	St. Martin's	68	59	Pacific Lutheran	60	68 St. Martin's**	70
68	Puget Sound	57	65	Simon Fraser	67	68 St. Martin's** (f)	63
63	Alaska-Anchorage	75	66	Western Washington	59		
87	Alaska-Fairbanks	81	74	Hawaii-Hilo	60	1983-84 (23-10,	5-1)
71	Alaska-Fairbanks	87	87				
92	St. Martin's	67	65	Hawaii-Hilo	64	95 St. Martin's	74
57	Simon Fraser	56	76	Puget Sound	88	85 Seattle Pacific	77
83	Western Washington	66	48	Seattle Pacific	67	54 Gonzaga	86
74	Lewis-Clark State	73	98	St. Martin's	49	99 CS - Los Angeles	65
57	Eastern Washington	66	<i>6</i> 7	Scattle	60	59 Pacific Lutheran	48
65	Seattle Pacific	50		Simon Fraser (ot)**	66	77 Lewis-Clark State	82
139	Lewis-Clark State**	91	49	St. Martin's**	48	59 Whitman	54
89	Western Washington**	81	58	St. Martin's**	51	60 Cal Poly - SLO (2ot)	61
75	Pacific Lutheran**	53	42	Biola+	57	60 CS - Sonoma	57
83	Dakota Wesleyan+	62				58 Montana	71
66	Midwestern State+	73	198	31-82 (22-7)		62 Portland (ot)	65
•	Wikiwoskan State (13	84	Western Montana	62	101 Simon Fraser*	60
100	10 00 (07 ((0)		93	Trinity Western	65	65 Western Washington*	53
	79-80 (27-6, 6-2)		67	Portland	75	78 Whitworth*	67
66	Whitman	50	75	Scattle	54	57 Puget Sound	74
61	Portland	87	74	Pacific Lutheran	63	78 St. Martin's (ot)	77
77	Scattle	71	71	Puget Sound	66	64 Seattle Pacific	74
64	St. Martin's	72	76	Simon Fraser	74	60 Whitworth (ot)*	58
62	Gonzaga	49	63	Pacific Lutheran	80	66 Western Washington*	67
73	Pacific Lutheran	63	62	Whitworth	58	91 Simon Fraser*	68
87	Redlands	43	77	Cal Poly Pomona	67	108 Lewis-Clark State	69
69	Oregon Tech	64	57	Puget Sound	72	62 Puget Sound	73
77	George Fox	68	66	St. Martin's	57	95 Seattle pacific	76
102	St. Martin's	77	93	Seattle Pacific	83	59 Pacific Lutheran	56
99	Lewis-Clark State	74	72	Lewis-Clark State	49	66 Eastern Washington	58
68	Eastern Washington*	70	60	Eastern Washington	74	122 St. Martin's	66
58	Hawaii-Hilo	67	59	Western Washington	60	84 Scattle	73
70	Hawaii-Hilo	66	79	Scattle	58	70 Western Oregon (ot)++	69
76	Chaminade	64	75	Eastern Washington	70	69 Lewis-Clark State**	56
66	Puget Sound(ot)*	60	69	Lewis-Clark State		58 Pacific Lutheran**	54
95	Western Washington*	69	72	Seattle Pacific	53 82	82 Pacific Lutheran**	74
93	Simon Fraser	70	97	Simon Fraser		75 Carson-Newman, TN+	74
81	Seattle Pacific*	62	69		68	59 St. Thomas Aquinas, NY	
80	Lewis-Clark State	69	92	Western Washington Whitman	58 76	,	
65	Eastern Washington*	59	69	St. Martin's	64	1094.95 /25 11	5 1)
77	Alaska-Fairbanks	57	93	Puget Sound	73	1984-85 (25-11,	
75	Alaska-Fairbanks	60	69	Western Washington**	53	63 Victoria (ot)	71
			37	TO SECTION OF A SECTION OF THE SECTI	33	66 Warner Pacific	71

61	Gonzaga	69	76	Northwest Nazarene	71	1000 00 (22 10)	
62	Puget Sound	55	84	Whitworth	80	1988-89 (32-10)	
63	Victoria	56			65	83 Scattle	73
		76	77	Lewis-Clark State		75 BYU-Hawaii	78
74	Northwest Nazarene		94	College of Idaho	80	92 Hawaii Pacific	75
70	Pacific Lutheran	83	87	Warner Pacific	71	61 Wisconsin-Eau Claire	77
99	Whitman	73	66	Montana	91	Action to the second se	
53	Cal Poly - SLO	58	67	UC-Riverside	77	81 Carleton, Minn.	68
89	UC-Davis	70	68	Puget Sound	79	82 Pacific Lutheran	64
69	Pacific Lutheran	59	70	Pacific Lutheran	53	68 St. Martin's	65
71	St. Martin's	46	90	Scattle	73	72 Whitman	89
		97			85	79 Alaska Southeast	68
107	Seattle Pacific	57	95	Seattle Pacific		74 Lewis-Clark State	80
68	Simon Fraser*		73	Simon Fraser	77	90 Western Oregon	77
57	Western Washington(ot)*	62	87	Western Washington	75		
71	Whitworth*	68	67	Puget Sound	62		51
88	Lewis-Clark State	70	75	Whitworth	58	61 CS - Dominguez Hills	52
74	Scattle	71	72	Scattle	68	76 Puget Sound	61
94	Seattle Pacific	84	85	Whitman	65	67 Western Washington	64
64	Puget Sound	58			79	86 Sheldon Jackson	49
		61	82	Western Washington		77 Puget Sound	64
103	Lewis-Clark State		75	Seattle Pacific	70		74
65	Portland	83	57	Eastern Washington	55		
70	St. Martin's	55	88	Lewis-Clark State	75		73
80	Whitworth*	68	82	Pacific Lutheran	65		56
104	Simon Fraser*	66	67	Puget Sound	70		47
66	Western Washington*	64	98	Simon Fraser (f)	64	85 Pacific Lutheran	59
	Western Oregon++	72			67	120 Northwest College	44
94		90	72	Whitman		62 Scattle	54
77	Eastern Washington	2500000	105	Sheldon Jackson	52	80 Whitworth	67
87	Pacific Lutheran**	66	94	Alaska Southeast	80	93 Seattle Pacific	76
74	Seattle**	65	88	Whitworth (f)	66		
90	Seattle**	75	76	St. Martin's	49	77 Puget Sound (ot)	82
82	Hawaii Pacific+	79	108	Alaska Southeast**	66	66 Western Washington	69
58	Minnesota-Duluth+	57	88	Western Washington**	75	59 Simon Fraser	71
		63				92 Seattle	71
64	West Virginia Wesleyan+		66	Western Washington**	77	88 Whitman	58
64	Fort Hays State, KS+	65	81	Western Washington**	65	114 Northwest College	43
94	Marycrest, Iowa+	108	86	Atlantic Christian+	82	97 Alaska Southeast	80
			84	St. Thomas Aquinas+	83		
100	35-86 (27-6, 4-0)		92	Hawaii-Hilo+	75	122 Sheldon Jackson	78
			63	Washburn, KS+	65	111 Lewis-Clark State**	84
77	Victoria	66	79		69	91 Western Washington**	75
82	George Fox	80	19	Georgetown, KY+	0,	83 Western Washington**	92
75	Seattle Pacific	72				73 Western Washington(ot)**	67
64	Gonzaga	63	198	37-88 (23-11)		86 Georgia College+	79
77	Whitman	78	94	Alaska Southeast	96	66 Charleston, SC+	55
68	Lewis-Clark State	67	84	Seattle Pacific	74		78
		73			81	87 Wheeling Jesuit, WVa.+	
75	Pacific Lutheran		60	Eastern Washington		58 St. Mary's, Tex.+	60
97	College of Idaho	78	76	Puget Sound	87	*C	
79	Goerge Fox	75	84	Northwest Nazarene	59	*Conference game	
78	Warner Pacific	66	98	Western Baptist	71	**District playoffs	
74	College of Idaho	78	54	Oregon Tech	66	+NAIA nationals	
85	Northwest Nazarene	99	86	Chapman (ot)	84		
96	Whitman (3ot)	95	75	Puget Sound	84		
74	Puget Sound	59	62	Montana	68		
		55					
69	St. Martin's		86	Whitworth	74		
ഒ	Western Washington*	59	103	Lewis-Clark State	68		
55	Whitworth (f)*	57	106	Sheldon Jackson	71		
101	Seattle	68	73	Pacific Lutheran	58		
68	St. Martin's	57	102	Simon Fraser	79		
82	Pacific Lutheran	60	82	Western Washington (ot)	78		
77							
65	Seattle Pacific	76	77	Lewis Clark State	68		
w	Seattle Pacific	76 69	77	Lewis-Clark State	68		
12	Lewis-Clark State	69	71	Scattle	75		
65	Lewis-Clark State Puget Sound	69 62	71 109	Scattle Whitworth	75 65		
82	Lewis-Clark State Puget Sound Western Washington*	69 62 70	71 109 135	Scattle Whitworth Northwest College	75 65 71		
82 81	Lewis-Clark State Puget Sound Western Washington* Whitworth*	69 62 70 69	71 109 135 93	Scattle Whitworth	75 65 71 59		
82	Lewis-Clark State Puget Sound Western Washington*	69 62 70	71 109 135	Scattle Whitworth Northwest College	75 65 71		
82 81	Lewis-Clark State Puget Sound Western Washington* Whitworth* Seattle	69 62 70 69	71 109 135 93	Seattle Whitworth Northwest College St. Martin's Pacific Lutheran	75 65 71 59		
82 81 74	Lewis-Clark State Puget Sound Western Washington* Whitworth*	69 62 70 69 52	71 109 135 93 70	Seattle Whitworth Northwest College St. Martin's Pacific Lutheran Simon Fraser	75 65 71 59 48		
82 81 74 66 91	Lewis-Clark State Puget Sound Western Washington* Whitworth* Seatile Eastern Washington Lewis-Clark State**	69 62 70 69 52 81 73	71 109 135 93 70 74 80	Seattle Whitworth Northwest College St. Martin's Pacific Lutheran Simon Fraser Western Washington	75 65 71 59 48 77 83		
82 81 74 66 91 74	Lewis-Clark State Puget Sound Western Washington* Whitworth* Scattle Eastern Washington Lewis-Clark State** Whitman**	69 62 70 69 52 81 73 62	71 109 135 93 70 74 80 97	Seattle Whitworth Northwest College St. Martin's Pacific Lutheran Simon Fraser Western Washington Northwest College	75 65 71 59 48 77 83 58		
82 81 74 66 91 74 107	Lewis-Clark State Puget Sound Western Washington* Whitworth* Seattle Eastern Washington Lewis-Clark State** Whitman**	69 62 70 69 52 81 73 62 82	71 109 135 93 70 74 80 97 90	Seattle Whitworth Northwest College St. Martin's Pacific Lutheran Simon Fraser Western Washington Northwest College Seattle	75 65 71 59 48 77 83 58 70		
82 81 74 66 91 74 107 86	Lewis-Clark State Puget Sound Western Washington* Whitworth* Seatile Eastern Washington Lewis-Clark State** Whitman** Whitman** Findlay, Ohio+	69 62 70 69 52 81 73 62 82 82	71 109 135 93 70 74 80 97 90 79	Seattle Whitworth Northwest College St. Martin's Pacific Lutheran Simon Fraser Western Washington Northwest College Seattle Puget Sound	75 65 71 59 48 77 83 58 70 71		
82 81 74 66 91 74 107 86 59	Lewis-Clark State Puget Sound Western Washington* Whitworth* Seatile Eastern Washington Lewis-Clark State** Whitman** Whitman** Findlay, Ohio+ Birmingham Southern+	69 62 70 69 52 81 73 62 82 82 56	71 109 135 93 70 74 80 97 90 79 107	Seattle Whitworth Northwest College St. Martin's Pacific Lutheran Simon Fraser Western Washington Northwest College Seattle Puget Sound Sheldon Jackson	75 65 71 59 48 77 83 58 70 71		
82 81 74 66 91 74 107 86	Lewis-Clark State Puget Sound Western Washington* Whitworth* Seatile Eastern Washington Lewis-Clark State** Whitman** Whitman** Findlay, Ohio+	69 62 70 69 52 81 73 62 82 82	71 109 135 93 70 74 80 97 90 79	Seattle Whitworth Northwest College St. Martin's Pacific Lutheran Simon Fraser Western Washington Northwest College Seattle Puget Sound	75 65 71 59 48 77 83 58 70 71		
82 81 74 66 91 74 107 86 59	Lewis-Clark State Puget Sound Western Washington* Whitworth* Seatile Eastern Washington Lewis-Clark State** Whitman** Whitman** Findlay, Ohio+ Birmingham Southern+	69 62 70 69 52 81 73 62 82 82 56	71 109 135 93 70 74 80 97 90 79 107	Seattle Whitworth Northwest College St. Martin's Pacific Lutheran Simon Fraser Western Washington Northwest College Seattle Puget Sound Sheldon Jackson	75 65 71 59 48 77 83 58 70 71		
82 81 74 66 91 74 107 86 59 64	Lewis-Clark State Puget Sound Western Washington* Whitworth* Seatile Eastern Washington Lewis-Clark State** Whitman** Whitman** Findlay, Ohio+ Birmingham Southern+ David Lipscomb, Tenn.+	69 62 70 69 52 81 73 62 82 82 56	71 109 135 93 70 74 80 97 90 79 107 92 76	Seattle Whitworth Northwest College St. Martin's Pacific Lutheran Simon Fraser Western Washington Northwest College Seattle Puget Sound Sheldon Jackson Alaska Southeast St. Martin's	75 65 71 59 48 77 83 58 70 71 73		
82 81 74 66 91 74 107 86 59 64	Lewis-Clark State Puget Sound Western Washington* Whitworth* Seatle Eastern Washington Lewis-Clark State** Whitman** Whitman** Findlay, Ohio+ Birmingham Southern+ David Lipscomb, Term.+ 86-87 (32-9)	69 62 70 69 52 81 73 62 82 82 56 80	71 109 135 93 70 74 80 97 90 79 107 92 76 103	Seattle Whitworth Northwest College St. Martin's Pacific Lutheran Simon Fraser Western Washington Northwest College Seattle Puget Sound Sheldon Jackson Alaska Southeast St. Martin's Lewis-Clark State**	75 65 71 59 48 77 83 58 70 71 73 79 70 78		
82 81 74 66 91 74 107 86 59 64	Lewis-Clark State Puget Sound Western Washington* Whitworth* Seatile Eastern Washington Lewis-Clark State** Whitman** Whitman** Findlay, Ohio+ Birmingham Southern+ David Lipscomb, Term.+ 86-87 (32-9) Alaska Southeast	69 62 70 69 52 81 73 62 82 82 86 80	71 109 135 93 70 74 80 97 90 79 107 92 76 103 75	Seattle Whitworth Northwest College St. Martin's Pacific Lutheran Simon Fraser Western Washington Northwest College Seattle Puget Sound Sheldon Jackson Alaska Southeast St. Martin's Lewis-Clark State** Western Washington**	75 65 71 59 48 77 83 58 70 71 73 79 70 78 78		
82 81 74 66 91 74 107 86 59 64	Lewis-Clark State Puget Sound Western Washington* Whitworth* Seatle Eastern Washington Lewis-Clark State** Whitman** Whitman** Findlay, Ohio+ Birmingham Southern+ David Lipscomb, Term.+ 86-87 (32-9)	69 62 70 69 52 81 73 62 82 82 82 56 80	71 109 135 93 70 74 80 97 90 79 107 92 76 103 75 72	Seattle Whitworth Northwest College St. Martin's Pacific Lutheran Simon Fraser Western Washington Northwest College Seattle Puget Sound Sheldon Jackson Alaska Southeast St. Martin's Lewis-Clark State** Western Washington**	75 65 71 59 48 77 83 58 70 71 73 79 70 78 78		
82 81 74 66 91 74 107 86 59 64	Lewis-Clark State Puget Sound Western Washington* Whitworth* Seatile Eastern Washington Lewis-Clark State** Whitman** Whitman** Findlay, Ohio+ Birmingham Southern+ David Lipscomb, Term.+ 86-87 (32-9) Alaska Southeast	69 62 70 69 52 81 73 62 82 82 86 80	71 109 135 93 70 74 80 97 90 79 107 92 76 103 75	Seattle Whitworth Northwest College St. Martin's Pacific Lutheran Simon Fraser Western Washington Northwest College Seattle Puget Sound Sheldon Jackson Alaska Southeast St. Martin's Lewis-Clark State** Western Washington**	75 65 71 59 48 77 83 58 70 71 73 79 70 78 78		

Year-By-Year Records

		12	Overall			erence			me	Aw		Neutra	
Year	W 7	L	PF 136	PA 83	w	L	Finish	W 3	L 0	w	L 2	w	L
1904 1905	1	2	35	61				1	0	4	1	0	0
1905	1	1	33	01				1	1	0	0	0	0
1907	2	2	101	87				2	1	0	1	0	0
1908	7	ō	306	140				7	0	0	0	0	o
1909	4	5						3	1	1	4	0	0
1910	8	4	475	341				5	1	3	3	0	0
1911	9	2	383	209				4	0	5	2	0	0
1912	4	7	267	227				2	3	2	4	0	0
1913	7	6	374	302				ל	3	0	3	0	0
1914	6	3	233	212				6	2	0	1	0	0
1915	0	2 5	22 139	59 178				2	5	0	0	0	0
1916 1917	4	9	325	538				2	4	2	5	0	0
1922	5	8	308	311				4	3	1	5	0	0
1923	4	13	500	511				3	6	1	7	0	0
1924	7	9	382	403	1	3	2nd-T	3	6	4	3	0	0
1925	2	11	274	435	1	4	3rd	1	5	1	6	0	0
1926	6	13	522	572	0	4	3rd	3	6	3	7	0	0
1927	6	12		reveror.	1	3	2nd-T	4	4	2	8	0	0
1928	14	13	873	802	3	1	1st-T	6	3	8	10	0	0
1929	18	5	768	602	4	0	1st	6 10	3	12	2	0	0
1930 1931	25 22	1 3	1099 939	539 573	8 4	0	1 st 1 st	10	0	14 12	1	0	0
1932	21	6	1041	563	4	o	1st	13	1	8	5	0	0
1933	15	3	649	449	4	o	1st	12	ō	3	3	0	0
1934	17	5	754	596	3	1	1st-T	11	1	6	2	0	2
1935	21	5	781	632	3	1	1 st	12	1	9	4	0	0
1936	15	10	796	752	2	2	2nd	9	5	6	4	0	1
1937	12	9	709	664	2	2	2nd	7	2	5	7	0	0
1938	13	10	874	759	1	3	2nd-T	7	3	6	5	0	2
1939	14	6	775	666	3	3	2nd-T	10	2	4	4	0	0
1940	16	5 8	838 783	678 706	12 10	4 6	1 st	8	3	8	2	0	0
1941 1942	11 11	8	976	839	8	8	3rd 2nd-T	7	3	4	5	0	0
1943	16	7	1141	962	11	5	2nd	11	2	5	5	0	0
1944-46	10			,02			Vorld War II)		-		-		
1947	21	3	1528	1134	11	1	1st-T	9	0	12	2	0	1
1948	18	9	1475	1261	9	6	3rd	8	2	8	7	2	0
1949	21	7	1595	1407	12	2	1 st	10	0	9	5	2	2
1950	24	8	1892	1611	10	4	2nd-T	10	2	10	4	4	2
1951 1952	8 17	18 11	1394 1679	1477 1593	4 9	10	6th-T 2nd	4 8	5	3 9	13	0	1 5
1953	11	14	1606	1686	3	9	7th	6	5	4	9	1	0
1954	11	12	1436	1461	6	6	4th	5	3	5	7	î	2
1955	17	5	1594	1436	7	5	3rd	6	3	8	2	3	0
1956	18	9	2001	1828	12	6	3rd	9	4	9	5	0	0
1957	12	11	1453	1431	7	5	3rd	6	3	5	6	1	2
1958	18	7	1510	1351	10	2	2nd	9	1	8	6	1	0
1959	13	10	1476	1417	4	8	4th	9	3	3	7	1	0
1960	11	13	1531 1512	1635	5	9	5th	7 5	6	4	7	0	0
1961 1962	9 11	14 13	1512	1537 1541	4	11	6th 4th-T	4	5	2	8 5	0	3
1963	14	10	1781	1723	4	6	4th	7	2	3	6	4	2
1964	9	14	1764	1845	3	7	5th	3	4	3	6	3	4
1965	20	6	2108	1863	9	1	1st	12	3	6	2	2	1
1966	21	8	2260	2026	9	3	2nd	7	2	10	4	4	2
1967	27	4	2552	2107	8	1	1 st	11	0	11	2	5	2
1968	22	8	2380	2046	10	2	1 st	11	3	7	3	4	2
1969	24	9	2500	2206	8	4	1 st	11	2	6	5	7	2
1970	31	2	2432	2141	12	0	1st	10	0	16	0	5	2
1971	24	9	2569	2243 1978	11	3	1st-T 2nd-T	12	1	8 5	5	4 2	3 2
1972 1973	17 20	9	2121 1842	1711	9 11	1	2nd-1	10 12	1	6	6 7	2	1
1974	17	10	2095	2031	8	4	1st-T	12	0	4	7	1	3
1975	23	6	2284	1944	10	2	1st	12	1	9	4	2	1
1976	23	7	2235	2019	9	3	2nd	9	3	12	3	2	1
1977	24	8	2325	2097	11	1	1st-T	14	1	7	5	3	2
1978	21	8	2219	1966	9	3	1st-T	15	0	6	7	0	1

1070	25	6	2399	2027				11	1	10	4	4	1
1979						2	1st-T	12	2	12	3	3	1
1980	27	6	2520	2169	6	2	130-1		4	9	7	1	1
1981	21	12	2280	2155				11		,	'		
1982	22	7	2133	1909				12	0	6	6	4	1
								12	1	11	3	3	0
1983	26	4	2395	2007	2	-			2	11	6	3	2
1984	23	10	2446	2210	3	1	1 st	9	2	11	7	-	-
1985	25	11	2736	2491	5	1	1 st	12	1	7	6	6	4
				2319	4	0	1 st	12	1	11	4	4	1
1986	27	6	2530		-	U	100	13	2	13	5	6	2.
1987	32	9	3330	2861					2			2	0
1988	23	11	2909	2467				13	1	8	10	2	100
	2.5	0.55		2847				12	3	13	5	7	2
1989	32	10	3378						-				
Note: CV	VU forfeit	ed 19 gar	mes in 198	2-83 for offic	ial record of	of 7-23.							

All-Time

All-Time vs. Opponents

	1	Nicholso	n Era	All		
District 1	w	L	PCT	w	L	PCT
Alaska Southeast (1987-89)	6	1	.857	6	1	.857
Lewis-Clark State (1911-89)	23	7	.767	31	9	.775
Pacific Lutheran (1928-89)	48	8	.857	89	51	.636
Puget Sound (1922-89)	22	19	.537	62	46	.574
St. Martin's (1927-89)	54	12	.818	107	18	.856
Scattle (1926-89)	16	6	.727	32	13	.711
Sheldon Jackson (1987-89)	6	0	1.000	6	0	1.000
Simon Fraser (1969-89)	27	10	.730	27	10	.730
Western Washington (1908-89)	55	19	.743	123	66	.650
Whitman (1928-89)	19	2	.904	44	12	.786
Whitworth (1912-89)	39	10	.796	62	40	.608
William (1912 op)						
District 2	w	L	PCT	w	L	PCT
District 2	2	1	.667	3	1	.750
College of Idaho (1935-87)	15	î	.938	15	1	.938
Eastern Oregon (1971-78)	4	ō	1.000	4	0	1.000
George Fox (1979-86)	2	0	1.000	14	4	.778
Lewis & Clark (1949-73)	3	1	.750	8	2	.800
Linfield (1930-70)	2	2	.500	4	2	.667
Northwest Nazarene (1939-88)	1	0	1.000	6	1	.857
Pacific (1935-65)	14	4	.778	14	4	.778
Oregon Tech (1971-88)	14	2	.875	15	2	.882
Southern Oregon (1964-78)	4	1	.800	4	1	.800
Warner Pacific (1983-89)	20	o	1.000	22	2	.917
Western Oregon (1932-89)	2	1	.667	7	7	.500
Willamette (1925-68)	2	1	.007	,	1	1000
0.0	w	L	PCT	w	L	PCT
Other	14	6	.700	17	6	.739
Alaska-Fairbanks (1956-80)		1	.500	1	1	.500
Alcom A&M (1968-74)	1	1	.500	1	î	.500
Biola (1980-81)	1 0	o	.000	35	7	.833
British Columbia (1932-62)	0	2	.000	0	2	.000
Cal Poly SLO (1984-85)		0	1.000	2	1	.667
Chapman (1962-88)	1	0	1.000	5	ô	1.000
Chico State (1966-79)	5	0	1.000	2	o	1.000
Eastern New Mexico (1967-70)	2		.638	92	74	.554
Eastern Washington (1904-88)	37	21 7	.222	9	17	.346
Gonzaga (1931-86)	2	2	.000	0	2	.000
Grambling (1966-67)	0	1	.800	4	1	.800
Hawaii-Hilo (1980-87)	4	0	1.000	2	0	1.000
Hawaii Pacific (1985-89)	2	0	1.000	3	1	.750
Humboldt State (1958-67)	1	0	.000	6	5	.545
Idaho (1928-35)	0	2	.000	0	2	.000
Kentucky State (1970-71)	0			2	0	1.000
Los Angeles State (1977-84)	2		1.000	1	1	.500
Macalaster (1969-74)	1	1	.500	0	2	.000
Marymount (1973-76)	0		.000	6	8	.429
Montana (1983-88)	0		.000		-	
Northwest College (1988-89)	4		1.000	4	0	1.000
Pasadena (1965-71)	2		1.000	2		
Portland (1936-85)	1	6	.143	12	12	.500 .545
Portland State (1959-73)	9		.600	12	10	
Sacramento State (1965-70)	4		.800	4	1	.800
Seattle Pacific (1952-89)	32		.667	45	24	.652
Spokane College (1922-29)	0	0	.000	4	4	.500

St. Thomas Aquinas (1985-87)	1	1	.500	1	1	.500
	1	1		1	1	
Victoria (1985-86)	2	1	.667	2	1	.667
Washington (1905-43)	0	0	.000	2	13	.133
Washington State (1908-52)	0	0	.000	4	20	.167
Western Montana (1963-83)	3	0	1.000	4	1	.800
Whitter (1968-72)	1	3	.250	1	3	.250
Wisconsin-Eau Claire (1980-89)	0	2	.000	0	2	.000
JCs-Frosh	0	0	.000	55	28	.663
Non-College (1904-63)	0	0	.000	112	58	.659
One-year series	39	17	.696	44	22	.667
Totals	578	214	.730	1207	628	.658

*One-year series: 1932 - Oregon 0-2; 1936 - Drake 0-1; 1948 - Hawaii 1-0; 1950 - Central Missouri 0-1, Murray State 1-0; 1965 - Taylor, Ind. 1-0; 1963 - Weber State 1-0; 1965 - Eastern Montana 0-1; 1966 - Alaska Methodist 1-0; 1967 - Southwest Missouri 0-1, Trenton State 1-0, Guilford, N.C. 1-0, Oklahoma Baptist 0-1, Morris Harvey 1-0; 1968 - Albuquerque 1-0, Central State, Ohio 0-1; 1969 - New Haven 1-0, Howard Payne 1-0, Henderson State 1-0, Maryland State 0-1, Elizabeth City 1-0; 1970 - St. Benedict's 1-0, Wartburg 1-0, Jackson State 1-0; 1971 - San Francisco State 1-0, Claremont-Mudd 1-0, Eastern Michigan 0-1, Nebraska-Donane 1-0; 1972 - Carroll 1-0, Nebraska-Onane 1-0; 1972 - Carroll 1-0, Nebraska-Onane 1-0; 1973 - Este Central Oklahoma 1-0, Winston-Salem 0-1; 1976 - Briar Cliff 1-0; 1977 - Keene State 1-0, Newberry 1-0, Grand Valley 0-1; 1978 - St. John's, Minn. 0-1; 1979 - Westmont 1-0, Alaska-Anchorage 0-1, Dakato Wesleyam 1-0, Midwestern State 0-1; 1980 - Redlands 1-0, Chaminade 1-0, Moorhead State 1-0; 1981 - Cal State 0-1, Grace 1-0; 1982 - Cal Poly Pomona 1-0, Cumberland 1-0, Hampton Institute 0-1; 1983 - Occidental 0-1; 1984 - Cal State Sonorna 1-0, Carson Newman 1-0; 1985 - Fort Hayes State 0-1, Marycrest 0-1, Minnesota-Duluth 1-0, West Virgina Wesleyan 1-0, UC-Davis 1-0; 1986 - Findlay 1-0, Birmingham Southern 1-0, David Lipscomb 0-1; 1987 - UC-Riverside 0-1, Atlantic Christian 1-0, Washburn 0-1, Georgetown, KY. 1-0; 1988 - Western Baptist 1-0. 1989 - BYU-Hawaii 0-1, Carleton, Minn. 1-0, Cal State Dominguez Hills 1-0, Georgetown, KY. 1-0; 1988 - Western Baptist 1-0. 1989 in Wester, Nan. 1-0, St. Marys, Tex. 0-1.

NAIA DISTRICT 1 CHAMPIONS

1942	Eastern Washington	1958	Pacific Lutheran	1974	Central Washington
1943	Eastern Washington	1959	Pacific Lutheran	1975	Central Washington
1944	No playoffs	1960	Western Washington	1976	Central Washington
1945	Eastern Washington	1961	Whitworth	1977	Central Washington
1946	Eastern Washington	1962	Pacific Lutheran	1978	Central Washington
1947	Eastern Washington	1963	Pacific Lutheran	1979	Central Washington
1948	Gonzaga	1964	Pacific Lutheran	1980	Central Washington
1949	Puget Sound	1965	Central Washington	1981	Central Washington
1950	Central Washington	1966	Central Washington	1982	Central Washington
1951	Pacific Lutheran	1967	Central Washington	1983	St. Martin's
1952	Whitworth	1968	Central Washington	1984	Central Washington
1953	Gonzaga	1969	Central Washington	1985	Central Washington
1954	Whitworth	1970	Central Washington	1986	Central Washington
1955	Whitworth	1971	Central Washington	1987	Central Washington
1956	Pacific Lutheran	1972	Western Washington	1988	Western Washington
1957	Pacific Lutheran	1973	Alaska - Fairbanks	1989	Central Washington

Nicholson Ranks Sixth In Career Wins

Central Washington University basketball coach Dean Nicholson began the 1989-90 season ranked sixth in career wins among active collegiate coaches.

Nicholson is in his 26th season at CWU at has won 578 games.

The leader in wins is Clarence Gaines of Winston-Salem. In 43 seasons, Gaines has won 791 games.

Also ahead of Nicholson are North Carolina's Dean Smith (666), Mount St. Mary's Jim Phelan (663), Florida's Norm Sloan (627) and Oklahoma City's Abe Lemons (579).

The winningest active collegiate coaches:

Coach	Yrs	Wins	
1. Clarence Gaines, Winston-Salem	43	791	
2. Dean Smith, North Carolina	28	666	

3. Jim Phelan, Mount St. Mary's	35	663
4. Norm Sloan, Florida	37	627
5. Abe Lemons, Oklahoma City	33	579
6. Dean Nicholson, Central Washington	25	578
7. Jerry Johnson, Lemoyne-Owen	30	570
8. Ed Meesbarger, Angelo State	33	567
9. Bill vining, Ouachita Baptist	34	554
10. Don Haskins, Texas El Paso	28	542
11. Lefty Driesell, James Madison	27	540
12. Lou Henson, Illinois	27	534
13. Gerald Stockton, Midwestern State	28	532
14. Jerry Tarkanian, UNLV	21	529
15. Norm Stewart, Missouri	28	525
16. Gene Bartow, Alabama Birmingham	27	514
17. Bobby Knight, Indiana	24	514
18. C. M. Newton, Vanderbilt	32	509
Don Dyer, Central Arkansas	25	505
20. Ken Anderson, Wisconsin - EC	21	499
21. Glenn Wilkes, Stestson	32	497
22. Tom Young, Old Dominion	29	496
23. Sam Moir, Catawba	29	479
24. Harry Statham, McKendree, IL	22	478

THE PAST



Leo & Dean Nicholson: 1083 Wins and Counting

Central Washington University keeps making history on the maplecourt.

The Wildcats are the winningest team in the history of the NAIA national tournament with 38 victories.

CWU also holds the record for most appearances and consecutive appearances. The Wildcats have participated in 22 national tourneys, including nine in a row from 1974 to 1982.

In 79 seasons, CWU teams have won 1207 games and lost 728, a winning percentage of .624. Even more remarkable is the fact a father-and-son coaching combination is responsible for nearly 90 percent of the wins. Leo Nicholson coached 505 victories in 33 seasons winning nine conference titles before retiring in 1964.

Since 1964, son Dean has won 578 games. Dean, with 36 coaching victories at Kansas City, is tied with Joe Hutton of Hamline, Minn. as the winningest coach in the history of the tournament.

CWU won 14 Evergreen Conference titles and shared the WIBA championship in 1980 (its only year of existence) under the younger Nicholson's coaching.

The Nicholsons are the winningest father-son coaching combination in the history of college

basketball with 1083 victories. The historic 1000th win came Dec. 12, 1986, when CWU defeated Northwest Nazarene 76-71 in a tournament at Whitworth College.

Dean joined his father in the exclusive 500 victory club on Jan. 6, 1987 when the Wildcats stopped Pacific Lutheran 70-53 at Nicholson Pavilion.

In district playoff competition, the 'Cats have won 60 games and lost 21 and have won 22 district titles, 21 in Dean Nicholson's 25-year tenure as head coach. The 'Cats won 19 straight district playoff games between 1976 and 1982.

CWU's best finish at the national tournament came in 1970 when it finished second and Nicholson was selected NAIA National Coach-of-the-Year. The 'Cats also finished third in 1967, 1969, 1987 and 1989 and fourth in 1985.

CWU has reached the quarterfinals of the national tournament in each of its last four appearances, three times earning a berth in the Final Four. Each time they lost to the eventual national champion.

First team All-American honors have been won by three CWU players - Mel Cox in 1967, Paul Adams in 1970 and Rich Hanson in 1973. Fourteen other players have either won second team, third team or honorable mention honors.

In 1987, Ron vanderSchaaf was named to the second team and was later selected in the seventh round of the NBA draft by the World Champion Los Angeles Lakers. Carl Aaron was a second team All-American selection last

CWU has had three coaches and administrators inducted into the NAIA Basketball Hall-of-Fame. Leo Nicholson was honored in 1964. Perry Mitchell, a long-time CWU administrator and former university president, was selected for his general

contributions to NAIA sports. Dean Nicholson was inducted to the hall in 1986. Dean was also named to the NAIA's 50th Anniversery all-star team in 1987.

Two Wildcat players have been tapped for special national tournament honors. Dave Benedict won the Charles Stevenson Hustle Award in 1967 and Dave Allen won the same award in 1970. The CWU team won the coveted James A. Naismith - Emil S. Liston Sportsmanship award in the 1967 tournament and again in last year's tournament.

The Leo Nicholson Award

In 1971 a group of Ellensburg businessmen purchased a trophy to be presented each year to the top small-college basketball team in the Pacific Northwest.

The trophy is awarded to the school determined to be the outstanding team by a panel of sportswriters, broadcasters and sports information directors, who also select a Coach-of-the-Year.

The award honors the memory of the late Leo Nicholson, who won 505 games at Central from 1930 to 1964.

Central, under the direction of Leo's son Dean, has won the award eight times and the younger Nicholson has been voted Coach-of-the-Year twice.

YEAR	NICHOLSON AWARD	COACH-OF-THE-YEAR				
1971	Puget Sound	Gene Lundgaard, Pacific Lutheran				
1972	Western Washington	Jim Boutin, Willamette				
1973	Puget Sound	Al Svenningson, Alaska-Anchorage				
1974	Central Washington	Dan Miles, Oregon Tech				
1975	Central Washington	Jim Boutin, Willamette				
1976	Puget Sound	Jerry Krause, Eastern Washington				
1977	Puget Sound	Dean Nicholson, Central Washington				
1978	Puget Sound	Terry Layton, Northwest Nazarene				
1979	Puget Sound	Don Zech, Puget Sound				
1980	Central Washington	Jim Boutin, Western Oregon				
1981	Puget Sound	Jim Mastin, Whitman				
1982	Western Oregon	Jim Larson, Whitworth				
1983	Central Washington	Joe Meagher, St. Martin's				
1984	Puget Sound	Martin Holly, College of Idaho				
1985	Central Washington	Martin Holly, College of Idaho				
1986	Central Washington	Jim Mastin, Whitman				
1987	Central Washington	Dean Nicholson, Central Washington				
		Dan Miles, Oregon Tech				
1988	Alaska-Anchorage	Brad Jackson, Western Washington				
1989	Central Washington					
~						

Central Washington Alumni In Many Fields

Central Washington has a rich tradition in producing many of the top high school basketball coaches in the Pacific Northwest, but the 'Cat basketball program has also produced many other fine graduates who have made their mark in other fields.

Dr. Fred Peterson, who played here from 1947 until 1950 and is CWU's 13th all-time leading scorer, runs a chiropractic clinic at College Place.

John Holtmann, who won the 1982 and 1983 Hustle Award and holds the single-game

record for most steals (7), is a lawyer in Vancouver with the firm of Boettcher, La Londe, Kleweno, Rutledge & Jahn, P.S.

Keith Bragg, CWU's 1985 Inspirational Award winner, is playing professional basketball in Australia and also works as a probation and parole officer.

Other distinguished alums include Dr. Jack Graham, a psychology professor at San Diego State University; Hal Jones, a flight researcher manager at Boeing; Ed Rogel, a personnel manager for Weyerhauser; Leo Beck, who is superintendent of schools at West Valley in Spokane, and Byron Angel, an economic prognasticator for the state of Washington.

Joe LaDuca is the executive secretary for the Washington Horsebreeders Association. Others include Mitch Adams, an executive with the Xerox Corporation in Rochester, N.Y.; Paul Adams, a psychology teacher in Grand Rapids, Mich.; Jim Freer, an executive with Ernst and Whinney; and Bob Moawad, the founder and president of Edge Learning Institute.

Dave Oliver works for Rainier Bank in Seattle and Phil Fitterer, who was inducted into CWU's Hall-of-Fame last spring, publishes the Racing Form in Seattle.

CWU graduates currently in the coaching profession either as head coaches or assistants include:

ALUMNI (School)
Andy Affholter (Mabton)
Mike Anderson (Washougal)
Bill Barker (Almira)
John Basich (Battle Ground)
Bob Benson (Hudson's Bay)
Scott Berry (Davis - Yakima)
Len Bone (University - Spokane)
Dennis Bower (Onalaska)
Dick Brown (Kittitas)
Joe Callero (Highline CC)
Mike Carlquist (Coulee City)
Steve Chamberlin (Okanogan)
John Clark (Lynden)
Jim Clem (Mt. Vernon)

Jim Clifton (Puyallup) Karl Cordes (Mt. Rainer) Gil Coleman (CWU) Jerome Collins (Federal Way) Warren Craig (Prescott) Wayne Dalesky (Foss) Mike Davis (Rochester) Gene Dettore (Columbia River) Jeff Ellersick (Selkirk) Tom Felgar (Langley) Pat Fitterer (Kentwood) Bryan Gerig (Big Valley, Calif.) Terry Gregg (Medford, OR) Brian Hagbo (Clover Park) Randy Hancock (Aberdeen) Richard Hanley (Stevenson) Roger Haug (Everett) Phil Hergert (St. John) Allen Jefferson (Arlington) Jim Johnson (Kittitas) Jim Lien (Granite Falls) Mark Marney (Manson) Dave McDow (W. Valley Junior High) Frank Mesplie (White Swan) Phil Neill (Richland) Mel Ninnis (Clover Park) Dave Olzendam (Medical Lake) Chris Olsen (South Kitsap) Earl Omeg (Yelm) Roger Ottmar (Mountlake Terrace) Brian Pendleton (Kentridge) Tom Powers (College of Siskiyous) Reid Preppemau (Ellensburg) Chuck Robinson (Hudson's Bay) Dean Scherer (Bainbridge) Randy Sheriff (Port Townsend) Dale Smith (Brewster) Roger Sonderland (Riverview) Jerry Staudinger (Wapato) Ron Thorvilson (Lakewood)

UNIVERSITY PRESIDENT

DR DONALD GARRITY University President (12th year)

Dr. Donald Garrity is beginning his 12th year as president of Central Washington University. The university's chief administrator, he has been CWU's president since Sept. 1, 1978.

He came to Central from San Francisco State University where he had been provost and chief

academic officer for 12 years. As provost, he was the chief administrator below the president.

He joined the San Francisco State faculty in 1956 as an assistant professor of sociology. He rose in academic rank to a full professorship and served as chairman of the San Francisco State sociology department for six years.

Dr. Garrity, 61, earned a BA degree from Colorado State University in 1950 and a MA and PHD from the University of Washington in 1953 and 1966, respectively.

A specialist in criminology, Dr. Garrity has served as a consultant to numerous state and community agencies, including the California Department of Corrections and the San Francisco Police Department.

He is a member of the American Sociological Association, the American Correctional Association, the Society for the Study of Social Problems and the American Association for High Education.

Dr. Garrity has served as chairman of the Council for Presidents and the Evergreen Conference Council of Presidents. He is a member of the Western College Accreditation Commission and is a former member of the Council on Postsecondary Education and the prestigious San Francisco Crime Commission.

Dr. Garrity and his wife, Virginia, have two grown sons, Michael and Craig.

AWARD WINNERS & ALL-STARS

Capt		1981 1982	Mike Barney Scott Tri	1988	Dave Biwer	1967	Dave Benedict
1904	Floyd Rader	1982	Ken Bunton	1989	Jock White	1969	Dave Allen
1905	F.T. Wilson					1971	Mitch Adams
1906-10	No record	1984	Ken Bunton	Hustl	e Award	1975	Les Wyatt
1911	Ben Rader	1985	Roger Boesel	1961	Craig Heimbigner	1976	Dave Oliver
1912	Chester Robinson	1986	Joe Harris	1962	Doug McLean	1977	Les Wyatt
1913	Will Tierney		Joe Callero	1963	Ron Olney	1977	Dave Oliver
1914	Claude Watkins	1987	Joe Harris	1964	Bob Werner	1978	Carl Whitfield
1915	No captain	1988	Israel Dorsey	1965	Bill Kelly	1979	Joe Holmes
1916	Harry Ganders	1989	Dave Biwer	1966	Dan Bass	1980	Dennis Johnson
1917	James Campbell No team			1967	Dave Benedict	1985	Darrell Tanner
1918-21	Jack Robinson	Inspi	rational	1968	Dave Allen	1986	Ron vanderSchaaf
1922	Bill Charleston	1930	Bob Bailey	1969	Dave Allen		
1923 · 1924	Don Matheny	1931	Doug Hancy	1970	Dave Allen	AII-I	District
1924	John Heinrick	1932-34	No record	1971	Robert Williams	1965	Mel Cox
1926-27	No record	1935	Jim Sesby	1972	Gary Randall	1965	Jim Clifton
1928-27	Kermit Rodgers	1936	No record	1973	Bill Eldred	1967	Mel Cox
1928	No record	1937	Mel Bunstine	1974	Steve Page	1967	Dave Benedict
1930	Bob Bailey	1938	John Vanderbrink	1975	Steve Page	1968	Dave Benedict
1930	Bob Bailey	1939	Don Sanders	1976	Greg McDaniel	1970	Paul Adams
1932-34	No record	1940	Don Sorenson	1977	Tom Powers	1970	Dave Allen
1932-34	Ralph Sill	1941	Bob Miller	1978	Carl Whitfield	1971	Rich Hanson
1936	John Holl	1942	Emic Lowis	1979	Dennis Johnson	1971	Mitch Adams
1936	Arnic Faust	1943	Russ Wiseman	1980	Tony Giles	1982	Rich Hanson
1937	Don Sanders	1944-45	No team	1981	Mike Barney	1973	Rich Hanson
1938	Don Sanders	1946	Bob Miller	1982	John Holtmann	1975	Steve Page
1939	Don Sanders	1947	Hank Sliva	1983	John Holtmann	1975	Les Wyatt
1940		1948	Dean Nicholson	1984	Roger Boesel	1976	Greg McDaniel
	Mickey Rogers Jack Hubbard	1949	Fred Peterson	1985	Andy Affholter	1976	Dave Oliver
1942 1943	Jack Hubbard	1950	Harvey Wood	1986	Joe Callero	1977	Les Wyatt
1943	No team	1951	Harvey Wood	1987	Tim Durden	1977	Dave Oliver
	Mickey Rogers	1952	Al Wedekind	1988	Bryan Gerig	1978	Al Roberts
1946 1947	Hank Sliva	1953	Ken Teller	1989	Bryan Gerig	1978	Carl Whitfield
1947	Jim Adamson	1954	Bob Logue	1909	Diyan Cong	1979	Dennis Johnson
1948	Dean Nicholson	1955	Jack Brantner		Y7 1 11	1979	Joe Holmes
1949	Dean Nicholson	1956	Jack Brantner	Most	Valuable	1979	Ray Orange
1950	Bill Lee	1957	Glenn Wood	1983	Doug Harris	1980	Ray Orange
1952	Bill Lee	1958	Joe Kominski	1984	Ken Bunton	1980	Dennis Johnson
1952	Darrell Meyer		Bud Snaza	1985	Darrell Tanner	1980	Sam Miller
1954	Gene Keller	1959	Wally Loc	1986	Ron vanderSchaaf	1981	Steve Pudists
1955	Don Myers	1960	Rick Fortner	1987	Ron vanderSchaaf	1981	John Harper
1933	Don Heacox	1961	Jeff Kellman	1988	Carl Aaron	1982	John Harper
1956	Don Myers	1962	Phil Fitterer	1989	Carl Aaron	1982	Steve Pudists
1957	Bill Coordes	1963	Jim Clifton		•	1982	David Williams
1958	Bill Coordes	1964	Jim Clifton	AII-A	merican	1983	Bob Kennedy
1959	Bill Bieloh	1965	Ed Smith			1983	Danny Pike
1960	Phil Fitterer	1966	Mel Cox	Etant T	P	1983	Ken Bunton
1961	Phil Fitterer	1967	Mel Cox	First 7		1983	Doug Harris
1962	Doug McLean	1968	Jim Belmondo	1967	Mel Cox	1984	Ken Bunton
1963	Harold Riggam	1969	Bruce Sanderson	1970	Paul Adams	1984	Danny Pike
1964	Bob Moawad	1970	Dave Allen	1973	Rich Hanson	1985	Danrell Tarmer
1965	Jim Clifton	1971	George Bender	_		1986	Joe Harris
1966	Ed Smith	1972	Eric Schooler	Second		1986	Ron vanderSchaaf
1967	Dan Bass	1973	Bill Henninger	1968	Dave Benedict	1987	Ron vanderSchaaf
1968	Dave Benedict	1974	Bill Eldred	1969	Theartis Wallace	1987	Joe Harris
1969	Theartis Wallace	1975	Dave McDow	1972	Rich Hanson	1987	Rodnie Taylor
1970	Paul Adams	1976	Byron Angel	1980	Ray Orange	1988	Carl Aaron
1970	Joe LaDuca	1977	Dave Olzendam	1983	Doug Harris	1989	Carl Aaron
1971	Mitch Adams	1978	Al Roberts	1987	Ron vanderSchaaf	1989	Dave Biwer
1972	Rich Hanson		Randy Sher9ff	1989	Carl Aaron	.,,,	Date Dimer
1972	Rich Hanson	1979	Steve Thorson			A 11 7	Touth-wort
1974	Bill Eldred	1980	Dennis Johnson	Third 7	Геат		Northwest
1975	Ned Delmore	1981	Mel Ninnis	1970	Dave Allen	1971	Rich Hanson
1973	Dave McDow	1982	Mel Ninnis	1971	Rich Hanson	1973	Rich Hanson
1076		1983	Doug Harris			1977	Dave Oliver
1976	Greg McDaniel	1984	Danny Pike	Honors	able Mention	1979	Joe Holmes
1977	Les Wyatt		Reese Radliff	1965	Mel Cox	1980	Ray Orange
1978	Tom Powers	1985	Keith Bragg	1965	Jim Clifton	1980	Dennis Johnson
1979	Steve Page Ray Orange	1986	Ron vanderSchaaf Ron vanderSchaaf	1966	Mel Cox	1982	David Williams
1980		1987				1983	Doug Harris

1984 1985 1986 1987 1987 1988 1989	Ken Bunton Darrell Tarmer Ron vanderSchaaf Ron vanderSchaaf Rochnie Taylor Carl Aaron Carl Aaron	1946 1947 1947 1948	Clipper Carmody Fred Peterson Dean Nicholson Dean Nicholson Evergreen	1958 1964 1965 1965 1966 1967	Bill Coordes Bob Werner Mel Cox Jim Clifton Mel Cox Mel Cox Dave Benedict	1971 1972 1973 1973 1974 1975	Rich Hanson Rich Hanson Rich Hanson Ron Weber Tim Sandberg Les Wyatt
All-	Winco	1949 1950	Dean Nicholson Dean Nicholson	1968 1968	Dave Benedict Dave Allen	1976 1977	Steve Page Dave Oliver Dave Oliver
1940	Don Sanders	1950	Fred Peterson	1969	Theartis Wallace	1978	Carl Whitfield
1941	Don Sorenson	1952	Ken Teller	1969	Mitch Adams		WIBA
1942	Russ Wiseman	1952	Bill Lee	1970	Mitch Adams	AII-	WIDA
1942	Clipper Carmody	1954	Don Heacox	1970	Paul Adams	1980	Ray Orange
1943	Russ Wiseman	1957	Bill Coorder	1970	Dave Allen	1980	Dennis Johnson

CWU Athletic Adminstration

GARY FREDERICK Athletic Director (10th year)

Since taking over as athletic director in Sept., 1980, Dr. Gary Frederick has developed Central Washington University's sports program into one of the top small-college programs in the country.

CWU won the 1986-87 Men's National All-Sports championship and

finished fourth in 1987-88 and fifth last year.
The 1986-87 championship was the first national all-sports title for the Wildcats. Its previous best finish was a pair of seconds in 1970-71 and 1984-85.

During Frederick's tenure as athletic director, Central has finished in the Top 10 seven times in the all-sports competition.

Frederick, 52, has a long affiliation with Central. After graduating from Raymond High School in 1955 where he was all-conference in football, basketball and baseball, he enrolled here.

Frederick lettered in football three years (1956-58) and earned second team all-conference honors in 1957 and first team honors in 1958 at offensive center.

He graduated in 1959 with a bachelor of arts degree in education and later earned a masters in physical education from Central and a doctorate in secondary education from the University of Idaho in 1974.

Frederick coached basketball and baseball at Thorp High School (1959-60); football, basketball and track at Waitsburg High School (1960-63) and football and baseball at Central Kitsap (1963-67) before returning to Ellensburg in 1967.

From 1967 until 1983, he served as an assistant football coach and was head baseball coach from 1968 until 1978 when he resigned to take over the chairmanship of the physical education department.


He gave up the that job when he was named to succeed Adrian "Bink" Beamer as athletic director in the fall of 1980.

Frederick is CWU's winningest baseball coach. In 11 seasons his teams won 234 games and lost 147 and qualified for the NAIA College World Series in 1968 and 1970.

For the past seven seasons, Frederick has also served as CWU's women's basketball coach. He led CWU to a 31-5 overall record and its first-ever District 1 title in 1987-88 and was named the district's Coach-of-the-Year for the second time. In seven seasons, his teams have won 122 games and lost 87.

Misc: Born 7-16-37 at Hoquiam. Wife's name is Bobbi. Has three adult sons, Brooke, Rick and Rob. Bobbi has two children, Anna, 19, and David, 17. District 1 baseball Coach-of-the-Year three times (1969, 1970 and 1971).

Did You Know: Central Washington University has made more appearances in the NAIA national tournament and has won more games than any other school. The Wildcats have participated in 22 tournaments and won 38 games. Dean Nicholson has coached 36 of the victories (he played in the other two) and is tied with Joe Hutton of Hamline, Minn., as the winningest coach in the history of the tournament.



Central Washington University

For nearly a century Central Washington University has provided quality education for the citizens of the state of Washington. It is one of six state-supported institutions offering baccalaureate and graduate degrees.

Originally known as Washington State Normal School, the institution became Central Washington College of Education in 1937, Central Washington State College in 1961 and Central Washington University in 1977.

Now CWU is considered one of the top smaller comprehensive universities in the country, Central earnd that distinction in Nov., 1983, when U.S. News & World Report published results of an extensive national survey of college presidents.

CWU tied for seventh place in the smaller comprehensive university category for schools west of the Mississippi River and placed in the Top 15 in the naiton.

Central is a residential university which offers one of the best living programs found anywhere. The accomodations, food and excellent staff provide for a rewarding experience.

Students have outstanding facilities for their learning experiences. More than half of the major campus buildings have been constructed

since 1966. The excellent facilities do not stop with new buildings. Central has increased its total number of library holdings to 454,651. And campus technical facilities range from television studios to science laboratories.

The university's 350 acres include 100 classrooms in 21 academic halls and 28 student housing complexes. And Central's faculty has earned a reputation for academic quality and integrity. CWU's faculty, including the coaches, are teachers above all else, and they take the time to meet the needs of their students.

Central, which was founded in 1891 with four teachers and 86 students, enjoys a setting convenient to the mountains in one direction and the desert in the other. Only minutes away through the surrounding farm and ranch lands of the Kittitas Valley are some of the best skiing and hunting in the state, as well as national parks, alpine lakes and meadows, wildemess areas and a rushing river for fishing and floating.

Ellensburg is a farming and ranching community which likes having a state university in its center.

1989-90 Central Washington University Basketball Roster

No.	Name	Pos.	Ht.	Wt.	Cl.	Exp.	Hometown (High School)
11	Jay Shinnick	G	6-3	170	Fr.	HS	Marysville (Pilchuck HS)
14	Brian Link	G	6-1	170	So.	JC	Kent (Decatur HS)
21	Jason Pepper	G	6-4	190	Fr.	HS	Selah
22	Jim Toole	G	6-2	175	Sr.	1V	Bellevue (Sammamish - Skagit Valley CC)
23	Richard Ramey	G	6-5	200	Jr.	JC	Greenwood, SC (Dixie, Utah JC)
24	David Jones	F	6-5	200	Sr.	SQ	Suitland, MD (Yakima Valley(
30	Scott Kenney	G	6-4	183	Jr.	1V	Elyria, Ohio (Midview HS - Walker, GA JC)
31	Jason Pedersen	F	6-5	185	Fr.	HS	Kent (Kentridge HS)
32	Jason Eckert	F	6-6	195	Jr.	JC	Bainbridge Island (Lower Columbia CC)
33	Ron Charrier	F	6-5	210	Sr.	TR	Poulsbo (Olympic HS - Centralia CC & PLU)
42	Otto Pijpker	C	6-9	235	Fr.	-	Langelo, Holland (Warden HS)
43	Greg Sparling	F	6-7	225	Jr.	JC	Kirkland (Juanita - Highline CC)
44	Terry Britt	F	6-6	225	Fr.	HS	Seattle (Franklin HS)
	Norm Calhoun	G	6-0	165	Jr.	JC	Denver, CO (Montbello - Shoreline CC)

Head Coach: Dean Nicholson. Assistants - Jack Miller, Gil Coleman, Carl Howell.

1989-90 Wildcat Hoop Schedule

NOVEMBER	Opponent	Site	Time
3-4	Victoria Invitational	Victoria	6:30/8:15
9	FCA Blue Angels	Ellensburg	7:30
11	Alumni	Ellensburg	7:30
17	Whitman	Ellensburg	7:30
21	Brewster Packing	Ellensburg	7:30
29	Eastern Washington	Cheney	7:30
DECEMBER	Opponent	Site	Time
2	St. Martin's	Ellensburg	7:30
9	Simon Fraser	Burnaby	7:30
13	Lewis-Clark State	Lewiston	7:30
15-16	C. of Idaho Invitational	Caldwell	6/8
29-30	Puget Sound Invitational	Tacoma	6/8
JANUARY	Opponent	Site	Time
5	Whitworth	Ellensburg	7:30
6	St. Martin's	Lacey	7:30
11	Sheldon Jackson	Ellensburg	7:30
13	Western Washington	Ellensburg	7:30
16	Whitworth	Spokane	8:00
18	Puget Sound	Tacoma	7:30
20	Alaska Southeast	Ellensburg	7:30
24	Simon Fraser	Ellensburg	7:30
26	Lewis-Clark State	Ellensburg	7:30
31	Seattle	Ellensburg	7:30
FEBRUARY	Opponent	Site	Time
3	Puget Sound	Tacoma	7:30
6	Seattle Pacific	Seattle	7:30
10	Western Washington	Bellingham	7:00
13	Whitman	Walla Walla	7:30
16	Alaska Pacific	Ellensburg	7:30
17	Seattle	Seattle	7:30
22	Sheldon Jackson	Sitka	8:30
23	Alaska Southeast	Juneau	9:00
24	Alaska Pacific	Anchorage	8:30

DISTRICT PLAYOFFS: Feb. 27, Mar. 1, 3, 5. 7. NAIA NATIONALS: Mar. 13-19 at Kemper Arena, Kansas City.

All times listed are Pacific Standard Time.

Listen to all CWU football and basketball games on KXLE (1240 AM)